
Town of Lincoln New Hampshire 2019 Town Report



"A BIG PART OF THE LINCOLN COMMUNITY ARE THOSE WHO CONTINUE TO DEDICATE AND SACRIFICE TO PROTECT AND KEEP US SAFE, WHETHER ITS SAVING A FAMILY FROM A HOUSE FIRE, ATTENDING TO AN ACCIDENT, OR RUSHING AN INJURED CIVILIAN TO CRITICAL CARE, OUR EMERGENCY FIRST RESPONDERS ARE AN IMPORTANT AND VALUABLE PART OF OUR COMMUNITY WHO OFTEN PUTS THEIR LIVES ON THE LINES TO SAVE OTHERS. NO WORDS SEEM ADEQUATE TO EXPRESS OUR ADMIRATION AND GRATITUDE FOR THE BRAVE MEN AND WOMEN OF THE LINCOLN COMMUNITY WHO RUN TOWARDS DANGER TO SELFLESSLY SAVE OTHERS... THANK YOU!"

IN MEMORY of Edmond D. Gionet



State Representative, Edmond D. Gionet, a lifetime native of Lincoln, NH passed away on July 29, 2019. Born in Lincoln on April 18th, 1931, and a Lincoln High School graduate, class of 1949, Edmond served in the US Military until 1954 when he returned home to Lincoln from Saulsburg, Austria.

Mr. Gionet served the Town of Lincoln for 15-years as Board of Selectman (1970-1974, 1981-1987, and then from 1999-2002) and then as District 5 State Representative for 14-years from 2002-2016. Over the course of Edmond's career, he served as the Head of the Canadian Trade Council, Member of the Chamber of Commerce, Rotary Club, Eagles and Elks Club, American Legion, and New Hampshire Fish & Game. Edmond was a passionate airplane pilot who rescued many a lost hiker in the North Country.

Selectman Gionet spearheaded the idea of starting an ambulance service in May of 1969, which is known today as the Linwood Ambulance Service. Edmond dedicated much of his time to his community, and he always served with the best interests of the citizens in mind.

State of New Hampshire By His Excellency Christopher T. Sununu, Governor

CITATION

Be it hereby known that I,
Christopher Sununu,
Governor of the State of New Hampshire, join with my fellow
citizens in recognizing

Edmond Gionet

For of his years of service to the Town of Lincoln. A lifelong resident of Lincoln, Edmond served several terms on the Board of Selectmen and served for 14 years as a State Representative for District 5. Edmond dedicated much time to his community and always served with the best interests of the citizens in mind. On behalf of the citizens of New Hampshire, I commend Edmond for his service and extend my deepest sympathies to the Gionet Family.



Christopher T. Sununu, Governor August 22, 2019



Town of Lincoln

Lincoln Town Hall 148 Main Street - PO Box 25 Lincoln, New Hampshire 03251-0025



Phone: 603-745-2757 ● Fax: 603-745-6743 ● E-mail: Townhall@lincolnnh.org ● Office Hours: Mon-Fri 8am-

4:30pm

PUBLIC NOTICE

PLEASE NOTE THE NEW TIME FOR TOWN **MEETING!**

MARCH 10th, 2020 TOWN MEETING WILL BEGIN AT 6:30 PM AT LINWOOD HIGH SCHOOL.

VOTING WILL BEGIN AT 10:00 am AND GO TO 6:00 pm IN THE MULTI-PURPOSE ROOM.

THE TOWN BUSINESS MEETING WILL BEGIN AT 6:30 PM IN THE HIGH SCHOOL GYM.

Table of Contents

Town Officers	8
Selectmen's Report	11
Town Manager	
Public Works Department	
Planning and Zoning Department	15
Police Department	
Emergency Management Department	2 3
Fire Department	
Linwood Ambulance Service	28
Health Officer's Report	35
Forest Fire Warden and State Ranger	36
Welfare Officer's Report	
Library Report	
Cemetary Trustees	39
Lincoln-Woodstock Recreation Department	40
Pemigewasset River Local Advisory Committee	42
Solid Waste Facility	44
Town Clerk's Report	
Tax Collector MS-61	46
Statement of Appropriations	49
Summary of Valuation	
Treasurer's Report	52
Trustees of the Trust Fund	54
Statement of Budgeted and Actual Revenues	56
Detailed Statement of Payments	57
Minutes of Town Meeting	63
Warrant and Budget 2019	
Inventory of Property	95
Payroll by Department	96
Long Term Debt Schedule	98
North Country Council	103
Lincoln-Woodstock Chamber of Commerce	105
CADY Report	106
UNH Cooperative Extension	107
North Country Home Health & Hospice Agency	108
Grafton County Senior Citizens Council	109
Mid-State Health Center	110
Financial Statements and Independent Auditor's Report	111
Community Profiles	166
Vital Statistics	169

STATE OF NEW HAMPSHIRE

Executive Council

MICHAEL J. CRYANS
Executive Councilor
District One



State House Room 207 107 North Main Street Concord, NH 03301 <u>WWW.NH.GOV/COUNCIL</u> (603) 271-3632

2019 Year End Report from Councilor Michael Cryans

On January 3, 2019, I passed my one-year anniversary serving on the Executive Council for District One.

This District is made up of over 100 towns and four cities (Berlin, Claremont, Laconia and Lebanon). It covers up to ½ of the land area from Tilton to Pittsburg.

The Council, which has 5 members, each represent approximately 275,000 constituents. The Council meets approximately every 2 weeks and most of the meetings are held in Concord, except for the 6 meetings during the summer. These summer meetings are held in the five Council Districts along with one hosted by the Governor. I chose Littleton and will be looking for a community to host the meeting next summer.

The Executive Council votes on all contracts with the state over \$10,000 as well as appointments to Boards and Commissions. Fifty-four persons from District One were confirmed to various positions on State Boards and Commissions this year. The Council also votes on Commissioners and Deputy Commissioners of State Agencies as well as confirms the appointment of judges to serve in New Hampshire District, Supreme and Superior Courts.

I have traveled to all the towns and cities as well as the seven counties in this District. The function that I enjoy the most is constituent service. I like to assist, if I can, with the issues that arise from individual concerns to general issues in towns and cities in the District. You can always reach out to me with issues of concern.

This year I hosted the Department of Transportation GACIT Meetings in Lebanon, Claremont, Berlin and North Conway. GACIT stands for The Governor's Advisory Commission on Intermodal Transportation. This Commission is required to propose a plan for improvements to our state transportation system every two years, ultimately creating what is known as the Ten Year Highway Plan.

If you wish to serve on any Boards or Commissions, please submit your resume to me and Jonathan Melanson of the Governor's office. The Boards and Commissions, along with the qualifications needed, can be reviewed at http://sos.nh.gov/GC2.aspx.

Please feel free to contact me if you feel I can be helpful. My contact information is <u>Michael.Cryans@NH.gov</u> or 603-443-1901 or PO Box 999, Hanover, NH 03755.

Remember, I am here to serve you.

Sincerely, Michael Cryans Executive Councilor, District One

Entire Counties of Coos and Grafton, the incorporated place of Hale's Location, the towns of Albany, Alton, Andover, Bartlett, Brookfield, Center Harbor, Chatham, Conway, Cornish, Croydon, Danbury, Eaton, Effingham, Freedom, Gilford, Grantham, Hart's Location, Hill, Jackson, Madison, Meredith, Middleton, Milton, Moultonborough, New Durham, New Hampton, New London, Newport, Ossipee, Plainfield, Sanbornton, Sandwich, Springfield, Sunapee, Tamworth, Tilton, Tuftonboro, Wakefield, Wilmot and Wolfeboro, and the cities of Claremont and Laconia



STATE OF NEW HAMPSHIRE

HOUSE OF REPRESENTATIVES

CONCORD

Jerry M. Stringham, Grafton County's 5th District State Representative

I am honored to represent Lincoln in the NH House of Representatives in Concord. My legislative district, the Grafton County 5th district also covers Woodstock and Waterville Valley. My role is to represent our interests by being part of the legislative processes in the granite state. State representatives serve on a committee of the house. I was appointed to the Ways and Means Committee, which handles all bills related to taxation. We are a hardworking, bipartisan committee.

New Hampshire relies heavily on property taxes to fund education – more than any other state in the US. Because of this, some cities and towns have very high tax rates and do not have adequate funding to meet education standards. Some cities have sued the state for failing to adequately fund education, a responsibility that constitutionally falls on the state. We were able add \$130 million of education funding at the state level in this year's two-year budget. A top priority for me is to see the state meets it educational responsibility without increasing the Statewide Education Property Tax (SWEPT) which would be harmful to Lincoln residents and property holders. Of importance in this year's budget was increasing funding for tourism promotion. A portion of the state's room and meals tax is required by law to be spent on tourism. In practice, the state has fallen far short of this commitment. In the final delayed budget, we were able to more than double the budget for this program.

State Representatives also propose, sponsor, amend, and vote on legislation. I was the author and prime sponsor of a bill on disability policy to help disabled in the transition between high school and adulthood. That bill passed Health and Human services unanimously and was approved by the state. A second bill I sponsored expanded foster care services, substantially paid for through a federal program, for those between 18 and 23 in very specific circumstances. As your representative, I have participated in over 350 roll call votes and with a near perfect (99.7%) participation rate. On the house floor, my speeches have been quoted in the New Hampshire Business Review, the Manchester Union Letter, and the Concord Monitor. I publish a recurring newsletter in the Trendy Times which is called "A Rep's Repartee" which focuses on current issues.

I have particularly enjoyed hosting our fourth graders when they visit the Capital, and speaking with residents about our important issues. Discussions with Lin-Wood students helped inspire me to co-sponsor state reading day to coincide with Dr. Seuss' birthday.

If there are issues you would like to let me know about or have questions, you can reach out to me at <u>Jerry@jerrymstringham.com</u> or by phone or text at 239-2310.

TDD Access: Relay NH 1-800-735-2964

TOWN OFFICERS FOR THE YEAR ENDING DECEMBER 31, 2019

(includes elected & appointed officials & department heads)

Board of Selectmen

Jayne Ludwig (Term expires 2021) O.J. Robinson (Term expires 2020)

Tamra Ham (Term expires 2022)

Town Manager

Alfred "Butch" Burbank

Moderator

Robert Wetherell (Term expires 2020)

Treasurer

Julie Rolando

Town Clerk & Tax Collector

Lisa Philbrick (Town Clerk Term Expires 2020)

Public Works Superintendent

Nathan Hadaway

Police Chief / Emergency Management Director

Chad Morris

Fire Chief/Code Compliance Officer

Ronald Beard

Library Director

Carol Riley

Recreation Director

Tara Tower

Town Planner

Carole Bont

Solid Waste Facility Manager

Nathan Hadaway

TOWN OFFICERS FOR THE YEAR ENDING DECEMBER 31, 2019

Administrator Assistant/ Health & Welfare Officer

Jane Leslie

Supervisors of the Checklist

Carol Riley (Term expires 2022) Laurel Kuplin (Term expires 2023) Janet Peltier (Term expires 2024)

Budget Committee

Jayne Ludwig, Selectmen's Representative

Term Expires 2020

Paul Beaudin Susan Chenard Beverly Hall (Resigned) Kelsee Beaudin (Resigned)

Term Expires 2021

Jack Daly
Cynthia S. Lloyd
Michael Simons, Chairman
James Spanos

Term Expires 2022

Tracy Brumlik
Dennis Ducharme
Herbert Gardner-Vice Chairman
Ray D'Amante

Library Trustees

Joseph J. Bujeaud (Term expires 2020) Gail W. Tremblay (Term expires 2021) Russ Bradshaw (Term expires 2021) Nancy R Sweeney (Term expires 2022) Ivan Strickon (Term expires 2022)

Cemetery Trustees

William Conn (Term expires 2020) Katrina A. Mack (Term expires 2021) Peter Govoni (Term expires 2022)

Trustee of Trust Funds

Beverly Hall (Term expires 2020) Lutz N. Wallem (Resigned March, 2019) (Term expires 2021) Jeanne Beaudin (Appointed April, 2019- thru March, 2020) Herbert Gardner (Term expires 2022)

District 5 Grafton County State Representative

Jerry Stringham

Planning Board

Term Expires 2020

Paul Beaudin - *Alternate*

Term Expires 2021

Joe Chenard Mark Ehrman **Term Expires 2022**

Steve Noseworthy
James Spanos
Deanne Chrystal - Alternate

Zoning Board of Adjustments

Term Expires 2020

Delia Sullivan Ray D'Amante Myles Moran - *Alternate* **Term Expires 2021**

Jack Daly John Ham Margie Gozdiff - *Alternate* **Term Expires 2022**

Paul Beaudin Susan Chenard – *Alternate*

Without community service, we would not have a strong quality of life. It's important to the person who serves as well as the recipient. It's the way in which we ourselves grow and develop. —Dr. Dorothy Height

Lincoln Board of Selectmen 2019 Annual Report

The major accomplishment of 2019 was the substantial completion of the levee. You may remember back in August 2011 when the flooding from Tropical Storm Irene damaged the Loon Mountain Bridge and the levee. While the construction of a new bridge was funded mostly by the federal and state governments, the cost of the levee was solely the responsibility of the Town.

After several attempts, funding for \$1.4M was approved at the 2016 Town Meeting. The design, permitting, and approval process was long and arduous, with both the Army Corps of Engineers (ACE) and NH Department of Environmental Services (NHDES) approval required.

As part of this process, NHDES determined that the levee met the state criteria to be considered a "dam", and further determined that the Town was the "Owner" of the dam. While we proceeded with the project, the Town challenged the determination that we were the "Owner." Our position was that we were obligated to maintain the ACE-controlled section of the levee per our 1960 signed agreement with ACE. We went to court for a legal determination and prevailed with the 2019 court decision agreeing that the Town was not the legal "Owner."

We had all necessary approvals in place and hired AJ Coleman Company to rebuild the levee starting April 2017. Unfortunately, the project had numerous setbacks.

While the main part of the project was completed relatively quickly, there was a section where the river had scoured below the granite blocks to a point where the original levee design was no longer valid. This required a re-design that had to be approved by both ACE and NHDES, which delayed the completion of the project.

During this delay, we had another significant flood event that damaged the incomplete levee. Much of the previously completed work had to be redone. The new design involved building a concrete "gravity wall" through the deepest section of the riverbed. The building of this wall was a slow process and required complicated drilling and fastening into bedrock that added over \$250K to the project cost.

The levee repair achieved "substantial completion" in late 2019 with an inspection involving both ACE and NHDES. The bad news is, that the cost of the repairs exceeded budget and was over \$500K above the appropriated amount. Much of this was related to the second flood event and the re-designed section. Some was due to the Town's decision to grout between the first three rows of granite blocks with concrete rather than use loose stone. After seeing the damage caused by the second flood event, we were convinced that adding concrete grout would save us money over time, and felt it would be foolish not to protect this huge investment.

We are hoping to recoup the portion of this expense overage that was related to the flood damage that occurred during the construction project. The contractor was required to have insurance that would have covered this event, but he did not. As of the end of 2019, we are still pursuing reimbursement.

The second major accomplishment was reaching a final resolution to the lawsuit related to the Saber Mountain Landing ("The Landing at Loon") bankruptcy. The Landing filed for bankruptcy in 2016, with the bankruptcy Trustee asserting numerous claims against the Town, mostly related to the December 2015 decision that the Landing was not in compliance with the approvals they had received, and a subsequent decision denying an extension to comply. These Planning Board decisions were primarily based on concerns over fire safety with the failure to build two cisterns and two hammerhead turnarounds that would allow fire apparatus access.

The legal settlement was very challenging due to the many parties involved. In addition to the debtor and the bankruptcy trustee, the Landing Homeowners Association and residents of Beechwood II intervened in the case.

Overall, we were happy with the global settlement agreed to by all parties. The Town achieved its goal with a new developer acquiring this land and agreeing to install the necessary infrastructure and getting this property back on the tax roll at full value. As part of the settlement, we agreed to pay \$100K in order to extinguish all claims against us. Of this amount, \$50K was retained by the bankruptcy trustee, and \$50K was allocated toward the repair of Lower Black Mountain Road.

We are hoping that next year we will be able to include the reconstruction of West Street in our list of accomplishments. The original contractor did not meet our expectations. This year, we completed the portion of the project that required digging up Main Street which had to be done prior to the State's paving project. We revised the engineering for the remaining part of the project, and will be putting this out to bid in early 2020.

A final significant accomplishment was reaching an agreement to purchase the Legare land on Mansion Hill. This 16-acre parcel contains 5 drilled wells with pumps. We had the 5 wells tested for quality and quantity. We believe the acquisition of this land is a great investment for our future, setting the Town up to meet our water supply needs for decades to come. The fact that this land abuts the Community Center land adds additional value to the Town, and will make accessing the water less costly. We hope the voters will support this investment in our future!



Margaret Thompson, Town of Lincoln's Eldest Resident (front row) (Selectman, OJ Robinson (L-R), Selectman, Jayne Ludwig, Selectman, Tamra Ham, Town Manager Burbank)

TOWN OFFICERS FOR THE YEAR ENDING DECEMBER 31, 2019

Administrator Assistant/ Health & Welfare Officer

Jane Leslie

Supervisors of the Checklist

Carol Riley (Term expires 2022) Laurel Kuplin (Term expires 2023) Janet Peltier (Term expires 2024)

Budget Committee

Jayne Ludwig, Selectmen's Representative

Term Expires 2020

Paul Beaudin Susan Chenard Beverly Hall (Resigned) Kelsee Beaudin (Resigned)

Term Expires 2021

Jack Daly Cynthia S. Lloyd Michael Simons, Chairman James Spanos

Term Expires 2022

Tracy Brumlik
Dennis Ducharme
Herbert Gardner-Vice Chairman
Ray D'Amante

Library Trustees

Joseph J. Bujeaud (Term expires 2020) Gail W. Tremblay (Term expires 2021) Russ Bradshaw (Term expires 2021) Nancy R Sweeney (Term expires 2022) Ivan Strickon (Term expires 2022)

Cemetery Trustees

William Conn (Term expires 2020) Katrina A. Mack (Term expires 2021) Peter Govoni (Term expires 2022)

Trustee of Trust Funds

Beverly Hall (Term expires 2020) Lutz N. Wallem (Resigned March, 2019) (Term expires 2021) Jeanne Beaudin (Appointed April, 2019- thru March, 2020) Herbert Gardner (Term expires 2022)

<u>District 5 Grafton County State Representative</u>

Jerry Stringham

2019 Town of Lincoln Department of Public Works Annual Report

The winter of 2019 proved to be another challenging one for us. The Department of Public Works battled consistent snow events well into the beginning of April.

When spring finally came, we were able to do our street sweeping and winter sand clean up. We also were able to clean all of our catch basins and take GPS points for all of them. We were able to purchase a new GPS unit through a State of New Hampshire grant for Wastewater and Stormwater Asset Management. During the cleaning process, we conducted inspections of the basins and found that some required immediate repairs. We completed these repairs and repaved around the basins. Public Works was also able to spread liquid lime and fertilizer on the ball fields as well as the cemetery, and completed multiple cemetery internments.

In the summer we began construction of 450 feet of new sidewalk along Loon Mountain Road. We also did a media exchange in one of the water filters at the Water Treatment Plant. We purchased the new media, drained and cleaned the filter, and installed the new media ourselves. The construction of the sidewalk was completed in July. The granite curb and asphalt were contracted out, and all other construction was done by our Public Works Department.

In preparation for the State DOT Route 112 paving project, we needed to complete the utility work at the end of West Street. This was a two-phase project that included water and sewer tie in. The first phase was done during the day, and the second phase was all night work. All of this work was completed by Caulder Construction. Prior to the paving, we also had to adjust some of our sewer manholes. After Route 112 was repaved, we worked as fast as we could to repaint everything on the road prior to Labor Day. We were able to get this all done except for the painting of our green cross walks. The Department of Public Works also did all of the site work for the installation of the new scale at the Solid Waste Facility.

At the Wastewater Treatment Plant, we removed and repaired 4 aerators. We also purchased 2 new aerators and worked with Utility Partners to replace the grinder at the Route 3 pump station. At the Louann Lane pump station, a grinder pump was removed and replaced. The sewer mains on Main Street from the treatment plant to the Depot were cleaned, as well as all of Route 3 from Connector Road to the Flume.

In the fall we purchased 2 sets of solar powered RRFB's. We assembled these in our shop. With the help of Lincoln Trucking, we excavated and poured the concrete bases for them. Once the concrete cured, we installed one set at the Gypsy Cafe, and another set at the Depot. So far, they seem to be working well. We also rebuilt the lower portion of the wheelchair ramp at the Community Center. We were able to get Edgewood and Coolidge Streets reconstructed and paved, and a portion of Riverside Cemetery Road was reconstructed as well. Bern Dibner and Conant Roads were repaved with a shim and overlay.

2019 was a busy and productive year for us. We thank you for all of your continued support!

Respectfully Submitted,

Nathan Hadaway

Nate Hadaway Town of Lincoln Director of Public Works



DPW site work for scale at Transfer Station

Planning and Zoning Department Annual Report for 2019

Planning Board

The year 2019 was busy for the Town of Lincoln Planning and Zoning Department, Planning Board, and Zoning Board of Adjustment. Overall, the Planning Department dealt with or issued permits for the following:

2018	2019	Actions
13	8	Complaints (not including sign complaints)
6	13	Conceptual Presentations
1	1	Demolition Permits
7	7	Inquiries requiring significant research
19	15	Land Use Compliance Certificates & Outstanding LUCCs (2014-2019)
80	52	Land Use Permit Applications Granted/Withdrawn/Denied/Referred to ZBA
5	16	Sign Permits
9	10	Site Plan Review Applications Submitted/Follow-up/Enforcement/Extensions
5	8	Special Event Permits
1	2	Subdivisions – Granted & Inquiries
1	1	Transient Vendor Permits
1	1	Voluntary lot Mergers or Requests for Reversal of Involuntary Lot Mergers
2	3	Written Zoning Opinions
0	1	Sign Complaints resulting in letters of violation (versus compliance)
1	1	Alteration of Terrain Permits
0	0	Flood Plain Mapping Issues Addressed
1	1	Requests for Waivers of Stormwater Management Plan Requirements
1	0	NH DES Emergency Authorization Verification
0	3	Driveway Permits, Separate from Land Use Permit to build a building
1	3	NH Department of Environmental Services Matters (NH DES)
1	0	Retaining Walls separately addressed

2019 - Amendments to the Land Use Plan Ordinance Adopted in 2019

The March 12, 2019 Annual Town Meeting voted to adopt the following amendments to the Stormwater Management Ordinance:

Article 02: Planning - Boarding or Rooming House

1. Amended Article IV, Definitions, by adding a definition for "Boarding or Rooming House" as follows:

Boarding or Rooming House: A building or premises, other than a hotel, inn, motel, or Bed and Breakfast, where rooms are let which are used primarily for sleeping and toiletry; for not less than three (3) persons and not more than twelve (12) persons (not including the property owner and their immediate family) provided that the house is also occupied as an owner-occupied private residence; not open to transient guests; in contradistinction to hotels and restaurants, which are open to transients. A Boarding

- or Rooming House is a business use and requires Site Plan Review approval with a conditional use permit.
- 2. Added "<u>Boarding or Rooming House</u>" as a separate business category under Article VI District and District Regulations, Section B. District Regulations, Paragraph 2. Land Use Schedule, "Business Uses" Land Use Schedule.
- 3. Amended Article V, Section J. Limit on Boarding Houses to substitute the following paragraph:
 - a. Boarding or Rooming Houses shall be permitted in the Village Center (VC) District, the Rural Residential (RR) District and the General Use (GU) District.

Article 03: Planning - Required Parking Spaces for Employee Parking

- 4. Amended "Article V General Regulations, Section A. Parking and Off-Street Loading", by adding a Paragraph L. which states:
 - L. "In addition to the above requirements, for every ten (10) spaces, an additional space will be required for employee parking."

2020 - Proposed Amendments to the Land Use Plan Ordinance (LUPO) in 2020:

The following proposed amendments to the Land Use Plan Ordinance (LUPO) will be voted on at our Annual Town Meeting on Tuesday, March 10, 2020. The Planning Board recommends that the Town Meeting adopt the following amendment to the Land Use Plan Ordinance and the two parts go together as they both relate to the boarding or rooming house:

Article 02: Planning – Boarding or Rooming House

- 1. Amend Article IV, Definitions of "Boarding or Rooming House" as follows:
 - "Boarding or Rooming House": A building or premises, other than a hotel, inn, motel, or Bed and Breakfast, where rooms are let which are used primarily for sleeping and toiletry; for not more than twelve (12) persons (not including the property owner and their immediate family) provided that the house is also occupied as an owner-occupied private residence; not open to transient guests; in contradistinction to hotel, inn, motel, or Bed and Breakfast and restaurants, which are open to transients. The owner-occupied provision shall not apply in the General Use (GU) District. A Boarding or Rooming House is a business use and requires Site Plan Review approval with a conditional use permit.
- 2. Amend Article V General Regulations, Section A, paragraph 1, Parking and Off-Street Loading, subparagraph c pertaining to parking for "Boarding or Rooming House" as follows:
 - **Section A.** *PARKING AND OFF-STREET LOADING*. Adequate off-street parking facilities (municipal parking facilities excluded) for employees as well as customers and off-street loading facilities shall be provided whenever a new use is established or any existing use is enlarged in accordance with the following specifications:
 - 5. All proposed new construction shall provide for adequate off-street parking spaces in accordance with the following standards, subject to modification by the approval of a special exception pursuant to Article V, Section A,3. A single parking space is defined as being one hundred seventy (170) square feet in area

and having additional adequate area for maneuvering.

c. Hotel, Motel, Tourist Accommodation, <u>Lodging Unit</u>, <u>Boarding or Rooming House</u> – one (1) space for each unit.

(Language proposed to be added is <u>underlined</u>. Language proposed to be deleted is crossed out. Full text of proposed amendment is available on file for full review at the Town Clerk's Office prior to March 10, 2020, and at the polling place on voting day. Recommended by the Planning Board.)

Reasons for the Proposed Amendment No. 1:

Currently of the **Article IV**, **Definition of "Boarding or Rooming House"** Land Use Plan Ordinance says:

"Boarding or Rooming House": A building or premises, other than a hotel, inn, motel, or Bed and Breakfast, where rooms are let which are used primarily for sleeping and toiletry; for not more than twelve (12) persons (not including the property owner and their immediate family) provided that the house is also occupied as an owner-occupied private residence; not open to transient guests; in contradistinction to hotels and restaurants, which are open to transients. A Boarding or Rooming House is a business use and requires Site Plan Review approval with a conditional use permit.

At the 2019 Town Meeting the definition of "boarding or rooming house" included the requirement that the house be occupied as an owner-occupied private residence. There is a workforce housing shortage within the Town of Lincoln. The Planning Board thought that the number of zoning districts where boarding houses are allowed should be expanded to include the Rural Residential (RR) District. The Planning Board also wanted to make sure that boarding houses are owner-occupied to ensure that these boarding houses have on-site oversight by someone invested in the property and the neighborhood.

Since the 2019 Town Meeting, a couple of property owners were looking to convert existing buildings into boarding or rooming houses, but did not want to live on the property. At the 2020 Town Meeting the Planning Board proposes to change the new definition of a "Boarding or Rooming House" so the Land Use Plan Ordinance does not require the boarding or rooming house to be occupied by the owner as an owner-occupied private residence in the General Use (GU) District (the most business-friendly district). In the Village Center (VC) District and the Rural Residential (RR) District the owner-occupied requirement would still apply.

The Planning Board also proposes that Article V General Regulations, Section A Parking and Off-Street Loading should make it clear that a Boarding or Rooming House requires one (1) parking space for each tenant.

(Full text of proposed amendment is available on file for full review at the Town Clerk's Office prior to March 12, 2019, and at the polling place on voting day.) Recommended by the Planning Board.

Zoning Board of Adjustment

In 2019, the ZBA had four (4) scheduled meetings and handled three (3) cases. They held public hearings and made decisions for one (1) Requests for a Special Exception for a sign, and two (2) Requests for a Variance. One request for a variance is still pending.

Capital Improvements Program Committee

As in previous years the Capital Improvement Program was implemented to assist the Budget Committee and the Board of Selectmen in their annual budget preparation, as well as to assist with determining the best use of Impact Fee revenue. Capital Improvements are defined as capital expenditures totaling more than fifteen thousand dollars (\$15,000), but may also include items that are less than that to ensure ongoing maintenance is performed on an annual basis.

The 2019 CIPC consisted of Planning Board Representative Mark Ehrman, Board of Selectmen Representative OJ Robinson, Budget Committee Representative Paul Beaudin and Town Manager Alfred "Butch" Burbank. Also present at all meetings were: Finance Director Johnna Hart and Planner Carole Bont. Various Department Heads also attended to present their CIP requests and to offer assistance.

The CIPC had six (6) working sessions. The last meeting was held on December 11, 2019 when the Planning Board held its Public Hearing and voted to adopt the CIP for 2020. Thank you to everyone who worked on this large project.

The CIP report can be viewed in its entirety at <u>www.lincolnnh.org</u>. Hard copies are also available at the town offices.

Economic Development

In 2012, the Board of Selectmen voted to designate the <u>US Route 3 Corridor</u> and the <u>Industrial Park</u> in Lincoln an <u>Economic Revitalization Zone (ER-Z)</u>. The New Hampshire Department of Resources and Economic Development approved an Economic Revitalization Zone tax credit for businesses along the Route 3 Corridor and in the Industrial Park in Lincoln. The credit is applied towards the Business Profit Tax and the Business Enterprise Tax. An ER-Z will award credits to the Business Profits Tax and Business Enterprise Tax while not impacting property tax revenue in any way. The Economic Revitalization Zone (ER-Z) tax credit may be awarded to qualifying businesses who invest in new buildings, machinery, or equipment that amount to 50% or more of the existing market value of the facility. New businesses may also qualify if the investment amounts to 20% or more of the existing market value. Businesses may be credited up to \$40,000/year or \$200,000/5years.

The purpose of the ER-Z tax credit is to give businesses along US Route 3 the extra incentive needed to build and expand, revitalizing US Route 3 by bringing additional employment to our town and broadening our commercial tax base. ER-Zs are administered exclusively by the state and have no impact on local property tax revenue. Business owners are responsible for applying for the credit if they think they qualify. The ER-Z application is available through a link on the town website or in the Lincoln Town Offices.

In 2018, the Town of Lincoln was selected for a <u>Federal Opportunity Zone Designation</u> which is in effect until December 31, 2028. The eligibility of individual census tracts to receive investment will not change before that date. No new Opportunity Zones will be designated in the interim, barring reform of the program from Congress.

The Town has several lots available for sale to be used for commercial development in the Small Business District (SBD) on Arthur Salem Way. The first lot in the Industrial Park sold and a land use permit was issued in 2012. No lots have been sold or permits issued for these lots since 2012. Please contact the Town Manager if you are interested in knowing more about these lots.

Upcoming 2020 Activity

If you have any questions or require assistance with issues related to planning and/or zoning, please do not hesitate to contact the Planning and Zoning Department. We look forward to assisting you with your endeavors this year.

Thanks for Service

We wish to thank our volunteers for their service as volunteer members of the Planning Board and Zoning Board of Adjustment and the CIP Committee. We wish to thank Paula Strickon for her more than seven (7) years of service, first as a regular member and then as an alternate on the Planning Board. We wish to thank Callum Grant for his four (4) years of service as an alternate on the Planning Board. The Town of Lincoln cannot thank these people enough for their volunteer services. They have persevered through many late-night meetings, lengthy presentations by engineers and applicants, and confrontational meetings with applicants and their lawyers. Their volunteer service is thankless. Their reward is a sense of well-being for contributing their training, education and life experiences in an effort to improve the quality of life for members of their community.

Respectfully submitted, For the Boards and Committees Carole Bont Town Planner

2019 LINCOLN POLICE DEPARTMENT ANNUAL REPORT



SEPTEMBER 20 THROUGH SEPTEMBER 22, 2019 WAS THE NEW HAMPSHIRE HIGHLAND GAMES AND FESTIVAL. LINCOLN POLICE TOOK PART IN FESTIVITIES BY WEARING KILTS CONSISTING OF THE STATE OF NEW HAMPSHIRE TARTAN. (LEFT TO RIGHT: DEPUTY CHIEF JEFF BURNHAM, OFFICER STEVE WALDMAN, CORPORAL KRIS LOWE, SERGEANT JOE DELUCA, OFFICER ELIZABETH HILLIARD, OFFICER SCOTT MCKINLEY, DISPATCHER JJ BUJEAUD, OFFICER REES DAVIS, AND CHIEF CHAD MORRIS)



POLICE OFFICERS PARTICIPATE DURING
THE NATIONAL NIGHT OUT



LINCOLN PD BONDING WITH OUR YOUTH
AT THE NATIONAL NIGHT OUT

WWW.LINCOLNNH.ORG



Lincoln Police Department

PO Box 488, 148 Main Street, Lincoln NH, 03251 (603)745-2238 FAX (603)745-8694

Lincoln Police Department 2019 Annual Report

The Lincoln Police Department is proud to report the completion of "phase two" regarding the Police Department's communications infrastructure. Last year we reported the necessary repairs and replacements that had to occur, as some of our equipment was reaching the end of life and was not reliable. Since that time, we have replaced six tower mounted antenna systems and backup power supplies. We replaced the fire base station with a high-power continuous duty station, as well as three end of life Motorola base stations. The radio room, which was in the back of the garage, was moved to a better location with air control, grounding, new equipment mounting racks, and new wiring. We want to thank the town for their support of this project so that we may be dependable in providing the level of service that you deserve.

We are extremely happy to report that we are now dispatching for the Woodstock Police Department. I don't believe this has been done for over thirty years. I want to thank the Town of Woodstock and Chief Ryan Oleson for their trust, and this great opportunity.

At the end of August, our prosecutor through the Plymouth Court Jurisdictional Association resigned. We entered into an inter-municipal agreement with Campton and Woodstock. We now have a regional municipal prosecutor for the three towns. It has been a smooth transition and we are excited about this collaboration.

This year we built a foundation of resources to assist us with many complex and changing issues. We joined into memorandums of understanding with organizations to assist us with mental health issues, sexual assaults, juveniles, drugs, drug addiction, and internet crimes against children. These partnerships and resources are invaluable.

It has been a year of collaboration. We worked on several successful joint operations with outside agencies to include the NH Liquor Commission, NH Drug Task Force, NH State Police, Internet Crimes against Children, the Woodstock Police Department, and NH Highway Safety, who provided a grant opportunity for Distracted Driving and DWI Enforcement.

We have been showing a greater presence within the community and at the school. We provided programs to the seniors on scams. We participated in several events to include the annual Thanksgiving meal deliveries, Stuff a Cruiser, Law Enforcement Torch Run for Special Olympics, National Night Out, and Coffee with a Cop. We provided ALICE training (active threat) at the LW Public School along with the assistance of Chief Martin Cashin of the Franconia Police Department, and members of the Woodstock Police Department. A static drill was conducted with grades 6-12. I would like to thank all involved for being open-minded and allowing for this type of drill to occur. The students were respectful and took the drill seriously. We are adding

Lincoln Police Department

PO Box 488, 148 Main Street, Lincoln NH, 03251 (603)745-2238 FAX (603)745-8694

programs for 2020 to include CRASE, which is Civilian Response to Active Shooter. We have three instructors for RAD, which is Rape Aggression Defense. Both of these classes will be offered throughout the year.

I would like to mention the addition of three new officers to the department. Elizabeth "Libbie" Hilliard was hired in May of 2019. Libbie is a full-time certified officer and had a year of full-time experience with the Haverhill Police Department before coming to us. She also has long standing relatives in the Lincoln and Woodstock area, as most of you recognize the name. Scott McKinley was hired in September of 2019. Scott worked for the department for most of the 1990's before taking a position as a Sergeant with the Lisbon Police Department. Scott retired as a member of the Lisbon Police Department after approximately 25 years of service. He currently works for us as a part-time police officer who brings a wealth of knowledge and a friendly smile. Rick Ball was hired in October 2019. Rick has worked for several North Country Departments, and comes to us from the Littleton Police Department where he held the rank of Sergeant. Rick is an experienced police officer and brings many community-based programs with him. I believe each of these officers will be a dynamic part of the team.

We had several promotions in 2019. Captain Jeffrey Burnham was promoted to the rank of Deputy Chief. Officer Michael Stevens was promoted to the rank of Sergeant. Officer Kristopher Lowe was promoted to the rank of Corporal. Please congratulate them should you see them in your travels.

I stated that 2018 was a year of change. I would say that 2019 was a year of growth. We were very busy with many infrastructure projects and getting our feet under us. I am looking forward to 2020 and implementing more community-based projects. I want to thank the citizens of Lincoln, the Board of Selectman, and Town Manager for all of their support.

Sincerely,

Chad Morris

Chad M. Morris Chief of Police





Lincoln Police Department

PO Box 488, 148 Main Street, Lincoln NH, 03251 (603)745-2238 FAX (603)745-8694

Emergency Management 2019

My first year as Emergency Management Director was an interesting year. We were unable to run as many exercises as we had anticipated, however, we have many irons in the fire for 2020. Timing appeared to be an issue with the many projects that were on our plates. We were able to run a multi-agency tabletop exercise for the Notch Plan. The Notch Plan has been in existence since the early 1990's. It is a plan for emergency personnel responding to accidents in the Franconia Notch where traffic is backed up, especially on one-lane locations within the Notch. Emergency personnel have to respond in the opposite lane of travel to get to the scene. Homeland Security and Emergency Management (HSEM) of NH facilitated the exercise. It began with a meeting of stakeholders at the table to discuss logistics and terminology. Next was the exercise of a realistic incident and how it would be managed. Agencies that participated in the exercise were the Lincoln Police Department and Communications Center, Lincoln Fire Department, Lin-Wood Ambulance, Grafton County Sheriff's Communications Center, New Hampshire State Police and Communications Center, Franconia Police Department, Franconia Fire Department, and the Franconia Life Squad.

As mentioned previously, we have plans for 2020 which include emergency drills of Active Shooter, and what they refer to as the "warm zone" for EMS responders. The Lin-Wood Ambulance Service along with Lincoln Police Department were able to procure necessary protective equipment for EMS personnel responding to such calls. Our exercises will focus on how to don the equipment, as well as movement drills. These drills will occur with the assistance of HSEM of NH.

We also have plans to run a mandatory drill on a flood incident involving the levee. This will require us to identify inundation maps and affected areas. Once we identify the areas/residents at risk, we will create an emergency notification contact list/group and conduct a drill with emergency notification. This project is in the infant stages as this writing occurs.

We continue to offer RAVE Mobility Emergency Notification. If you are interested in being advised of severe weather alerts, road closures, traffic delays or area happenings, you may sign up at lincolnnhpd.org and look on the home page for RAVE Mobility and Smart 911.

Sincerely,

Chad Morris

Chad M. Morris Emergency Management Director



Commemorating 80 Years of Service



2019 LINCOLN FIRE DEPARTMENT ANNUAL REPORT





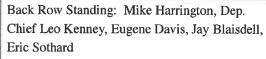
LINCOLN FIRE DEPARTMENT ASSISTS **DURING DHART EVACUATION**



LINCOLN FIRE DEPARTMENT PARTICIPATES IN TOWN WIDE CAR CRASH DEMONSTRATION

Dedication To The Lincoln Fire Department





Front Row Standing: Colin Hasse, Sean Casey, Kriston Peterson, Jon Place, Lt. Ed Peterson Kneeling, Chief Nate Haynes, Charlie Hanson



Lincoln Fire Department

2019 Annual Report

Lincoln Fire Department had a very busy year responding to 173 calls for service which included 49 fire alarm activations; 45 motor vehicle accidents, 3 motor vehicle fires, and 9 medical assists, just to name a few.

This year we underwent an ISO audit which is a comprehensive evaluation of the Fire Department, Dispatch, Water Supply, and Community Risk Reduction. This was a very extensive audit process which requires a lot of documentation review.

Over the past few years, I have made a lot of changes within the Fire Department concerning how we train our members, and I have promoted a few members to key positions to build on our vision and future of the department. Another big part of the ISO audit is a water supply evaluation which represents 40% of the evaluation. As most town residents are aware, our municipal water system meets the need for potable water but does not meet the needed fire flow requirements for the town. We all have been working to resolve that issue, and during the ISO Audit they commended us for taking the initiative to resolve the problem and for looking for alternate water sources. The Public Works Department should be commended for all of their work to help resolve this issue.

On December 27th I received the final report from ISO, and I am proud to announce that our new Public Protection Classification (PPC) is now a 4/4Y. This new PPC is 2 points better than we were before, and Lincoln Fire Department is now in the top 24 percentile in the state, and the new rating takes effect April 1, 2020. I strongly recommend that all residents and business owners notify their property insurance providers and make them aware of the new rating to negotiate a reduced premium based on our better PPC. There is a real possibility with this new rating that property owners will see a significant reduction in their insurance premiums.

In closing, I would like to thank everyone in the community for their continued support.

Respectfully submitted,

Ronald Beard

Chief Ronald Beard





LINWOOD AMBULANCE ANNUAL REPORT 2019





CELEBRATING 50 YEARS OF **SERVICE**

LINWOOD AMBULANCE SERVICE



THE WEEK OF MAY 19TH THROUGH MAY 25TH, 2019 WAS DESIGNATED EMS (EMERGENCY MEDICAL SERVICES) WEEK, AND CHAIRMAN ROBINSON READ THE TOWN OF LINCOLN'S PROCLAMATION COMMEMORATING THE LINWOOD AMBULANCE SERVICE AND THE LINWOOD MEDICAL CENTER FOR THEIR 50-YEARS OF SERVICE TO THE TOWN OF LINCOLN AND ITS RESIDENTS. (LEFT TO RIGHT: AMY SNYDER, AEMT, CHIEF OF SERVICE, DAVE TAUBER, PARAMEDIC, BOS CHAIR, OJ ROBINSON, AND SELECT BOARD MEMBER, TAMRA HAM)



CONTINUED TRAINING FOR OUR MEMBERS



COMMUNITY CPR/AED CLASS AT OUR TRAINING CENTER

WWW.LINWOODAMBULANCE.ORG



Linwood Ambulance 12 Profile Dr. POB 26 Woodstock NH 03262 603-745-3904 Voice 603-745-7737 Fax

WWW.Linwoodambulance.org

A non-profit serving the Towns of Lincoln and Woodstock NH All donations are tax deductible

LINWOOD AMBULANCE 2019 ANNUAL REPORT

50 years of service for the volunteers of Linwood Ambulance to the towns of Woodstock and Lincoln!

2019 was a year of milestones for Linwood Ambulance. We reached an all-time high demand and responded to 823 calls. This is 76 calls more than 2018, and 116 more than 2017. We had two, or even all three ambulances on the road for calls at the same time 165 times. This level of demand is being met by dedicated volunteers, who even when not on shift, will drop what they are doing in their lives to respond to calls when needed. We are always recruiting new volunteers that wish to serve their community and neighbors. We will train you. Call us during business hours or stop by to visit if you are interested. A tremendous thank you to all our volunteers.

Another milestone in this fiftieth year was the passing of founding member E. Jon LaBrecque. Jon was one of the original moving forces along with Sherman Adams in starting the ambulance service and the Linwood Medical Center. Please take a moment to read his recollection found elsewhere in this volume about the founding of the towns ambulance and our parent corporation in 1969.

Our training section has had a busy year. In the spring, we held an Advanced EMT class with seven of our members taking on over 200 hours of additional training over their EMT certification. We applaud all of them for their dedication. Several are still working on completing clinical training, and two have achieved national certification with state licensure taking on their new advanced life support responsibilities. Congratulations to AEMTS Tyler Clark and Amy Snyder. In the fall, we held an EMT class of about 160 hours. This program will produce two town residents as new volunteers for Linwood Ambulance.

Our community outreach section has also been busy in 2019 teaching public cardiopulmonary resuscitation (CPR) and automated defibrillator training (AED) for individuals and groups. CPR and the use of a public access AED is credited with saving about 92,000 people in the U.S each year. Linwood Ambulance teaches this program the last Monday of every month or anytime by appointment for any groups of six people or more. A new course we are teaching this year is the national Stop the Bleed program. This one-hour program teaches how to stop life threatening external bleeding. A person can lose all of their blood volume from a large arterial bleed in three minutes. Stop the Bleed will teach you how to prevent a person from bleeding to death before the ambulance can reach them. This course is already credited with saving a life in the Lincoln-Woodstock area this year. Go to our web site to register for any of this valuable lifesaving education.

We continue to raise funds for ambulance replacement through our two-annual family oriented fun physical fitness events. In June, we partner with Clark's Trading Post for a 5K road race. This year despite the threatened rain that never came, we had 175 participants. In 2020, the Running of the Bears with be on Sunday, June 28th. Registration is open on the Clark's Trading Post web site. In September, we partner with the Village at Loon Swim and Tennis Club for the longest running tennis tournament in the state. The 42nd tournament was a great success and fun had by all. Come to play or just join us for the lunch cookout or Ken's famous waffles-on-a-stick breakfast at the 43rd event on the weekend of September 12th and 13th, 2020. We thank all the businesses that help with donations to support these events and make it possible to keep our ambulances on the road.

In 2019, we received several donations and grants that allowed us to add some much-needed lifesaving and protective equipment for use by our volunteers. We received a gift for new uniforms and winter coats for our all-weather responders. We thank the two towns for continuing to support the designated money for the small (well below minimum wage) stipend we pay the primary crew for shift coverage. Linwood Ambulance can only continue to exist by fund raising and grants. We thank all who have supported us financially last year.

Your skilled emergency medical providers are:

David Aibel	Ken Chapman	Michelle Lennox	AJ Sousa
James Allison	Tyler Clark	Donna Martel	Bonnie Stevens
Megan Gaites	Kara Field	Bill Mead	Billy Sullivan
Jamie Bariteau	Andrew Formalarie	Marshall Miller	Marti Talbot
Jean-Miguel Bariteau	Darlene Goodbout	Matt Pasciuto	Ben Thibault
Ryan Barron	Patrick Griffin	Todd Robinson	Justin Walsh
Amanda Bennett	A. Dale Hutchinson	Christine Shaw	Robert Wetherell
Markie Boyce	Dave Kraus	Amy Snyder	Jim Winslow

On behalf of our Board of Trustees and all our members listed above, thank you for your support of your emergency medical service in the great endeavor of neighbors helping neighbors. Along with the police and fire departments we are part of your essential emergency response when you need to dial 911 for help.

David Tauber Chief



Linwood Ambulance Service Celebrates 50 Years Of Service To The Community



In May, 1969, I was approached by Selectman, Edmond Gionet and asked to start an ambulance service in Lincoln. Mr. Marclus, who owned the papermill had given the Town of Lincoln a 1964 White Oldsmobile ambulance and Roger Thompson the safety officer at the mill would drive it when someone needed medical treatment and to go to the hospital.

The first-aid class was held at my father's house on LaBrecque Street. Dr. David Bishop from Littleton Hospital with the assistance of Nurse Ann Wiggett taught the class to Duncan Riley and E. Jon LaBrecque.

The ambulance was housed at the fire station which is now the Town offices and Police Station in Lincoln. When a call came to Dispatch, dispatch would then call me at work at the Beacon Motel and call Duncan at his motel The Drummer Boy. I would pick him up, go to the fire station to get the ambulance and go to the call. This was done 24hours a day whenever there was a call.

Also, at that time Governor Shennan Adams had started a committee to look into building a Medical Center in Lincoln. Duncan and I were both on committee. After the Medical Center was built and opened in 1974, the ambulance was moved to the new building and operated out of it.

Tom Ross, owner of Ross Ambulance Service from Littleton, taught our first EMT course. This class was one of the first courses given in the north country. There were twelve people in the class and they became part of the first 10,000 Charter Members to be Nationally Registered EMTs.

As the service grew, I felt we needed a better and bigger ambulance. I approached the Selectmen of Lincoln about buying a newer ambulance to service both the Lincoln and Woodstock Communities. Unfortunately, I didn't get very far. I then went to see Mr. Adams at Loon Mountain and presented him my pitch for a newer ambulance with updated equipment and radios. Mr. Adams went to the Selectmen and came back with a check for \$11,500 with which we purchased a 1974 Chevy. High rise van for an Ambulance.



Everyone was volunteers and the service continued to grow. Some member notables include Fred Germain a long time dedicated member, Mark Houde who designed our patch, Terri Brooks who became the first EMT-Intermediate in the north country as well as an instructor who's classes gave the service many new EMTs. And Stacey Bossie who became our first Paramedic and also served as Director of several years.

I am very proud of how great Linwood Ambulance Service has become. I am honored to have been a big part of this. I greatly appreciate all those volunteer members who through their dedication made Linwood Ambulance the great service it is today. Article submitted by E. Jon LaBrecque, 12-A

www.linwoodambulance.org



Linwood Ambulance Service Heart Safe Community Project



The towns of Lincoln and Woodstock have been recognized by the state of New Hampshire as Heart Safe Communities. These are two of the nineteen towns in the state who have achieved this status. The state uses statistics such as: the number of AED's (Automated External Defibrillators) and the number of CPR trained citizens per population, and the availability of Advanced Life Support on the ambulance as criteria. Much credit is due to the businesses that have purchased this life saving machine and trained their employees, also the individuals who have taken a CPR class taught by Linwood Ambulance Service.

The primary goal of the program is to increase survival rates from out-of-hospital cardiac arrest. Individual communities can develop and implement lifesaving networks that focus on coordinating local resources to prevent sudden cardiac arrest from becoming sudden cardiac death. Group efforts involving individuals, businesses, public officials and emergency responder agencies can establish a cardiac arrest response system to make the difference between life and death.

In a cooperative effort, the NH Bureau of Emergency Medical Services, Division of Fire Standards and Training & Emergency Medical Services, Department of Safety, the NH Division of Public Health Services, Department of Health & Human Services and the American Heart Association have establised the "New Hampshire HeartSafe Communities Program".

The Heart Safe Community ceremony was held at the New Hampshire State House on February 17, 2012. Governor Lynch; Commissioner John Barthelmes, Department of Safety; Director Perry Plummer, New Hampshire Fire Standards, Training and EMS; Chief Clay Odell, Bureau of EMS; William Wood, Emergency Preparedness Coordinator; and Nancy Pederzini from the American Heart Association were present to honor the receiving towns.

New Hampshire HeartSafe Communities objectives include:

Increase awareness of sudden cardiac arrest, its signs and symptoms

Increase the availability of community CPR/AED programs

Increase public safety agency AED availability

Increase placement, registration and availability of AED's in public areas, businesses and schools Assist in emergency planning for AED-equipped facilities

To get involved with this program, contact us at www.linwoodambulance.org 603-745-3904.

"Sudden Cardiac Arrest Chain of Survival"



Linwood Ambulance Service is quick to point out the first three links are up to you. "The sad reality is, most ambulances are more than ten minutes away from a rural emergency. The availability of an AED to the public and citizens trained in CPR will save lives. Will you be able to help?" He explains "an AED is a computerized medical device. It is simple to use and is intended for the general public. An AED will check a person's heart rhythm and recognize when the heart requires a life saving shock. AED's are very accurate. With a few hours of training, anyone can learn to operate an AED safely and perform CPR.

The efforts of Ken Chapman must also be celebrated. His project in paramedic school was to make the communities served by Linwood Ambulance Service a safer place with trained bystanders and public access AEDs. His success is highlighted in this recognition.





2019 Health Officer Annual Report

As Health Officer, I am a member of the NH Health Officers Association. I often work very closely with the association on matters of public interest to the Town of Lincoln. The town is also a member of the Central New Hampshire Public Health Network. The Network serves approximately 27,322 people living in the communities of Alexandria, Ashland, Bristol, Bridgewater, Campton, Ellsworth, Hebron, Holderness, Groton, Lincoln, Plymouth, Thornton, Warren, Waterville Valley, Wentworth and Woodstock. There are mobilization trailers staged at many of the member towns, including Lincoln. In the event of a public health crisis or health hazard, these mobile units will be deployed, and are able to serve several thousand people in a very small amount of time.

This year I was tasked with investigating six reports of bed bugs. I also investigated one report of unsafe living conditions reported by a neighbor, and found the conditions to be as reported. The occupants were relocated and the home was condemned. Several animals were rescued and brought to a shelter to be re-homed. I am happy to report that after working with the owners of that property, we were able to get fair market value for the land, and with that sale they were able to purchase another home and get a fresh start. I have worked closely with the state inspecting swimming pools at various hotels.

This year I attended the Spring and Fall Health Officer workshops. As always, they are very informative and productive.

Respectfully submitted,

Ron Beard

Ronald Beard Health Officer/Code Compliance Officer



Report of Forest Fire Warden and State Forest Ranger

This past year we were fortunate enough to have favorable weather conditions in the spring and summer which limited the amount of wildfire activity throughout the state. Your local fire departments and the Division of Forests & Lands worked throughout the year to protect homes and the forests. The statewide system of 16 fire lookout towers continues to operate on high fire danger days. The towers' fire detection efforts are supplemented by the NH Civil Air Patrol when the fire danger is especially high.

Many homes in New Hampshire are located in the wildland urban interface, which is the area where homes and flammable wildland fuels intermix. Every year New Hampshire sees fires which threaten or destroy structures, a constant reminder that wildfires burn more than just trees. Homeowners should take measures to prevent a wildfire from spreading to their home. Precautions include keeping your roof and gutters clear of leaves and pine needles, and maintaining adequate green space around your home free of flammable materials. Additional information and homeowner recommendations are available at www.firewise.org. Please help Smokey Bear, your local fire department, and the state's Forest Rangers by being fire wise and fire safe!

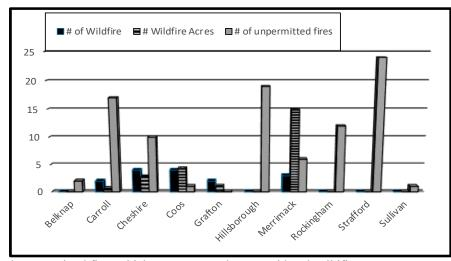
The Forest Protection Bureau and local fire departments were very busy this year celebrating Smokey Bear's 75th year preventing wildfires. Many events were held at local libraries, in fact, this program was so successful we will be offering it again in 2020. We were fortunate enough to partner with the Northeast Forest Fire Protection Compact and bring the Smokey Hot Air Balloon to Franconia Notch in August. The weather was fantastic and hundreds of people got the chance to ride in the balloon! Smokey's message has always been about personal responsibility – remember his ABC's: Always Be Careful with fire. If you start a fire, put it out when you are done.

"Remember, Only You Can Prevent Wildfires!"

As we prepare for the 2020 fire season, please remember to contact your local Forest Fire Warden or Fire Department to determine if a fire permit is required before doing <u>ANY</u> outside burning. Under State law (RSA 227-L:17) a fire permit is required for all outside burning, unless the ground is completely covered with snow. Fire permits are also available online in most towns and may be obtained by visiting <u>www.NHfirepermit.com</u>. The burning of household waste is prohibited by the Air Resources Division of the Department of Environmental Services (DES). You are encouraged to contact the local fire department or DES at 603-271-3503 or <u>www.des.nh.gov</u> for more information. Safe open burning requires your diligence and responsibility. Thank you for helping us to protect New Hampshire's forest resources. For more information please contact the Division of Forests & Lands at (603) 271-2214, or online at <u>www.nh.gov/nhdfl/</u>.

2019 WILDLAND FIRE STATISTICS

(All fires reported as of December 2019)



Year	Number of Wildfires	Wildfire Acres Burned	Number of Unpermitted Fires*
2019	15	23.5	92
2018	53	46	91
2017	65	134	100
2016	351	1090	159
2015	143	665	180

^{*} Unpermitted fires which escape control are considered Wildfires.

CAUSES OF FIRES REPORTED								
	(These numbers do not include the WMNF)							
Arson	Debris Burning	Campfire	Children	Smoking	Railroad	Equipment	Lightning	Misc.
1	2	1	Λ	1	1	1	1	2

COLA, A

WELFARE DEPARTMENT ANNUAL REPORT 2019



The Welfare Department assists Lincoln residents unable to provide for their own documented shelter, food, medication, utility, or other emergency needs. It provides assistance to qualified individuals and promotes independence through guidance and referrals. In addition, the Department actively participates in local social service networks. The Town provides emergency general assistance to individuals and families who "are poor and unable to support themselves" (NH RSA:165). By law, any Lincoln resident expressing a need for help may file an application for assistance.

2019 was steady and comparable to recent years, however, with low unemployment in town, requests for assistance has been sporadic throughout the year. The overwhelming requests for assistance in 2019 were related to missed rental payments, as well as assistance with first months rent. Given the statewide housing crisis and the lack of available shelter space statewide, it is essential that local welfare departments assist residents to salvage their rental situations whenever possible and prevent homelessness. With the assistance of the Bridge Project and Tracy Shamberger's continuous dedication to our community, many families in need are getting the resources and support necessary to guide them towards self-sufficiency. To succeed, I try very hard to implement a preventative program that is tailored to the strengths and needs of our community, while assisting those individuals and families to get back on their feet.

Welfare Expenditures 2019

Welfare Assistance	Current Year Budgeted	Current Year Expenditures	Balance Remaining	Percentage Expended	Prior YTD Exp.
Rent Assistance	\$2,380	\$1614.28	\$765.72	67.83%	\$495.95
Food/Medical/Etc.	\$1000	\$122.81	\$877.19	12.28%	\$339.42
Electric Assistance	\$1000	\$30.00	\$970	3%	\$ 64.93
Fuel Assistance	\$1000	\$145.90	\$854.10	14.59%	\$ 30
NHGAP Host Fee	\$120	\$110.25	\$9.75	91.88%	\$109.05
Total Welfare Assistance	\$5,500	\$2023.24	\$3476.76	37%	\$1039.35

The scope of human services is broad and encompasses a variety of programs and jurisdictions that strive to protect vulnerable populations from harms such as food insecurity, housing instability, and abuse and neglect. Together we seek to help people provide for themselves, thrive, and contribute to society. I often say, I will always be there to lend a supportive hand up rather then a hand-out.

The need for affordable housing remains overwhelming. I think that ensuring that there are affordable and diverse housing options in the Town of Lincoln is a foundational issue that will ultimately lead to strengthening our workforce. I would like to personally thank the local hotels/motels and businesses that assist me during the year when I am working with an individual or family in need. You are truly an asset and an important part of the overall process of helping people get back up on their feet.

Respectfully Submitted,

Jane A. Leslie, Welfare Director

2019 Lincoln Public Library Annual Report

The Lincoln Public Library was established by Eliza Henry in 1905, and 114 years later we are still here and better than ever. We offer many services to the residents of Lincoln, as well as to the many visitors that vacation in our beautiful community.

In 2019, we had 111 new patrons join us, they enjoy our great collection of books, DVD's magazines, museum passes, computers and wireless internet access, among many other services the library offers.

Our programs include Storytime, Summer Reading/learning programs, Legos creation group, special crafting events and author events, art exhibits, knitting groups, language study groups, book clubs and Humanities Council programming. All of these are free and open to all.

This year, the Library applied for (with the Lin-Wood School) and received, a Children's Literacy Foundation Rural Library grant that included \$2000 worth of brand-new children's books. The Lin-Wood School received \$500 in children's books and an author visit in the spring. The Lincoln Woodstock Child Care Center had a visit from the CLIF Executive Director, Duncan McDougall, where he read a story to the children, and each child received 2 new books to take home.

We also received a grant from the Gilder-Lehrman Institute of American History, American Library Association and National Endowment for the Humanities of \$1000.00 to offer reading and discussion-based public programming exploring the Founding Era and its resonances today.

Our Friends group was nominated by the Board of Trustees of the Library, and were selected to be the recipient of the 2019 **Sue Palmatier Award for Outstanding Support by a Friends of Library group**. This award was presented by the New Hampshire Library Trustees Association.

Our Friends group purchased 3 new Chromebooks to be used in the library, and funded a fun ESCAPE ROOM experience that was enjoyed by many. They continue to support our Museum pass program, downloadable book service, and many other worthwhile programs that are offered to the residents of Lincoln through their ongoing membership drive and Annual Plant Sale.

The staff and Board of Trustees of the Lincoln Public Library thanks you for your continued support in providing a beautiful and valued resource.

Respectfully submitted,

Carol Riley, Director Lincoln Public Library





TOWN OF LINCOLN

148 Main Street
P.O. Box 25
Lincoln, New Hampshire 03251
Townhall@LincolnNH.org

TEL: 603.745.2757

FAX: 603.745.6743

CEMETERY TRUSTEES 2019 ANNUAL REPORT

The Riverside Cemetery had 13 burials in 2019. The gravestone foundation program progressed through 2019, and will continue until all stones are set on a solid foundation.

The Riverside Administration/Workshop building is on schedule for 2020. The Cemetery Trustees would like to thank all who worked on maintenance and special projects. The Trustees would also like to thank the taxpayers for their continued support and all of the visitors for treating the Riverside Cemetery like their backyard.

William Conn - Trustee

William Com

Katrina G. Mack - Trustee

Peter F. Govoni - Trustee



The Riverside Cemetery



Lincoln-Woodstock Recreation Department



2019 Annual Report

Program Highlights: The Lincoln Woodstock Recreation Department strives to offer many diverse program choices to meet a broad range of ages and interests. This year we brought our Senior Citizens on trips to: Trapp Family Lodge, Anheuser-Bush Merrimack Brewery, Hart's Turkey Farm, the Fryeburg Fair, and Holiday Shopping in Salem; Youth programming including the After School Program, Elementary, Middle and High School Open Gyms, Lego Club, T-ball, Softball, Baseball, Adventure Camp, Kanc Kamp, the Fishing Derby, Challenger Soccer Camp, Youth Basketball, Kanc Pre-Ski Lessons, Kanc Carvers Learn-2-Race Lessons, February School Vacation Week daily events at the Kanc Ski Area, Freestyle lessons, Youth Soccer, Adult programming including the Adult Coed Pickup Basketball, and events for all ages including the Annual Memorial Golf Tournament, 2nd annual Family Bingo Night, the Just For Kids Holiday Shopping event, the Memorial Day Yard Sale, the Kanc-a-thon, Big Air Event, Cardboard Box Race, and Kanc Kid's Races.

5th Annual Community Fest Event: The 5th annual Community Fest Event included: a community movie night, the Lin-Wood Friends of Recreation's Annual Memorial Golf Tournament, a band in the Woodstock gazebo with an ice cream social, a 5k, a community pancake breakfast, and a community kickball game. What a celebration it was! Thank you to FBLA for working the concessions at the movie night, Coneheads for donating ice cream and Interact for scooping the ice cream, 5 M's Tent Rentals, Arnold's Auto for donating the supplies for the pancake breakfast, and the Lincoln Fire Department for cooking and serving it all. Lincoln Police Department for helping with the traffic for the 5k, Lin-Wood School for allowing us to use the facilities and fields, the Bujeaud Family for operating the water station during the 5k, all of the businesses that donated prizes for these events, and our volunteers and participants who attended this 5th annual event. Your contribution was greatly appreciated! The flyer is included for the 2020 event information.

New for 2019

Riverfront Park Project – We were awarded \$200,000 from the Land and Water Conservation Fund for phase 1A of the Riverfront Park Project! This phase will include the parking lot, construction of a skate park, walkways, a bicycle/ pedestrian trail, and a river access path. We will also be clearing for future site work for a restroom/ storage facility and a playground as well as installing utilities, lighting and signage. Site work will begin in the spring of 2020, and if you are interested in donating towards this park please contact us. The more donations we receive, the more work that can be completed under this phase! The Lin-Wood Skate Park committee is also close to completely funding the skate park! The plan is for the skate park to be constructed and then donated to the Towns. Please keep an eye out for their fundraiser events, and plan to attend.

Father Roger Bilodeau Community Center Building – The major improvements that occurred at the Community Center facility this year were: new flooring for the LWCCCC section of the building, new larger round tables and storage areas for the multi-purpose room, and a new 15 passenger Transit van.

The Kanc Recreation & Ski Area – The "Kanc" improvements for this year included: replacing the ski area lighting with new LED lights, new poles for the lights, pole pads and electrical lines as well as a new tow rope for the Kanc Ski Area, new basketball backboards for the courts, and new indoor LED lighting thanks to an incentive funds grant from the NH Electric Coop!

Lin-Wood Food Pantry – The Community members and businesses generously supported the Lin-Wood Food Pantry in 2019! Thank you to the many local businesses and residents that donate to the Food Pantry throughout the year!

Lincoln-Woodstock Friends of Recreation – 2019 officers: President- Charyl Reardon; Vice-President,-Heather Krill; Treasurer – Tammy Ham; Secretary – Kara Sellingham. This group coordinates and staffs many fundraising and non-fundraising events throughout the year. Fundraising events include: the Memorial Day Yard Sale, the Adventure Camp's car wash, Bingo, and the Kanc-a-thon. The non-fundraising "community pride" events include: annual kids fishing derby, the memorial golf tournament, a candy drive for Halloween trick-or-treat, and the Just for Kids Holiday Shopping event. Each event benefits the Lincoln-Woodstock community. If you are interested in becoming involved with the Friends of Recreation, check out their Facebook page at: Lincoln-Woodstock Friends of Recreation.

All of our program registrations are now online at: www.linwood.recdesk.com.

If you would like to find out more about the Lincoln-Woodstock Recreation Department please visit http://www.lincolnnh.org/recreation or LIKE US on FACEBOOK http://www.facebook.com/pages/Lincoln-Woodstock-Recreation-Department or for current updates on fun activities going on right here in town email communitycenter@lincolnnh.org to get on our email list.

Special Thanks: LWRD has been described as a great value to the community. Our department is able to provide so much at such a low cost due in large part to the commitment from our Friends of Recreation committee, our numerous dedicated volunteers, community organizations and businesses who support us financially as well with many hours of volunteerism. On behalf of the Lincoln-Woodstock Recreation Department and the Towns of Lincoln and Woodstock we sincerely thank all of you for your commitment to recreation community. Lincoln-Woodstock and our is a better place because of it!







Respectfully Submitted, Tara Tower, CPRP LWRD Recreation Director

Recreation Vision Statement – To provide a full spectrum of community-driven recreation activities for all ages through the provision of recreation services. Together with the Lincoln-Woodstock Friends of Recreation and often in collaboration with related organizations, the Recreation Department strives to enhance the life in Lincoln and Woodstock by making a valued investment in the daily lives and wellbeing of our community. **Recreation Mission Statement** – The Lincoln-Woodstock Recreation Department is committed to enriching and enhancing the quality of life for both Lincoln and Woodstock community residents and non-residents by:

- Offering affordable, high quality, diversified programming of recreational activities and events.

- Providing well maintained recreation facilities.
- Supporting other community groups that share an interest in recreational goals.



FROM: Pemigewasset River Local Advisory Committee

SUBJECT: 2019 Annual Town Report

The Pemigewasset River Local Advisory Committee (PRLAC) has been designated as *the* group of appointed local representatives that oversees the Pemigewasset River corridor (one quarter mile on either side of the river) that traverses the municipalities of Ashland, Bridgewater, Bristol, Campton, Franconia, Franklin, Hill, Holderness, New Hampton, Plymouth, Sanbornton, and Thornton. PRLAC members review and comment on state and local permits for activities impacting the corridor, and they communicate with municipalities and citizens regarding corridor management. The NH Dept. of Environmental Services (NHDES) is not staffed to visit most permit application sites, and they have asked PRLAC to perform this task for them. Site visits by PRLAC are conducted with the property owner or an agent. We often recommend some changes, but we have no authority to deny approval. In calendar year 2019, NHDES asked PRLAC to perform ten onsite visits at sites that had submitted applications for permits. The Lakes Region Planning Commission (LRPC) provides administrative and technical assistance to PRLAC.

The Pemi is a Class B river, meaning that it has high aesthetic value and is acceptable for swimming and other recreational activities, fish habitat, and for use as a public water supply after treatment. Our mission is to do those things necessary to maintain the Pemi's Class B water quality status. Historically, the Pemi has had a wide variety of surface water problems, and PRLAC has had much experience in identifying potential water quality issues before they become a crisis, and make suggestions for prevention and remediation.

Key Events: PRLAC remained focused on its role as intervenor in the Northern Pass permit application process. PRLAC representatives had the honor of being the last to provide oral testimony before the state's Site Evaluation Committee (SEC) just prior to the committee deliberating and rejecting the permit. PRLAC continued to provide testimony for the NH Supreme Court as it formulated its response to Northern Pass' request for reconsideration of SEC's decision. Finally, several PRLAC representatives celebrated the NH Supreme Court's decision to uphold the SEC's rejection of the permit for Northern Pass.

After the SEC completed its deliberations, PRLAC had an opportunity to focus on additional tasks. We were able to start taking up some of the items described in the "Pemigewasset River Corridor Management Plan" (http://lakesrpc.org/PRLAC/files/PemiCorrMgmentPlan2013.final.pdf). Specifically those "Water Quality" action items of Appendix N were reviewed, and there were discussions on how to proceed with several of the activities that were identified in this section of the plan.

In 2019, PRLAC completed its 18th year of regular water testing on the Pemi and three of its tributaries. Water quality testing is in concert with NHDES' Volunteer River Assessment Program (VRAP). Testing takes place at 9 stations from Bristol to Thornton, and runs from April into September. Tests are conducted for Dissolved Oxygen, pH, Turbidity, Specific Conductance, temperature and chloride; all key elements in assessing overall river health. Periodic tests are also made for E coli, total phosphorus and nitrogen at popular recreation sites on the river.

The five PRLAC volunteer members that participated in water sampling travelled over 500 miles in their own vehicles and contributed many hours of their own time to participate in this activity. The analytical results of the quality indicators show that water quality continues to be good, with the only exception being a lower than neutral pH at the majority of the sites tested. Historically, the pH levels show a tendency to be slightly acidic and below

NHDES limits for water quality standards. Although the pH levels in 2019 were not any different from previous years, all other indicators were fine and consistent with the Pemi's historical profile, and the river remains in great shape. The full results of our testing are analyzed and posted on NHDES website (https://www.des.nh.gov/organization/divisions/water/wmb/vrap/pemigewasset/index.htm).

In mid-May SkiFanatiks hosted a river clean-up event with a good turnout of 20 people. They provided free kayak/canoe rental and shuttle services for anyone who agreed to pick up trash along the river from Memorial Bridge (Robins Nest Road) in Thornton to Branch Brook Campground in Campton. Refreshments and a 50/50 raffle followed the paddling. Consider joining us for the Pemi River Clean-Up Day in 2020!

Focus in 2020: As mentioned earlier, PRLAC will return to work on several goals described in the 2013 Pemigewasset River Corridor Management Plan. Four years ago, the focus was stormwater runoff and its implications, and we shall continue to focus on this with every permit application we review. Stormwater runoff is already creating problems in our region such as flooding, erosion, and non-point source pollution. We have also started the process of prioritizing additional work for the 2020 calendar year. This will likely include a return to seeking an update/revision to the "Pemigewasset River Corridor Management Plan". We anticipate that it may take up to two years to obtain the funds, identify the necessary resources, contemporize and then update and republish this valuable document. Lastly, PRLAC will be operating under new DES rules for how the state's Local Advisory Committees will respond to development along the identified river corridors. It may take some time to integrate those rules and operate under new scope and time requirements that DES now places on us.

This year PRLAC welcomed four additional members, and we continue to engage our river corridor communities. Each of the PRLAC towns may appoint up to 3 members to the Committee, and representation is encouraged.

PRLAC continues to benefit from the financial support we receive from the majority of the Pemi Corridor towns that we work most closely with. For that, we are very thankful! Your contribution goes directly towards protection of this key corridor resource. All corridor communities receive our monthly meeting agendas and minutes. PRLAC meets at 7 p.m. on the last Tuesday of the months of January through November; usually at Plymouth's Pease Public Library. All are encouraged to attend, and you can find out more information from the following website: http://www.lakesrpc.org/prlac/prlacindex.asp.

William Bolton, Chair PRLAC

2019 Report Town of Lincoln/Woodstock Solid Waste Facility

2019 has been a busy year at the facility. We made some improvements this year, starting with the removal and replacement of part of the facility roof. We had the old leaking roof panels removed, as well as the sky lights. These were replaced with new panels. We also installed a new scale. The Lincoln Public Works crew worked with the contractor to make this installation. We did all of the site work for the scale, this included excavation and backfilling of the pit. We also did the trench work for the conduit, as well as the re-paving. We built a retaining wall behind the scale with concrete blocks. We would like to thank Redi mix of Littleton for the donation of the blocks to make this happen.

During the scale's first month of operation things have run smooth. We have seen our revenue double that of 2018. We also have changed the payment to check or card, and no longer accept cash. These changes so far seem to be working well.

Unfortunately, we are starting to experience the effects of the downward trend in marketable recyclables. We no longer accept paperboard for recycling. We still encourage the recycling of all other materials as we can still find a market for them.

In 2020 we will be working with the North Country Council to hold our Household Hazardous Waste day. We will post the date as soon as it is established. In the upcoming year we will also be working with The New Hampshire Electric Coop. to make lighting upgrades to the interior lights. This will replace the existing lights with LED lights.

The staff would like to thank you all for your patience and understanding with all of the changes at the facility. We will continue to strive to provide the best service possible.

Respectfully Submitted,

Nathan Hadaway

Nathan Hadaway Town of Lincoln Director of Public Works



TOWN CLERK'S REPORT Annual Report 2019

(unaudited)

Cash on hand January 1, 2019		\$ 250.00
2019 Motor Vehicle Registrati	ons	\$ 377,364.83
2019 Dog Licenses	Town of Lincoln	\$ 998.50
	State of New Hampshire Fees	\$ 518.00
2019 Dog Late Fees & Fines		\$ -
2019 Vitals-Birth, Marr. & Dea	ath - Town of Lincoln Fees	\$ 1,155.00
	State of New Hampshire Fees	\$ 2,210.00
2019 UCC Filings		\$ 1,080.00
2019 Misc. Fees-NSF, Copies,	Postage, Wild Animal Fines	\$ 584.97

TOTAL RECEIPTS \$ 384,161.30

Remittances to Treasurer

Cash on hand December 31, 2019		\$ 250.00
2019 Motor Vehicle Registrations		\$ 377,364.83
2019 Dog Licenses	Town of Lincoln Fees	\$ 998.50
	State of New Hampshire Fees	\$ 518.00
2019 Dog Late Fees & Fines		\$ -
2019 Vitals-Birth, Marr. & Death	Town of Lincoln Fees	\$ 1,155.00
	State of New Hampshire Fees	\$ 2,210.00
2019 UCC Filings		\$ 1,080.00
2019 Misc. Fees-NSF, Copies, Pos	stage, Wild Animal Fines	\$ 584.97

TOTAL RECEIPTS \$ 384,161.30

Respectfully Submitted,

Low jane B. Philbeich

Lisa Philbrick Town Clerk

TAX COLLECTOR'S REPORT FOR THE MUNICIPALITY OF LINCOLN YEAR ENDING 2019

DEBITS

	Last Year's Levy	F (PLEA	(S)	
	2018	2017	2016	
Unredeemed Liens Balance - Beg. Of Year		\$79,697.29	\$115,584.23	
Liens Executed During Fiscal Year	\$151,935.47			
Interest & Costs Collected				
(After Lien Execution)	\$1,936.07	\$3,206.24	\$12,859.30	
TOTAL DEBITS	\$153,871.54	\$82,903.53	\$128,443.53	\$0.00

CREDITS

		OILEDITO			
		Last Year's		PRIOR LEVIES	
REMITTED TO TR	EASURER	Levy	Levy (PLEA		
		2018	2017	2016	
Redemptions		\$50,367.30	\$15,775.74	\$50,242.45	
Interest & Costs Collected					
(After	Lien Execution)	\$1,936.07	\$3,206.24	\$12,859.30	
Abatements of Unredeemed	Liens	\$30,771.42	\$29,207.88	65,341.78	
Liens Deeded to Municipality					
Unredeemed Liens		\$70,796.75	\$34,713.67		
Balance - End of Year					
TOTAL CREDITS		\$153,871.54	\$82,903.53	\$128,443.53	\$0.00

Under penalties of perjury, I declare that I	have examined the informatio	n contained in this form an	d to the best of my
belief it is true, correct and complete.	Los jess B. P.S	Palaisk	1 .1
TAY COLLECTOR'S SIGNATURE	operface p. 12	where)	DATE 1/27

TAX COLLECTOR'S SIGNATURE

DATE 1/27/2020

TAX COLLECTOR'S REPORT

FOR THE MUNICIPALITY OF LINCOLN YEAR ENDING 2019

CREDITS

	CREDITS		
REMITTED TO TREASURER	Levy for Year of		PRIOR LEVIES
NEWITTED TO TREASURER	This Report	2018	SE SPECIFY YEARS)
Property Taxes	\$11,633,412.80	\$604,762.81	
Resident Taxes			
Land Use Change			
Yield Taxes			
Interest & Penalties	\$6,192.22	\$26,135.93	
Penalties			
Excavation Tax @ \$.02/yd.			
Utility Charges			
Conversion to Lien (principal only)			
Prepay	\$363.00		
DISCOUNTS ALLOWED			
ABATEMENTS MADE			
Property Taxes	\$134,085.00		
Resident Taxes			
Land Use Change			
Yield Taxes			
Excavation Tax @ \$.02/yd.		Ì	
Utility Charges			
CURRENT LEVY DEEDED	ECTED TAXES - END) OF VEAR #100	0
Property Taxes	\$575,957.64	\$4.96	V TITLE OF THE PARTY OF THE PAR
Resident Taxes			
and Use Change			
/ield Taxes			
Excavation Tax @ \$.02/yd.			
Utility Charges			
Property Tax Credit Balance**	(\$425.05)		
Other Tax or Charges Credit Balance**	< >	080 / 1	
TOTAL CREDITS	\$12,349,585.61	\$630,903.70 \$	\$

MS-61

TAX COLLECTOR'S REPORT FOR THE MUNICIPALITY OF LINCOLN YEAR ENDING 2019

DEBITS

		DEBITO		
UNCOLLECTED TAXES BEG. OF YEAR*		Levy for Year	(D)	PRIOR LEVIES
BEG. OF YEAR		of this Report	2018	EASE SPECIFY YEARS)
Property Taxes	#3110		\$610,432.48	
Resident Taxes	#3180			
Land Use Change	#3120			
Yield Taxes	#3185			
Excavation Tax @ \$.02/yd.	#3187			
Utility Charges	#3189			
Property Tax Credit Balance**			(\$5,664.71)	
Other Tax or Charges Credit Ba	alance**	< >		
TAXES COMMITTED THIS YE	EAR			For DRA Use Only
Property Taxes	#3110	\$12,317,170.00		
Resident Taxes	#3180			
Land Use Change	#3120			
Yield Taxes	#3185			
Excavation Tax @ \$.02/yd.	#3187			
Utility Charges	#3189			
Other Charges				
OVERPAYMENT REFUND	S			
Property Taxes	#3110	\$26,223.39		
Resident Taxes	#3180			
Land Use Change	#3120			
Yield Taxes	#3185			
Excavation Tax @ \$.02/yd.	#3187			
Prepayment				
Interest & Penalties - Late Tax		\$6,192.22	\$26,135.93	
Resident Tax Penalty	#3190			
TOTAL DEBITS		\$12,349,585.61	\$630,903.70	\$

2019 Statement of Appropriations, Taxes Assessed and Tax Rate

Town	Share	of I	Rate:

 Appropriations
 \$ 7,415,646

 Less: Revenues
 \$ 1,853,309

 Less: Shared Revenues
 \$

 Add: Overlay
 \$ 157,293

Add: War Service Credits \$ 39,000

Net Town Appropriation \$ 5,758,630

Approved Town Tax Rate ______ \$ 6.77 ___ 46% of Total Rate

Local School Share of Rate:

School Appropriations - Lincoln \$ 4,862,267

Less: State Education Taxes \$ 1,856,227

Less: Adequate Education Grant \$ -

Net Local School Appropriation \$ 3,006,040

Approved Local School Tax Rate \$ 3.54 24% of Total Rate

State Education Share of Rate:

Equalized Valuation (no utilities)

Divided by Local Assessed Valuation (no utilities) 830,117,164 Excess State Education Taxes

to be Remitted to State \$

Approved State School Tax Rate \$ 2.24 15% of Total Rate

County Share of Rate:

County Assessment \$ 1,728,108

Less: Shared Revenues \$ -

Net County Appropriations \$ 1,728,108

Approved County Tax Rate \$ 2.03 14% of Total Rate

TOTAL TAX RATE \$ 14.58 100%

Commitment Analysis:

Total Property Taxes Assessed \$ 12,349,005

Less: War Service Credits \$ 39,000

Total Property Tax Commitment \$ 12,310,005

Proof of Rate: Net Assessed Valuation Tax Rate Assessment State Education Tax (no utilities) \$ 830,117,164 \$ 2.24 1,859,462 All Other Taxes \$ 850,044,064 \$ 12.34 \$ 10,489,543 **TOTAL** 12,349,005

2019 Summary of Valuation

Value of Land Only:

Current U	se	\$ 58,500
Residentia	al	154,847,450
Commeric	cail/Industrial	 31,353,350
Total Value of Taxab	ole Land	\$ 186,259,300
Value of Buildings C	Only:	
Residentia	al	\$ 551,431,300
Manufactu	ured Housing	2,822,700
Commeric	cial/Industrial	 91,091,464
Total Value of Taxab	ole Buildings	\$ 645,345,464
Total Value of Public	ce Utilities	\$ 19,926,900
Total Value Before E	Exemptions	\$ 851,531,664
Less: Less: Less:	Value of Elderly Exemptions Solar Energy Value of Blind Exemptions	 (1,412,500) (75,100)
Total Valuation on V	Which Tax Rate is Computed	\$ 850,044,064
Less:	Public Utilities	 (19,926,900)
Net Valuation without education tax is co	utilities on which tax rate for state mputed	\$ 830,117,164



FRIENDLY REMINDER DOG LICENSES ARE DUE BY APRIL 30, 2020

FEES - RSA 466:4

The dog licensing year runs from May 1st to April 30th and according to RSA 466:1 the license is effective for that time period regardless of when it is obtained.

\$6.50 for each spayed or neutered dog. (Will need certificate of alteration.)

\$9.00 for each dog that has not been spayed or neutered.

\$2.00 for dog owners 65 or over for the first dog, but the regular fee shall apply to any additional dog.

No fee shall be required for the registration and licensing of a seeing-eye dog used by a blind person, or a hearing dog used by a deaf person.

An additional \$1.00 may be charged for each month or any part of a month that the license fee remains unpaid after May 30th. (Fees could be subject to change.)

Lisa Philbrick, Town Clerk Lincoln, New Hampshire 03251

2019 Treasurer's Annual Report January 1, 20189- December 31 2019

General Fund/Police Detail	Balance 1/1/2019	\$ 3,812,081.02	Distribution of funds:	
	Received	\$ -	mis cr/dr + int.	
	Disbursed	\$ -	Citizens Bank	\$ 3,812,081.02
	Balance 12-31-19	\$ 3,812,081.02		\$ 3,812,081.02
Sewer Tap Fee Account	Balance 1/1/2019	\$ 584,922.81		
	Received	\$ -		
	Disbursed	\$ -	Union Bank	\$ 584,922.81
	Balance 12-31-19	\$ 584,922.81	•	\$ 584,922.81
Water Tap Fee Account	Balance 1/1/2019	\$ 596,681.73		
	Received	\$ -		
	Disbursed	\$ -	Union Bank	\$ 596,681.73
	Balance 12-31-19	\$ 596,681.73	•	\$ 596,681.73
Impact Fee	Balance 1/1/2019	\$ 64,956.88		
	Received	\$ -		
	Disbursed	\$ -	Union Bank	\$ 64,956.88
	Balance 12-31-19	\$ 64,956.88	•	\$ 64,956.88
Escrow Account	Balance 01-01-19	\$ 10,403.19		
	Received	\$ -		
	Disbursed	\$ -	Union Bank	\$ 10,403.19
	Balance 12-31-19	\$ 10,403.19	•	\$ 10,403.19
Bond Account	Balance 01-01-189	\$ 379,527.31		
	Received	\$ -		
	Disbursed	\$ -	Citizens Bank	\$ 379,527.31
	Balance 12-31-19	\$ 379,527.31	•	\$ 379,527.31
Recreation Account	Balance 01-01-19	\$ 27,146.55		
	Received	\$ 22,211.22		
	Disbursed	\$ -	Citizens Bank	\$ 49,357.77
	Balance 12-31-19	\$ 49,357.77	•	\$ 49,357.77

Total Cash 12-31-2018 \$ 5,497,930.71

Respecfully Submitted,

Julie Rolando Town Treasurer

December Balance Sheet Town of Lincoln New Hampshire December 31, 2019

Submitted by: Julie Rolando

Town Treasurer

Bank Balances

Citizens Bank - Investment	3,337,726.80
Citizens Bank - General Fund	172,745.34
Union Bank - Escrow	10,918.79
Union Bank - Sewer Tap	699,865.55
Union Bank - Water Tap	654,639.78
Union Bank - Impact Fee	120,083.78
Citizens Bank - Bonds	0.00
Citizens Bank-Recreation	19,867.59
Citizens Bank-Solid Waste	1,212.11

5,017,059.74 5,017,059.74

Fund Balances

General Fund/Police Detail	3,510,472.14		
Sewer Tap Fee	699,865.55		
Water Tap Fee	654,639.78		
Water Treatment Cell	120,083.78		
Lease/Escrow	10,918.79		
Bonds	0.00		
Recreation	19,867.59		
Solid Waste	1,212.11	5,017,059.74	5,017,059.74

check: 0.00



TRUSTEES OF THE TRUST FUNDS

Lincoln Town Hall 148 Main Street – PO Box 25 Lincoln, New Hampshire 03251-0039



Year-End Report

December 31, 2019

Dear Residents of Lincoln:

Once again the Trustees are pleased to report another successful year. The opening balance of the Trust Funds (including capital reserves and trust funds) was \$3,688,356.56. The ending balance was \$3,908,118.43. (Please see the statement following this letter for the details of activity for the year 2019.) Overall interest and dividend gains for 2019 totaled \$59,214.95.

This past year saw big changes in the investment profile of these funds. After thorough research, and thoughtful and careful consideration, the Trustees made the decision to move the bulk of these funds into higher-yielding, high-quality U.S. government and corporate obligations. After meeting with two banks having local branches, the Trustees decided to contract with the Bank of New Hampshire (BNH) to provide the Town of Lincoln with investment management services. The results were beyond their expectations, with a gross return of 7.67% for the final seven months of the year. Agreed-upon fees totaled \$6,154.09; these fees vary each month depending on the total funds, for an approximate monthly fee of \$800/\$900.

The above number includes interest on CDs from Primary Bank of \$5,835.79 and from TD Bank of \$1,934.06. Also included above is five months' interest from Citizens Bank of \$29,020.62. Those funds at Citizens were converted into the Wealth Management Program at Bank of New Hampshire. Gains made through BNH investment accounts for June – December include interest of \$25,506.71 and dividends of \$19,575.21, for total of \$45,081.92 less accrued interest of \$16,503.35, or \$28.578.57

Accrued interest is an amount that was paid to the seller of the bond(s) at the time of purchase. This \$16,503.35 will be recovered by the Town of Lincoln in 2020 at the next interest payment of the bond(s). This is the first time that the town has dealt with accrued interest, which comes with having an investment portfolio that includes the purchase of bonds.

In addition, the advisors of BNH have met with the Trustees all but one of those months, providing valuable information and input about the state of the Town's funds. Moving forward into 2020, it is planned for the Trustees to meet with the BNH management team on a quarterly basis. These meetings will be part of planned monthly meetings of the Trustees during which they will continue to monitor the progress of the town portfolio and continue to meet with other banks.

Finally, the Trustees of the Trust Funds were sorry to accept the resignation of long-serving Trustee Lutz Wallem. At the same time, they were pleased to welcome Jeanne Beaudin to the Committee. Jeanne brings a wealth of municipal government experience to the Committee.

The Trustees plan to continue their proactive approach to managing the Town of Lincoln's Trust Funds and are looking forward to another profitable year.

Respectfully submitted,

Dr. Herbert Gardner Chairman Beverly Hall Vice Chairman

Jeanne Beaudin Treasurer

2019 Summary of Activity January 21, 2020

12/31/2018 Balance Year-end 2018 (Capital Reserves & Trust Funds)	\$	3,688,356.56
12/31/2018 TD Bank CD (Roland Dubois Funds)	\$	100,909.17
12/31/2018 Primary Bank CD (Roland Dubois Funds)	\$	238,485.77
Interest Earned through 4/30/19 Citizens	\$	29,020.62
Interest Earned TD Bank	\$	1,934.06
Interest Earned Primary Bank	\$	5,835.79
Interest Earned BONH May-December	\$	25,506.71
Dividends Earned BONH May-December	\$	19,575.21
Capital Gains Earned on Securities	\$	5,025.49
*Accured Interest Paid on Bond Purchases	\$	(16,503.35)
Wealth Management Fees Paid to BONH	\$	(6,154.09)
Disbursements Paid to Town		(1,227,847.66)
Transfer from Town to Funds	\$	1,043,974.15
12/31/2019 Balance at Year-end (Capital Reserves & Trust Funds)	\$	3,908,118.43

Anticipated return upon bond maturity 2020

Fund #	Fund Description	Fund Balance 12/31/19			
TF100	Cemetery Trust Fund (Perpetual Care)	\$	70,042.26		
TF102	Fire Department Auxiliary	\$	6,009.51		
TF104	Memorial Park	\$	105.03		
EX200	Community Building	\$	21,357.61		
EX202	Employee Separation	\$	74,722.39		
EX204	Property & Building Maintenance	\$	153,501.79		
EX206	Town Cemetery Maintenance	\$	103,212.69		
EX208	Village Center & Riverfront Park	\$	1,675.71		
CR300	Engineering & Planning	\$	75,959.80		
CR302	Fire Truck & Equipment	\$	102,625.07		
CR304	Kancamagus Recreation Area Equipment	\$	3,019.12		
CR306	Library Building	\$	67,871.88		
CR308	Library Technology	\$	6,078.41		
CR310	Police Department Equipment	\$	1,438.02		
CR312	Public Works Vehicles and Equipment	\$	361,388.32		
CR314	Revaluation	\$	79,594.37		
CR316	Road & Street Reconstruction	\$	1,096,138.98		
CR318	Roland Dubois Settlement	\$	415,833.15		
CR320	Sewer System Rehabilitation	\$	775,184.56		
CR322	Solid Waste Facility Improvement	\$	72,443.15		
CR324	Water System Rehabiliation	\$	419,915.16		

Statement of Budgeted and Actual Revenues December 31, 2019 (unaudited)

(6	iiiau	uiteu)				
	21	019 BUDGET	2019 RECEIVED			
		010 000001		IO NEGENTED		
Revenue from Taxes:						
Yield Tax		0.00		0.00		
Payment in lieu of taxes		205,335.00		210,456.00		
Interest on Taxes		50,000.00		50,449.76		
Revenue from Licenses, Permits &	Eoos	•				
Nevenue nom Licenses, remnis &	, ees	<u>2.</u>				
UCC Fees		800.00		1,080.00		
Application Fees		3,500.00		3,788.45		
Sign Permits		140.00		140.00		
Cost Reimbursements		2,000.00		2,498.00		
Motor Vehicle Fees		325,000.00		377,364.83		
Dog Licenses		1,000.00		998.50		
Misc. Income/NSF Vital Records		500.00 800.00		584.97 1 155 00		
Cable TV Franchise Fees		25,000.00		1,155.00 0.00		
		20,000.00		0.00		
Revenue from Other Governments:						
Meals & Room Tax Distribution		88,767.00		88,767.09		
Municipal Aid		15,746.00		15,745.59		
Forest Service		2,000.00		0.00		
Water Filtration Grant		34,424.00		34,424.23		
Rail Road Fund		332.00		344.10		
School Resource Officer		413.00		412.90		
TOW - SW TOW - RC		189,655.00 151,562.00		195,135.44 142,808.03		
TOW - RC		106,903.00		99,330.21		
		100,903.00		99,550.21		
Revenue from Charges for Services	<u>::</u>					
EX. Misc Income/NSF		500.00		1,051.00		
PD - Misc Income		100.00		455.00		
PD - Grant Revenue		0.00		0.00		
PD - Parking Tickets		2,500.00		2,524.00		
PD - Court Reimbursements		4,000.00		3,947.90		
PD - False Alarms/Fees		2,800.00		3,195.00		
PD - Copies of Reports		1,000.00		1,545.00		
FD - Misc Income PW - Misc		0.00 100.00		0.00 65.00		
PW - Cemetery Equip Rental		1,000.00		1,175.00		
SW - Misc Income		0.00		200.56		
SW - Recycling Rev		15,000.00		12,235.36		
SW - Tipping Rev		20,000.00		29,258.63		
SW - Grant		0.00		0.00		
WT - Misc Inome		3,870.00		3,870.00		
WT - Grant Rev		0.00		0.00		
WT - Water Meter Equipment		100.00		30.00		
RC - Misc Income RC - Ski Area Rev		638.00		878.00		
RC - Ski Alea Rev RC - Summer Camp		13,320.00 13,521.00		19,226.04 13,821.50		
RC - Adventure Camp		8,854.00		9,154.00		
CB - Grafton Sr.		6,138.00		5,606.27		
CB - Child Care		12,547.00		12,547.50		
CB - After School		11,500.00		13,689.75		
CB - Misc Income		1,150.00		1,117.50		
LB - Equip User Fees		350.00		540.00		
CM - Burials		3,000.00		4,075.00		
Wellness Health Trust		500.00		500.00		
Sale of Town Property		6,000.00		12,025.00		
Interest on Deposits		7,000.00		10,473.55		
Insurance Reimbursement		11,860.00		11,860.00		
FCI - Permit		1,200.00		1,200.00		
Repayment from Loon-Beechwood		60,000.00		60,000.00		
Lease Town Property		1,200.00		1,200.00		
Highway Block Grant		37,484.00		37,427.54		
Voted from Fund Balance		4,200.00		0.00		
	\$	1,455,309.00	\$	1,500,377.20		
ı. New Hamvshire	,		•			

TOWN OF LINCOLN 2019 Detailed Statement of Payments

December 31, 2019 (unaudited)

		2019 Budgeted		2019 Expended		(Over) Under Budget
GENERAL GOVERNMENT		Suagetea		<u> </u>		Buugei
Francision						
Executive Powell		229,962.00		229,671.44		290.56
Payroll Public Officials Payroll		24,411.00		24,410.76		0.24
Payroll Overtime		6,527.00		4,187.73		2,339.27
Telephone		9,536.00		5,977.11		3,558.89
Dues, Travel & Conferences		14,045.00		6,971.88		7,073.12
Contracted Services		123,567.00		106,219.27		17,347.73
Materials & Supplies		14,300.00		12,480.56		1,819.44
Subtotal Executive	\$	422,348.00	\$	389,918.75	\$	32,429.25
Tax Collector/Town Clerk						
Payroll Tax Collector		23,566.40		23,566.40		-
Payroll Town Clerk		23,566.40		23,566.40		-
Payroll Deputy Clerk		6,360.00		6,960.00		(600.00)
Dues, Travel & Conferences		920.00		542.38		377.62
Contracted Services		15,150.00		12,011.08		3,138.92
Materials & Supplies		1,820.00		1,249.58		570.42
Subtotal Elections	\$	71,382.80	\$	67,895.84	\$	3,486.96
Elections						
Payroll-Elections		250.00		250.00		0.00
Contracted Services		2,050.00		1,944.06		105.94
Materials & Supplies		250.00		313.39		(63.39)
Subtotal Elections	\$	2,550.00	\$	2,507.45	\$	42.55
Legal Expenses		160,000.00		252,732.38	\$	(92,732.38)
Subtotal Legal Expenses	\$	160,000.00	\$	252,732.38	\$	(92,732.38)
Personnel Administration						
HealthTrust Health Insurance		232,400.00		210,442.20		21,957.80
Health/Dental Insurance Union		224,100.00		192,965.03		31,134.97
Life Insurance		8,500.00		7,266.68		1,233.32
Disability Insurance		15,700.00		13,943.18		1,756.82
Dental Plan Employee		10,200.00		9,154.74		1,045.26
FICA Tax Expense		99,800.00		88,127.92		11,672.08
Medicare Tax Expense		33,400.00		29,354.23		4,045.77
Pension Contribution-Police		185,600.00		161,697.94		23,902.06
Pension Contribution-Others		118,500.00		119,969.38 511.00		(1,469.38)
Unemployment Compensation		1,900.00 47,329.00				1,389.00 15,756.37
Workers' Compensation Education Reimbursement		5,000.00		31,572.63		5,000.00
Subtotal Personnel Administration	\$	982,429.00	\$	865,004.93	\$	117,424.07
Subtotal Fersonnel Auministration	Ψ	<i>3</i> 0∠,4∠3.00	Φ	000,004.33	Ψ	111,424.07

	2019 Budgeted	2019 Expended		(Over) Under Budget		
GENERAL GOVERNMENT (Continued)			<u> </u>			
Planning						
Payroll	71,407.00		71,742.42		(335.42)	
Training/Expenses	2,500.00		1,589.30		910.70	
Dues, Travel & Conferences	7,404.00		6,188.99		1,215.01	
Contracted Services	29,900.00		17,894.10		12,005.90	
Materials & Supplies	1,300.00		3,053.81		(1,753.81)	
Office Equipment	-		1,537.49		(1,537.49)	
Subtotal Planning	\$ 112,511.00	\$	102,006.11	\$	10,504.89	
Town Building						
Contracted Services	12,332.00		12,206.41		125.59	
Electricity	16,000.00		17,498.05		(1,498.05)	
Heating Oil	4,000.00		3,859.24		140.76	
Materials & Supplies	3,000.00		3,002.52		(2.52)	
Building & Property Maintenance	25,530.00		22,553.07		2,976.93	
Subtotal Town Building	\$ 60,862.00	\$	59,119.29	\$	1,742.71	
Cemetery						
Payroll	9,991.00		9,487.41		503.59	
Payroll Overtime	3,979.00		871.59		3,107.41	
Contracted Services	2,730.00		1,270.00		1,460.00	
Materials & Supplies	2,700.00		2,989.83		(289.83)	
Fuel - Equipment & Vehicles	800.00		744.04		55.96	
Equipment	1,000.00		-		1,000.00	
Subtotal Cemetery	\$ 21,200.00	\$	15,362.87	\$	5,837.13	
Insurances						
Property Liability	113,715.00		89,938.00		23,777.00	
Subtotal Insurances	\$ 113,715.00	\$	89,938.00	\$	23,777.00	
Total General Government	\$ 1,946,997.80	\$	1,844,485.62	\$	102,512.18	
PUBLIC SAFETY						
Police						
Payroll	868,460.00		793,972.51		74,487.49	
Payroll-Part Time	20,000.00		16,686.10		3,313.90	
Payroll - Overtime	25,000.00		25,570.35		(570.35)	
Payroll-Overtime Holidays	20,000.00		21,954.70		(1,954.70)	
Telephone	16,000.00		12,358.62		3,641.38	
Dues, Training, Travel & Conferences	14,500.00		9,587.92		4,912.08	
Contracted Services	118,545.00		133,623.52		(15,078.52)	
Materials & Supplies	7,000.00		4,175.41		2,824.59	
Vehicles- Fuel & Maint.	26,000.00		22,512.15		3,487.85	
Uniforms & Personal Equipment	11,500.00		9,884.57		1,615.43	
Equipment	11,200.00		7,674.46		3,525.54	
Grant	 1,000.00				1,000.00	
Subtotal Police	\$ 1,139,205.00	\$	1,058,000.31	\$	81,204.69	

		2019 Budgeted		2019 Expended		(Over) Under Budget
PUBLIC SAFETY (Continued)						_
Fire						
Payroll		86,507.00		77,168.21		9,338.79
Telephone		2,600.00		2,921.33		(321.33)
Employment Training/Expense		6,900.00		1,729.23		5,170.77
Dues/Travel/Conference		1,000.00		275.77		724.23
Contracted Services		34,450.00		28,297.13		6,152.87
Electricity		2,400.00		1,710.87		689.13
Heating Fuel		3,300.00		2,786.77		513.23
Materials & Supplies		3,600.00		4,172.68		(572.68)
Fuel - Vehicles & Equipment		7,000.00		5,877.60		1,122.40
Equipment		15,400.00		13,082.54		2,317.46
Subtotal Fire	\$	163,157.00	\$	138,022.13	\$	25,134.87
Emergency Management						
Employment Training & Expenses		2,000.00		531.50		1,468.50
Contracted Services		4,720.00		4,837.40		(117.40)
Materials & Supplies		1,500.00		417.05		1,082.95
Equipment		1,000.00		417.03		1,002.93
Subtotal Civil Defense	\$	9,220.00	\$	5,785.95	\$	3,434.05
Subtotal Civil Defense	φ	9,220.00	φ	3,763.93	Ψ	3,434.03
TOTAL PUBLIC SAFETY	\$	1,311,582.00	\$	1,201,808.39	\$	109,773.61
HIGHWAYS & STREETS						
Public Works						
Payroll		202,216.00		196,281.04		5,934.96
Payroll Overtime		15,500.00		23,917.16		(8,417.16)
Telephone		5,400.00		4,568.42		831.58
Dues, Travel & Conferences		300.00		295.00		5.00
Contracted Services		16,662.00		17,877.92		(1,215.92)
Electricity		3,500.00		2,894.26		605.74
Heating Fuel		4,400.00		5,658.61		(1,258.61)
Materials & Supplies		12,250.00		10,237.26		2,012.74
Fuel - Equipment & Vehicles		15,000.00		16,253.53		(1,253.53)
Sand & Salt		28,000.00		26,214.41		1,785.59
Equipment		7,700.00		7,731.44		(31.44)
Uniforms		4,000.00		5,746.60		(1,746.60)
General Repairs - Equipment		20,000.00		23,366.64		(3,366.64)
Subtotal Public Works	\$	334,928.00	\$	341,042.29	\$	(6,114.29)
Street Lights		45,000.00		47,417.46		(2,417.46)
Subtotal Street Lights	\$	45,000.00	\$	47,417.46	\$	(2,417.46)
TOTAL HIGHWAYS & STREETS	\$	379,928.00	\$	388,459.75	\$	(8,531.75)

	2019 Budgeted	E	2019 Expended	(Over) Under Budget
SANITATION				
Solid Waste				
Payroll	82,953.00		82,923.15	29.85
Payroll - Overtime	2,000.00		1,315.66	684.34
Payroll - Part-Time	28,068.00		20,467.67	7,600.33
Telephone & Alarms	2,100.00		2,190.14	(90.14)
Dues, Travel & Conferences	750.00		1,130.88	(380.88)
Contracted Services	202,743.00		219,464.53	(16,721.53)
Electricity	4,000.00		5,868.59	(1,868.59)
Heating Fuel	2,500.00		1,451.66	1,048.34
Materials & Supplies	2,000.00		1,230.97	769.03
General Repairs & Equipment	5,000.00		270.00	4,730.00
Vehicles & Equipment	3,200.00		9,698.90	(6,498.90)
Uniforms	2,000.00		2,120.39	(120.39)
Subtotal Solid Waste	\$ 337,314.00	\$	348,132.54	\$ (10,818.54)
Sewer				
Contracted Services	230,250.00		203,656.45	26,593.55
Electricity	12,000.00		7,213.48	4,786.52
Materials & Supplies	500.00		18.08	481.92
Equipment	5,000.00		1,433.64	3,566.36
General Repairs & Equipment	 10,000.00		7,873.51	 2,126.49
Subtotal Sewer	\$ 257,750.00	\$	220,195.16	\$ 37,554.84
TOTAL SANITATION	\$ 595,064.00	\$	568,327.70	\$ 26,736.30
WATER DISTRIBUTION & TREATMENT				
Payroll	66,984.00		73,917.03	(6,933.03)
Payroll Overtime	9,500.00		7,150.12	2,349.88
Telephone & Alarms	5,800.00		5,825.02	(25.02)
Employment Training & Expenses	800.00		1,272.00	(472.00)
Dues, Travel & Conferences	600.00		942.44	(342.44)
Contracted Services	29,005.00		31,127.35	(2,122.35)
Electricity	131,003.00		132,128.54	(1,125.54)
Heating Fuel	17,000.00		21,269.66	(4,269.66)
Materials & Supplies	3,500.00		2,538.94	961.06
Chemicals	52,000.00		45,364.58	6,635.42
Equipment	2,000.00		1,839.93	160.07
Uniforms	900.00		1,421.57	(521.57)
General Repairs & Equipment	40,000.00		15,009.14	24,990.86
U.S.G.S. Monitoring	 8,000.00		7,740.00	 260.00
Subtotal Water	\$ 367,092.00	\$	347,546.32	\$ 19,545.68
TOTAL WATER DIST. & TREATMENT	\$ 367,092.00	\$	347,546.32	\$ 19,545.68

	ı	2019 Budgeted	ı	2019 Expended		(Over) Under Budget
HEALTH & WELFARE				3		
Health Appropriations		103,742.00		103,742.00		-
Subtotal Health Appropriations	\$	103,742.00	\$	103,742.00	\$	-
Welfare						
Rent Assistance		2,380.00		1,614.28		765.72
Food/Medical/Etc.		1,000.00		122.81		877.19
Electricity		1,000.00		30.00		970.00
Heat		1,000.00		145.90		854.10
NHGCAP-Annual Hosting Fee	<u> </u>	120.00		110.25	•	9.75
Subtotal Welfare	\$	5,500.00	\$	2,023.24	\$	3,476.76
TOTAL HEALTH & WELFARE	\$	109,242.00	\$	105,765.24	\$	3,476.76
CULTURE & RECREATION						
Recreation						
Payroll		176,010.00		157,707.65		18,302.35
Payroll-Overtime		500.00		2,683.18		(2,183.18)
Telephone		3,044.00		2,733.49		310.51
Dues, Travel & Conferences		4,225.00		4,946.62		(721.62)
Contracted Services Electricity		31,144.00 14,468.00		31,741.95 12,040.16		(597.95) 2,427.84
Materials & Supplies		11,160.00		13,421.55		(2,261.55)
Fuel - Equipment & Vehicles		8,400.00		7,737.81		662.19
Propane		1,600.00		1,808.89		(208.89)
Equipment		5,650.00		5,466.05		`183.95 [´]
TOL- Parks & Patriotic (Rec)		12,700.00		13,574.12		(874.12)
General Repairs & Equipment		5,000.00		18,979.91		(13,979.91)
Subtotal Recreation	\$	273,901.00	\$	272,841.38	\$	1,059.62
Community Center						
Payroll		79,410.00		81,092.55		(1,682.55)
Payroll-Overtime		200.00		90.72		109.28
Telephone Contracted Services		3,084.00		2,868.68		215.32
Electricity		13,886.00 13,000.00		13,926.58 9,145.33		(40.58) 3,854.67
Heating Fuel		9,000.00		8,240.81		759.19
Materials/Supplies		5,600.00		6,913.74		(1,313.74)
Propane		600.00		841.27		(241.27)
Bldg./Prop Maint.		65,000.00		53,023.99		11,976.01
Subtotal Community Center	\$	189,780.00	\$	176,143.67	\$	13,636.33

		2019 Budgeted		2019 Expended		(Over) Under Budget
CULTURE & RECREATION (Continued)		Daugetea		Lxpended		Dauget
Library						
Payroll		85,671.00		86,631.20		(960.20)
Print Materials		5,300.00		3,769.38		1,530.62
Telephone		1,400.00		1,314.13		85.87
Employee Training & Expenses		1,405.00		800.00		605.00
Building Maintenance		3,000.00		2,806.42		193.58
Speakers & Programs		500.00		45.10		454.90
Contracted Services		10,627.00		9,544.45		1,082.55
Electricity		4,300.00		4,021.78		278.22
Heating Fuel		3,000.00		2,938.31		61.69
Materials/Supplies		2,580.00		2,278.61		301.39
Serials		1,300.00		999.49		300.51
Audio and Visual		1,500.00		1,389.56		110.44
Subtotal Library	\$	120,583.00	\$	116,538.43	\$	4,044.57
Patriotic Purposes		6,725.00		6,650.45		74.55
Subtotal Patriotic Purposes	\$	6,725.00	\$	6,650.45	\$	74.55
TOTAL CULTURE & RECREATION	\$	590,989.00	\$	572,173.93	\$	18,815.07
DEBT SERVICE						
Principal Bonds & Notes		769,236.00		768,993.98		242.02
Interest Bonds & Notes		166,514.00		160,371.11		6,142.89
Interest Tax Anticipation Notes		1.00		-		1.00
SUBTOTAL DEBT SERVICE	\$	935,751.00	\$	929,365.09	\$	6,385.91
Capital Appropriations						
Additional Water Source		75,000.00		19,746.26		55,253.74
Police Dept. Vehicle		46,300.00		46,300.45		(0.45)
Wellness, Health Trust Exp		0.00		468.97		(468.97)
Riverfront Park	_	1,000.00	_	33,620.05		(32,620.05)
Subtotal Capital Appropriations	\$	122,300.00	\$	100,135.73	\$	22,164.27
Capital Reserves		05.000.00		05.000.00		
Revaluation		25,000.00		25,000.00		-
PW Vehicle		107,000.00		107,000.00		-
FD Truck/Equipment		133,000.00		133,000.00		-
Sewer Rehab.		161,000.00		161,000.00		-
Water Rehab.		122,000.00		122,000.00		-
Police Equipment		30,000.00		30,000.00		-
Roads & Streets		257,500.00		257,500.00		-
Library Technology		2,000.00		2,000.00		-
Solid Waste Improvements Kanc Rec Equipment		30,000.00		30,000.00		-
		19,000.00		19,000.00		-
Engineering & Planning Prop/Building Maint		44,000.00 62,000.00		44,000.00 62,000.00		-
Cemetery Expandable Trust Fund		11,069.00		10,000.00		- 1,069.00
Library Building		21,000.00		21,000.00		1,009.00
Cemetery Trust Fund		2,131.00		21,000.00		2,131.00
Village Core		2,131.00		1,000.00		(1,000.00)
Subtotal Capital Reserves	\$	1,026,700.00	\$	1,024,500.00	\$	2,200.00
TOTAL CAPITAL OUTLAY	\$	2,084,751.00	\$	2,054,000.82	\$	30,750.18
SUBTOTAL BUDGET	\$ \$	7,385,645.80	\$	7,082,567.77	\$	303,078.03
TOTAL BUDGET	\$	7,385,645.80	\$ \$	- 7,082,567.77	\$ \$	303,078.03

Town of Lincoln

Minutes of Town Meeting March 12, 2019

The Annual Town Meeting, of the inhabitants of the Town of Lincoln, in the County of Grafton, and State of New Hampshire, qualified to vote in town affairs was held in the Lin-Wood Public School on Tuesday, March 12, 2019. Moderator Robert Wetherell called the meeting to order at 10:00 am. Janet Peltier made a motion to dispense with the reading of the entire warrant until 6:30 o'clock in the evening. Tamra Ham seconded the motion. Vote was in the affirmative — unanimous. Robert declared the polls open. The polls closed at 6pm.

ARTICLE 01: Election of Town Officers

To choose all necessary Town Officers for the year ensuing as follows: Selectmen, Town Clerk, Budget Committee Members, Library Trustee, Cemetery Trustee, Trustee of Trust Funds, Planning Board Members, and Zoning Board Members.

Election results of Article 01:

FOR SELECTMEN - 3 year term

Joseph Chenard – 85 votes Tamra A. Ham – 130 votes

FOR TOWN CLERK - 1 year term

Lisa-jane B. Philbrick – 197 votes

FOR BUDGET COMMITTEE - 1 year term

Write-In - Kelsee Beaudin - 12 votes

FOR BUDGET COMMITTEE - 3 year term

Tracey Schlaefer Brumlik – 155 votes Raymond P. D'Amante – 150 votes Herbert W. Gardner – 152 Write-In – Dennis Ducharme – 14 votes

FOR LIBRARY TRUSTEE - 3 year term

Ivan Strickon – 173 votes Nancy Sweeney – 173 votes

FOR CEMETERY TRUSTEE - 3 year term

Peter F. Govoni - 202 votes

FOR TRUSTEE OF TRUST FUND - 3 year term

Hebert W. Gardner - 181 votes

FOR PLANNING BOARD - 3 year term

Steve Noseworthy – 172 votes James Spanos – 171 votes

FOR ZONING BOARD - 2 year term

Write-In - Jon Ham - 1 vote

FOR ZONING BOARD - 3 year term

Write-In – Paul Beaudin – 2 votes Write-In – Bob Nelson – 2 votes

ARTICLE 02: Planning - Boarding or Rooming House

Are you in favor of the adoption of Amendment No. 1 as proposed by the Planning Board for the Town's Land Use Plan Ordinance to:

1. Amend Article IV, Definitions, by adding a definition for "Boarding or Rooming House" as follows:

"Boarding or Rooming House": A building or premises, other than a hotel, inn, motel, or Bed and Breakfast, where rooms are let which are used primarily for sleeping and toiletry; for not less than three (3) persons and not more than twelve (12) persons (not including the property owner and their immediate family) provided that the house is also occupied as an owner-occupied private residence; not open to transient guests; in contradistinction to hotels and restaurants, which are open to transients. A Boarding or Rooming House is a business use and requires Site Plan Review approval with a conditional use permit.

- 2. Add "Boarding or Rooming House" as a separate category under Article VI District and District Regulations, Section B. District Regulations, Paragraph 2. Land Use Schedule, "Business Uses" Land Use Schedule.
- 3. Amend Section J. to substitute the following paragraph:

Section J. LIMIT ON BOARDING HOUSES.

1. Boarding or Rooming Houses shall be permitted in the Village Center (VC) District, the Rural Residential (RR) District and the General Use (GU)District.

(Full text of proposed amendment is available on file for full review at the Town Clerk's Office prior to March 12, 2019, and at the polling place on voting day.) Recommended by the Planning Board.

Yes 124 - No 79 Article 02 passed

ARTICLE 03: Planning – Required Parking Spaces for Employee Parking

Are you in favor of the adoption of Amendment No. 2 as proposed by the Planning Board for the Town's Land Use Plan Ordinance to add to "Article V General Regulations, Section A. Parking and Off-Street Loading", a Paragraph L. which will state:

L. "In addition to the above requirements, the Town shall require one (1) additional parking space for employee parking for every ten (10) parking spaces required for guests."

(Full text of proposed amendment is available on file for full review at the Town Clerk's Office prior to March 12, 2019, and at the polling place on voting day.) Recommended by the Planning Board.

> Yes 142 - No 66 Article 03 passed

RESULTS OF THE TOWN BUSINESS MEETING MARCH 12, 2019 at 6:30 pm

Moderator Robert Wetherell opened the Annual Town Meeting at 6:32 pm.

Robert welcomed everyone present and was glad those were able to join us and recognize the importance the annual Town meeting. Robert extended the town's appreciation and thanks to the Linwood Public School faculty and staff for accommodating us today. He then reminded all present of the Lincoln-Woodstock Public School District meeting to be held on March 19st, 2018 at the Lin-wood Elementary School multi-purpose room. Voting will be from 2pm until 6pm. The official School Business Meeting will commence at 7 pm.

The pledge of Allegiance was then recited by all.

Moderator Wetherell then continue to reiterate to the voters that they are the decision makers. This is not a public forum it is a legislative body. He encouraged all to ask questions and to comment. Robert then reminded all present that voting can only be done by registered voters.

The Moderator then informed the voters of the rules of order for the town meeting:

- All cellular phones should be turned to silent.
- Each participant will treat every other participant with due respect and courtesy. The moderator will not allow personal attacks or inappropriate language.
- Anyone wishing to address the meeting will use the microphone and first be recognized by the moderator. Speakers will begin by stating his or her name. All other speakers will be considered out of order. I will allow non-voters to speak however please identify yourself as a non-voter. While allow to speak, you are forbidden from voting.
- The initial presentations on Articles will be limited to ten minutes, all speakers in debate will be limited to three minutes both will include a one minute warning at one minute. (Time to be determined by moderator.) All new speakers who desire to speak will be giving a chance to do so before one is given a second opportunity on the same issue.
- Each Article needs a motion and a second in order to discuss it.
- Only one amendment to a motion will be allowed on the floor at any one time. No amendment

to an amendment will be allowed; such proposals will be dealt with as subsequent amendments after the first amendment has been voted upon. All amendments will be submitted in writing to the moderator. The subject of the original article must be addressed in the amendment and it cannot be a negative amendment.

- The moderator can be overruled by majority of the meeting.
- State statutes do govern legal procedures not listed here.

ARTICLE 04: Fire Dept Per Diem Wages/Equipment

To see if the town will vote to raise and appropriate the sum of one hundred thirty-four thousand two hundred dollars (\$134,200) for the purpose of Fire Department per diem wages and equipment. The Selectman and Budget Committee recommend this appropriation.

Motion made by Tamra Ham and seconded by OJ Robinson to open for discussion.

Paul Beaudin presented petition dated March 12, 2019 "The petitioners listed below request a secret ballot vote in accordance with RSA 40:4-a on Article 4 Fire Dept. Per Diem Wages/Equipment."

40:4-a Secret Ballot -

I. (a) At any meeting of a town with a population of more than 500, 5 voters who are present may make a request in writing prior to a vote by voice vote or division vote that the vote be taken by secret written ballot. Upon receiving such a request, the moderator shall conduct the vote by secret "yes-no" ballot.

Peter Moore made a motion to amend from \$134,200 to 92,400 Seconded by David Rodgers

After lengthy discussion and as amended Article 04 was voted on by secret ballot

Article 04 failed

YES 41 – NO 56

ARTICLE 05: Additional Water Sources

To see if the town will vote to raise and appropriate the sum of seventy-five thousand dollars (\$75,000) for the purpose of exploring additional water sources. The Selectmen and Budget Committee recommend this appropriation.

A motion was made by Paul Beaudin and seconded by OJ Robinson to amend Article #05 as follows: "To see if the town will vote to raise and appropriate the sum of \$75,000 (Seventy-five thousand dollars) for the purpose of exploring additional water sources and infrastructure".

To amend Article 05 passed by voice vote unanimously

Motion made by: OJ Robinson Seconded by: Tamra Ham

With some discussion and opposition Article 05 passed by voice vote

ARTICLE 06: Operating Budget

To see if the Town will vote to raise and appropriate the Budget Committees recommended sum of six million two hundred thirty-six thousand six hundred forty-six dollars (\$6,236,646) for the purposes of General Government; Public Safety; Highways; Sanitation; Water Treatment; Health, Welfare, Culture and Recreation; and Long and Short Term Debt including Interest, for the ensuing year, exclusive of all special and individual warrant articles. The Budget Committee and Selectmen recommend this appropriation. (Majority vote required)

Motion made by: Tamra Ham
Seconded by: Paula Strickon
With some discussion Article 06 passed by voice vote unanimously

A motion was made by Tamra Ham and Seconded by OJ Robinson to restrict Articles 04, 05 & 06 Motion passed by voice vote unanimously

ARTICLE 07: CR-Engineering & Planning

To see if the Town will vote to raise and appropriate forty-four thousand dollars (\$44,000) to be placed in the Engineering & Planning Capital Reserve Fund (created in 1997). The Selectmen and Budget Committee recommend this appropriation.

Motion made by: Jane Ludwig
Seconded by: Tamra Ham
Article 07 passed by voice vote unanimously

ARTICLE 08: CR-Public Works Vehicle & Equipment

To see if the Town will vote to raise and appropriate One hundred seven thousand dollars (\$107,000) to be placed in the Public Works Vehicle and Equipment Capital Reserve Fund (created in 1990, amended in 2008.) The Selectmen and Budget Committee recommend this appropriation.

Motion made by: Joe Bossie Seconded by: Tamra Ham Article 08 passed by voice vote unanimously

ARTICLE 09: CR-Revaluation

To see if the Town will vote to raise and appropriate twenty-five thousand dollars (\$25,000) to be placed in the Revaluation Capital Reserve Fund (created in 1984, amended in 2008.) The Selectmen and Budget Committee recommend this appropriation.

Motion made by: Tamra Ham
Seconded by: OJ Robinson
Article 09 passed by voice vote unanimously

ARTICLE 10: CR-Police Department Equipment

To see if the Town will vote to raise and appropriate thirty thousand dollars (\$30,000) to be placed in the Police Department Equipment Capital Reserve Fund (created in 1995.) The Selectmen and Budget Committee recommend this appropriation.

Motion made by: Paula Strickon Seconded by: Tamra Ham Article 10 passed by voice vote unanimously

ARTICLE 11: CR-Sewer System Rehabilitation

To see if the Town will vote to raise and appropriate one hundred sixty-one thousand dollars (\$161,000) to be placed in the Sewer System Rehabilitation Capital Reserve Fund (created in 1995). The Selectmen and Budget Committee recommend this appropriation.

Motion made by: Joe Bossie
Seconded by: Paula Strickon
Article 11 passed by voice vote unanimously

ARTICLE 12: CR-Water System Rehabilitation

To see if the Town will vote to raise and appropriate one hundred twenty-two thousand dollars (\$122,000) to be placed in the Water System Rehabilitation Capital Reserve Fund (created in 1995). The Selectmen and Budget Committee recommend this appropriation.

Motion made by: Tamra Ham
Seconded by: OJ Robinson
Article 12 passed by voice vote unanimously

ARTICLE 13: CR-Roads & Streets Reconstruction

To see if the Town will vote to raise and appropriate two hundred fifty-seven thousand five hundred dollars (\$257,500) to be placed in the Road and Street Reconstruction Capital Reserve Fund (created in 1994). The Selectmen and Budget Committee recommend this appropriation.

Motion made by: Tamra Ham Seconded by: Jayne Ludwig

Article 13 passed by voice vote unanimously

ARTICLE 14: CR-Kanc Rec Area Equipment

To see if the Town will vote to raise and appropriate nineteen thousand dollars (\$19,000) to be placed in the Kancamagus Recreational Area Equipment Capital Reserve Fund (created in 2005). The Selectmen and Budget Committee recommend this appropriation.

Motion made by: Paula Strickon
Seconded by: Tamra Ham
Article 14 passed by voice vote unanimously

ARTICLE 15: CR-Cemetery Maintenance Expendable Trust

To see if the Town will vote to raise and appropriate ten thousand dollars (\$10,000) to be placed in the Town Cemetery Maintenance Expendable Trust Fund (created in 2006). The Selectmen and Budget Committee recommend this appropriation.

Motion made by: Joe Bossie Seconded by: Ivan Strickon Article 15 passed by voice vote unanimously

ARTICLE 16: CR-Property & Building Maintenance

To see if the Town will vote to raise and appropriate sixty-two thousand dollars (\$62,000) to be placed in the Property and Building Maintenance Expendable Trust (created in 2007). The Selectmen and Budget Committee recommend this appropriation.

Motion made by: Tamra Ham
Seconded by: OJ Robinson
Article 16 passed by voice vote unanimously

ARTICLE 17: CR-Fire Truck & Equipment

To see if the Town will vote to raise and appropriate one hundred thirty-three thousand dollars (\$133,000) to be placed in the Fire Truck and Equipment Capital Reserve Fund (created in 1989.) The Selectmen and Budget Committee recommend this appropriation.

Motion made by: Tamra ham Seconded by: OJ Robinson Article 17 passed by voice vote unanimously



ARTICLE 18: CR-Library Technology

To see if the Town will vote to raise and appropriate two thousand dollars (\$2,000) to be placed in the Library Technology Capital Reserve Fund (created in 1997). The Selectmen and Budget Committee recommend this appropriation.

Motion made by: Paula Strickon Seconded by: Ivan Strickon Article 18 passed by voice vote unanimously

ARTICLE 19: CR-Library Building

To see if the Town will vote to raise and appropriate twenty-one thousand dollars (\$21,000) to be placed in the Library Building Capital Reserve Fund (created in 1991). The Selectmen and Budget Committee recommend this appropriation.

Motion made by: Joe Bossie Seconded by: Ivan Strickon Article 19 passed by voice vote unanimously

ARTICLE 20: CR-Solid Waste

To see if the Town will vote to raise and appropriate thirty thousand dollars (\$30,000) to be placed in the Solid Waste Facility Improvements Capital Reserve Fund (created 1999). The Selectmen and Budget Committee recommend this appropriation.

Motion made by: Tamra Ham
Seconded by: OJ Robinson
Article 20 passed by voice vote unanimously

ARTICLE 21: CR-Cemetery Expendable Trust Fund

To see if the Town will vote to raise and appropriate one thousand sixty-nine dollars (\$1,069) to be placed in the Town Cemetery Expendable trust Fund (created in 2006). Said sum to come from 2018 unassigned fund balance. This represents the amount paid to the Town for the sale of cemetery lots during Fiscal Year 2018. No amount to be raised from taxation. The Selectman and Budget Committee recommend this appropriation.

Motion made by: Herbert Gardner
Seconded by: Tamra Ham
Article 21 passed by voice vote unanimously

ARTICLE 22: CR-Cemetery Trust Fund

To see if the Town will vote to raise and appropriate two thousand one hundred thirty-one dollars (\$2,131) to be placed in the Town Cemetery Trust Fund (created not known). Said sum to come from 2018 unassigned fund balance. This represents the amount paid to the Town for the sale of cemetery lots during Fiscal Year 2018. No amount to be raised from taxation. The Selectman and Budget Committee recommend this appropriation.

Motion made by: Herbert Gardner
Seconded by: Ivan Strickon
With some discussion Article 22 passed by voice vote unanimously

ARTICLE 23: CR-Village Center & Riverfront Park

To see if the town will vote to raise and appropriate the sum of one thousand dollars (\$1,000) to be placed in the Village Center & Riverfront Park Capital Reserve Fund (created in 2008) This sum to come from 2018 unassigned fund balance. This represents the amount paid to the Town from Daniel Dunfey Advised Fund Grant to be used for the Lin-Wood skate park. No amount to be raised from taxation. The Selectman and Budget Committee recommend this appropriation.

Motion made by: Herbert Gardner Seconded by: Tamra Ham Article 23 passed by voice vote unanimously

ARTICLE 24: Highway Block Grant Program

To see if the Town will vote to raise and appropriate thirty thousand dollars (\$30,000) for purposes allowed under the State of New Hampshire Highway Block Grant Program. This appropriation is to be offset by revenue from the State of New Hampshire Highway Block Grant Program to the extent that it is available. The Selectmen and Budget Committee recommend this appropriation.

Motion made by: Herbert Gardner
Seconded by: Tamra Ham
Article 24 passed by voice vote unanimously

ARTICLE 25: Purchase Police Cruiser

To see if the town will vote to raise and appropriate the sum of forty-six thousand three hundred dollars (\$46,300) for the purpose of purchasing a replacement cruiser. The Selectmen and Budget Committee recommend this appropriation.

Motion made by: Joe Bossie Seconded by: Herbert Gardner With some discussion Article 25 passed by voice vote unanimously

ARTICLE 26: Tax Impact

Shall the Town vote to adopt the provisions of RSA 32:5 V-b, to require that the annual budget and all special warrant articles having a tax impact, as determined by the governing body shall contain a notation stating the estimated tax impact of the article.

Motion made by: Paul Beaudin Seconded by: Paula Strickon Article 26 passed by voice vote unanimously

ARTICLE 27: Authorizing Trust Funds to Compensate for Management

To see if the town will vote, pursuant to NH RSA 35:9-a-II, to authorize the Trustees of Trust Funds to pay for Capital reserve fund investment management services, and any other expenses incurred, from capital reserve finds income. No vote by the town to rescind such authority shall occur within five years of the original adoption of this article.

Motion made by: OJ Robinson
Seconded by: Tamra ham
Article 27 passed by voice vote unanimously

ARTICLE 28: Transact any other business

To transact any other business that may legally come before the meeting.

Taylor Beaudin asked if the Town was going to put out to bid for the completion of West Street. The Selectmen and Town Manager responded that due to litigation they did not have an answer for him at this time.

OJ Robinson made a motion to dissolve the 2019 Town Meeting Seconded by: Tamra Ham The Lincoln Town Meeting dissolved at 8:12 pm.

I hereby certify that the above return of the annual Lincoln town Meeting of March 12, 2019 is true and correct to the best of my knowledge.

Respectfully submitted,

All Jane B. Philbeich

Lisa Philbrick, Town Clerk

Warrant and Budget



Town of
Lincoln, New Hampshire
Annual Town Meeting
2020



Lincoln

To the inhabitants of the Town of Lincoln in the County of Grafton in the state of New Hampshire who are qualified to vote in Town affairs: You are hereby notified to meet at the Lin-Wood Public School, in said Lincoln on Tuesday, the tenth (10) day of March, 2020 at 10:00 AM until 6:00 PM for the casting of ballots: and at 6:30 PM on the same day to act upon the following articles: (The polls will not close earlier than 6:00 PM)

ARTICLES ONE (1) AND TWO (2) WILL APPEAR ON THE OFFICAL BALLOT AND WILL BE VOTED ON FROM 10:00 AM TO 6:00 PM. ARTICLE THREE (3) THROUGH THIRTY-THREE (33) WILL BE TAKEN UP DURING THE BUSINESS MEETING BEGINNING AT 6:30 PM.

GOVERNING BODY CERTIFICATION

We certify and attest that on or before February 24, 2020, a true and attested copy of this document was posted at the place of meeting and at Town Hall, Lincoln Post Office, Town of Lincoln Library, Town of Lincoln Website and the original was delivered to the Town Clerk.

1

Name	Position	Signature
OJ Robinson	Selectmen-Chairman	1 211/21
Tamra Ham	Selectmen	la sico cut au
Jayne Ludwig	Selectmen	Jango Ludwing
		,
, , , , , , , , , , , , , , , , , , ,		\$20000851000 * Capute 41+19,46.



Article 01 Election of Town Officers

To choose all necessary Town Officers for the year ensuing as follows: Selectman, Budget Committee Members, Library Trustee, Cemetery Trustee, Trustee of Trust Funds, Zoning Board, Town Clerk, Moderator and Treasurer.

Yes No

Article 02 Amendment to Land Use Plan

Article 02 Planning - Boarding or Rooming House

Are you in favor of the adoption of Amendment No. 1 as proposed by the Planning Board of the Town's Land Use Plan Ordinance to:

- 1. Amend Article IV, Definitions of "Boarding or Rooming House" as follows:
- "Boarding or Rooming House": A building or premises, other than a hotel, inn, motel, or Bed and Breakfast, where rooms are let which are used primarily for sleeping and toiletry; for not more than twelve (12) persons (not including the property owner and their immediate family) provided that the house is also occupied as an owner-occupied private residence; not open to transient guests; in contradistinction to hotel, inn, motel, or Bed and Breakfast, which are open to transients. The owner-occupied provision shall not apply in the General Use (GU) District. A Boarding or Rooming House is a business use and requires Site Plan Review approval with a conditional use permit.
- 2. Amend Article V General Regulations, Section A, paragraph 1, Parking and Off-Street Loading, subparagraph c pertaining to parking for "Boarding or Rooming House" as follows: Section A. PARKING AND OFF-STREET LOADING. Adequate off-street parking facilities (municipal parking facilities excluded) for employees as well as customers and off-street loading facilities shall be provided whenever a new use is established or any existing use is enlarged in accordance with the following specifications:
- 1. All proposed new construction shall provide for adequate off-street parking spaces in accordance with the following standards, subject to modification by the approval of a special exception pursuant to Article V, Section A,3. A single parking space is defined as being one hundred seventy (170) square feet in area and having additional adequate area for maneuvering. c. Hotel, Motel, Tourist Accommodation, Lodging Unit, Boarding or Rooming House one (1) space for each unit.

Recommended by the Planning Board.

Yes	1	No
-----	---	----

Article 03 Bond-Additional Funding Levee

To see if the Town will vote to raise and appropriate the sum of three hundred eleven thousand dollars (\$311,000) for additional funds needed to complete the project to rebuild the East Branch Pemigewasset River Granite Block Levee that was approved at the 2016 and 2018 town meetings, and to authorize the issuance of not more than three hundred eleven thousand dollars (\$311,000) of bonds or notes in accordance with the provisions of the Municipal Finance Act (RSA 33); to authorize the selectmen to issue, negotiate, sell and deliver such bonds or notes and to determine the rate and interests thereon and the maturity and other terms thereof; to authorize the Selectmen to apply for, obtain and accept federal, state or other aid, if any, which may be available for said project and to comply with all laws applicable to said project; to authorize the Selectmen to take any other action or to pass any other vote relative thereto. And further, to raise and appropriate the sum of seventy three thousand eight hundred twelve dollars (\$73,812) for the first year's bond payment. This appropriation is not included in the operating budget. The Selectmen and the Budget Committee recommend this appropriation. (2/3 ballot vote required) Tax Impact: 5 Year Bond \$.09/per thousand.



Article 04 **Bond-Purchase Parcel of Land**

To see if the Town will vote to raise and appropriate the sum of five hundred seventeen thousand five hundred dollars (\$517,500) for purchase of the parcel of land known as Tax Map 114, Lot 049 and to authorize the issuance of not more than five hundred seventeen thousand five hundred dollars (\$517,500) of bonds or notes in accordance with the provisions of the Municipal Finance Act (RSA 33); to authorize the Selectmen to issue, negotiate, sell and deliver such bonds or notes and to determine the rate and interests thereon and the maturity and other terms thereof to

	authorize the Selectmen to apply for, obtain and accept federal may be available for said project and to comply with all laws ap the Selectmen to take any other action or to pass any other vot raise and appropriate the sum of seventy thousand three hundr first year bond payment. This appropriation is not included in the Selectmen and the Budget Committee recommend this appropriate Impact: 10 Year Bond \$.08/per thousand.	plicable to said perelative thereto ed fifty two dolla ne operating bud	project; to authorize And further, to rs (\$70,352) for the get. The
		Yes	No
Article 05	Purchase of Self Contained Breathing Apparatus		
	To see if the Town will vote to raise and appropriate the sum of dollars (\$190,000) for the purchase of a Self Contained Breathin Department with one hundred ninety thousand dollars (\$190,00 Grant, AFG (Assistance to Firefighters Grant) with no additional The Selectmen and the Budget Committee recommend this apprequired.) Tax Impact: None - Offset by Grant Funding. If Grant not awarded, no expenditures will be made.	ng Apparatus for 0) to be received funding to come	the Fire I from a FEMA e from taxation.
		Yes	No
Article 06	Construction of Water Tank on US Forest Service		
	To see if the Town will vote to raise and appropriate the sum of the design, permitting, construction and other costs related to the US Forest Service land in the area of Boyce Brook with five hun to be received from Northern Border Regional Commission (NB funding to come from the existing Water Tap Fee Fund - four hur (\$450,000) and the Water System Rehabilitation Capital Reserv (\$50,000) and no additional funding to come from taxation. The Committee approve this appropriation. (Majority vote required.) Water Grant. If Grant not awarded, no expenditures will be made	e construction of dred thousand d RC) Grant with a undred fifty thous to Fund - fifty-tho Selectmen and Tax Impact: No	f a water tank on ollars (\$500,000) dditional matching and dollars usand dollars the Budget
		Yes	No
Article 07	Convey the Town Owned Land on Arthur Salem Way	,	
	"To see if the Board of Selectman will convey the town owned la Lincoln Industrial Park known as lot #4 to O'Connell Builders LL Submitted by petition.	and on Arthur Sa C."	lem Way, in the
. • • • • •		Yes	No

Article 08 Oper	rating Budg	et
-----------------	-------------	----

To see if the Town will vote to raise and appropriate the Budget Committee's recommended sum

	of six million six hundred twenty-nine thousand three hundred seventhe purposes of General Government; Public Safety; Highways; St. Health, Welfare, Culture and Recreation; and Long and Short Terrensuing year, exclusive of all special and individual warrant article Committee recommend this appropriation. (Majority vote required. \$7.80/per thousand; Revenue = \$1.77/per thousand; Net Tax Impa	anitation; Wat n Debt includi s. The Selectr) Tax Impact:	er Treatment; ng Interest, for the nen and Budget Appropriations =
		Yes	No
Article 09	Police Department - Collective Bargaining Agreemen		
	To see if the Town will vote to approve the cost items included in tagreement reached between the Board of Selectmen and the Interest Teamsters, Local #633, which calls for the following increases in scurrent staffing level: Fiscal Year (or portion thereof) Estimated Increase per fiscal year 2020 \$ 20,397 (9 months) 2021 \$ 32,639 2022 \$ 40,133 2023 \$ 13,032 (3 months) And further to raise and appropriate the sum of twenty thousand the dollars (\$20,397) for the current fiscal year, such sum representing to the increase in salaries and benefits required by the new agreed paid at current staffing levels in accordance with the most recent of This appropriation is not included in the operating budget. The Bo Committee recommend this appropriation. (Majority vote required thousand.	rnational Broth alaries and be aree hundred r the additional ment over those ollective barga ard of Selectin	nerhood of enefits at the ninety-seven al costs attributable se that would be aining agreement. nen and Budget
		Yes	No
Article 10	Collective Bargaining: Special Meeting		
	Shall the town, if Warrant Article #09 is defeated, authorize the gomeeting, at its option, to address Warrant Article #09 cost items or		
		Yes	No
Article 11	CR-Engineering & Planning		
	To see if the Town will vote to raise and appropriate twenty-five the placed in the Engineering & Planning Capital Reserve Fund (creat and Budget Committee recommend this appropriation. Tax Impact	ed in 1997). T	The Selectmen
		Yes	No



Article 12	CR-Public Works Vehicle & Equipment		made .
	To see if the Town will vote to raise and appropriate one hundred (\$158,000) to be placed in the Public Works Vehicle and Equipm (created in 1990, amended in 2008.) The Selectmen and Budget appropriation. Tax Impact: \$.19/per thousand.	ent Capital Res	erve Fund
		Yes	No
Article 13	CR-Revaluation		
	To see if the Town will vote to raise and appropriate twenty five the placed in the Revaluation Capital Reserve Fund (created in 1984 Selectmen and Budget Committee recommend this appropriation thousand.	, amended in 2	008.) The
		Yes	No
Article 14	CR-Police Department Equipment		
	To see if the Town will vote to raise and appropriate fifty-five thou placed in the Police Department Equipment Capital Reserve Fun Selectmen and Budget Committee recommend this appropriation thousand.	d (created in 19	95.) The
		Yes	No
Article 15	CR-Sewer System Rehabilitation		
	To see if the Town will vote to raise and appropriate two hundred (\$277,000) to be placed in the Sewer System Rehabilitation Capi 1995). The Selectmen and Budget Committee recommend this a \$.33/per thousand.	tal Reserve Fur	nd (created in
		Yes	No
Article 16	CR-Water System Rehabilitation		
	To see if the Town will vote to raise and appropriate one hundred (\$170,000) to be placed in the Water System Rehabilitation Capit 1995). The Selectmen and Budget Committee recommend this a \$.20/per thousand.	al Reserve Fun	d (created in
		Yes	No



Article 17	CR-Roads & Streets Reconstruction		
	To see if the Town will vote to raise and appropriate one hundre (\$169,000) to be placed in the Road and Street Reconstruction 1994). The Selectmen and Budget Committee recommend this \$.20/per thousand.	Capital Reserve	Fund (created in
		Yes	No
Article 18	CR-Kanc Rec Area Equipment		
	To see if the Town will vote to raise and appropriate forty-six the placed in the Kancamagus Recreational Area Equipment Capita 2005). The Selectmen and Budget Committee recommend this a thousand.	I Reserve Fund	(created in
		Yes	No
Article 19	CR-Cemetery Maintenance Expendable Trust		
	To see if the Town will vote to raise and appropriate ten thousar the Town Cemetery Maintenance Expendable Trust Fund (creat Budget Committee recommend this appropriation. Tax Impact:	ed in 2006). The	Selectmen and
		Yes	No
Article 20	CR-Property & Building Maintenance		
	To see if the Town will vote to raise and appropriate seventy-nir (\$79,400) to be placed in the Property and Building Maintenance 2007). The Selectmen and Budget Committee recommend this \$.09/per thousand.	e Expendable Tr	ust (created in
		Yes	No
Article 21	CR-Fire Truck & Equipment		
	To see if the Town will vote to raise and appropriate twenty thou placed in the Fire Truck and Equipment Capital Reserve Fund (and Budget Committee recommend this appropriation. Tax Impa	created in 1989)	The Selectmen
	*	Yes	No



Article 22	CR-Library Technology		
	To see if the Town will vote to raise and appropriate two thousand the Library Technology Capital Reserve Fund (created in 1997). T Committee recommend this appropriation. Tax Impact: \$.002/pe	he Selectmen a) to be placed in and Budget
		Yes	No
Article 23	CR-Library Building		
	To see if the Town will vote to raise and appropriate fourteen thous placed in the Library Building Capital Reserve Fund (created in 19 Committee recommend this appropriation. Tax Impact: \$.02/per to	91). The Selecti	4,000) to be men and Budget
		Yes	No
Article 24	CR-Solid Waste		
	To see if the Town will vote to raise and appropriate fifteen thousar placed in the Solid Waste Facility Improvements Capital Reserve F Selectmen and Budget Committee recommend this appropriation. thousand.	und (created 19	999). The
		Yes	No
Article 25	CR-Cemetery Expendable Trust Fund		1014 ·
	or our tory and portained in a contract and		
	To see if the Town will vote to raise and appropriate nine hundred a placed in the Town Cemetery Expendable Trust Fund (created in 2 2019 unassigned fund balance. This represents the amount paid to cemetery lots during Fiscal Year 2019. No amount to be raised from Budget Committee recommend this appropriation.	006). Said sum the Town for the	to come from
	To see if the Town will vote to raise and appropriate nine hundred in placed in the Town Cemetery Expendable Trust Fund (created in 2 2019 unassigned fund balance. This represents the amount paid to cemetery lots during Fiscal Year 2019. No amount to be raised from	006). Said sum the Town for the	to come from
Article 26	To see if the Town will vote to raise and appropriate nine hundred in placed in the Town Cemetery Expendable Trust Fund (created in 2 2019 unassigned fund balance. This represents the amount paid to cemetery lots during Fiscal Year 2019. No amount to be raised from	006). Said sum the Town for the m taxation. The	to come from ne sale of Selectmen and
	To see if the Town will vote to raise and appropriate nine hundred placed in the Town Cemetery Expendable Trust Fund (created in 2 2019 unassigned fund balance. This represents the amount paid to cemetery lots during Fiscal Year 2019. No amount to be raised from Budget Committee recommend this appropriation.	eight hundred said to the Town.	to come from ne sale of Selectmen and No ixty-five dollars is sum to come for the sale of



Article 27	Highway Block Grant Program		
	To see if the Town will vote to raise and appropriate thirty thousa allowed under the State of New Hampshire Highway Block Grant be offset by revenue from the State of New Hampshire Highway I extent that it is available. The Selectmen and Budget Committee	Program. This Block Grant Pro	appropriation is to ogram to the
		Yes	No
Article 28	Purchase Police Cruiser		
	To see if the Town will vote to raise and appropriate the sum of for dollars (\$46,300) for the purpose of purchasing a replacement cru Budget Committee recommend this appropriation. Tax Impact: \$	iser. The Sele	ctmen and
		Yes	No
Article 29	To authorize a five (5) year lease with White Mtn		
	To see if the Town will vote to authorize the Board of Selectmen to White Mountain Snow Mobile Club to rent municipal property during use such as the land and buildings described as Tax Map 105, Lobetween 431 US Route 3 and 435 US Route 3) as required by RS ratification of the legislative body of the Town. Recommended by	ng periods not ot 020 (located SA 41:11-a with	needed for public on US Route 3 out further vote or
		Yes	No
Article 30	To allow Sports Book Retail Locations in Town		
	To see if the Town will vote to allow the operation of Sports Book of Lincoln. No recommendation.	Retail locations	s within the Town
		Yes	No
Article 31	Authorize Community Choice Aggregation		
	To see if the Town will vote to authorize the Board of Selectmen to Choice Aggregations "CCA" program and contract for electricity s 53-E:108 and through CCA offer residents and businesses a posselectricity rates and from different sources than those offered by N (Majority Vote Required). No recommendation.	upply as author sible opportunit	ized under RSA y for lower
		Yes	No



Article 32	Funds Received From Sale of Cemetery Lots		
	To see if the Town will vote pursuant to RSA 289:2 cemetery lots shall be deposited with the trustees Recommended by the Selectmen.	?-a, to allow all funds received of trust fund.	from such sale of
		Yes	No
Article 33	Transact any other business		MARKET .
	To transact any other business that may legally co	me before the meeting.	
		Yes	No

New Hampshire

Revenue Administration Department of

2020

MS-737

Proposed Budget

Lincoln

For the period beginning January 1, 2020 and ending December 31, 2020

Form Due Date: 20 Days after the Annual Meeting This form was posted with the warrant on: 126 may 18

Under penalties of perjury, I declare that I have examined the information contained in this form and to the best **BUDGET COMMITTEE CERTIFICATION**



This form must be signed, scanned, and uploaded to the Municipal Tax Rate Setting Portal: https://www.proptax.org/

NH DRA Municipal and Property Division http://www.revenue.nh.gov/mun-prop/ For assistance please contact: (603) 230-5090





Revenue Administration New Hampshire Department of

Account	Purpose	Article	Actual Expenditures for period ending 12/31/2019	Appropriations for period ending 12/31/2019	Selectmen's Selectmen's Committee's Committee's Appropriations for App	Selectmen's ppropriations for A period ending 12/31/2020 tot Recommended)	Committee's Committee's Appropriations for A period ending 12/31/2020 (Recommended)	Committee's Committee's ropriations for Appropriations for Appropriations for 12/31/2020 (Recommended) (Not Recommended)
General Government	ırment	alekyrevijeniski majamini najamini en emerijete i re	Takangan manahatan manahat					
0000-0000	Collective Bargaining		\$0	\$0	\$0	8	\$0	\$0
4130-4139	Executive	80	\$457,815	\$493,731	\$531,791	\$0	\$531,791	\$0
4140-4149	Election, Registration, and Vital Statistics	80	\$2,507	\$2,550	\$9,775	\$0	\$9,775	\$0
4150-4151	Financial Administration		\$0	80	\$0	\$0	\$0	0\$
4152	Revaluation of Property		\$0	0\$	0\$	\$0	80	\$0
4153	Legal Expense	80	\$252,732	\$160,000	\$200,000	\$0	\$200,000	\$0
4155-4159	Personnel Administration	08	\$865,005	\$982,429	\$1,069,738	\$0	\$1,069,738	0\$
4191-4193	Planning and Zoning	80	\$102,006	\$112,511	\$130,636	\$0	\$130,636	\$0
4194	General Government Buildings	08	\$59,119	\$60,862	\$84,866	\$0	\$84,866	\$0
4195	Cemeteries	80	\$15,363	\$21,200	\$27,209	\$0	\$27,209	\$0
4196	Insurance	80	\$89,938	\$113,715	\$113,756	\$0	\$113,756	\$0
4197	Advertising and Regional Association		0\$	0\$	0\$	\$0	\$0	\$0
4199	Other General Government	April - delay managan Vyrama day a day y	\$0	0\$	0\$	\$0	\$0	\$0
Walterschilder werdere for the	General Covernment Subtotal	<u> </u>	\$4 844 485	\$1 946 998	\$2 167 771	05	\$2.167.771	OŞ.

Public Safety					
4210-4214 Police	80	\$1,058,000 \$1,139,205 \$1,236,899	\$1,139,205	\$1,236,895	8
	tiginin ministratus viennamenteen elemente de meter et de de ministratus en en en de de de de de de de de de d	The same of the sa			

4210-4214 Police	Police	80	\$1,058,000	\$1,139,205	\$1,236,895	\$0	\$1,236,895	\$0
4215-4219	4215-4219 Ambulance	والمراسسة والمراسة والمراسسة والمراسة والمراسسة والمراسة والمراسسة	\$0	\$0	\$0	\$0	80	\$0
4220-4229	Fire	80	\$138,022	\$163,157	\$187,481	\$0	\$187,481	\$0
4240-4249	4240-4249 Building Inspection		\$0	\$0	\$0	\$0	\$0	\$
4290-4298	Emergency Management	80	\$5,786	\$9,220	\$9,220	\$0	\$9,220	\$0
4299	Other (Including Communications)		\$0	\$0	\$0	\$0	\$0	\$0
	Public Safety Subtotal	btotal	\$1.201.808	\$1.311.582	\$1,433,596	\$0	\$1,433,596	\$0

on Center	Airport Ope
Airport/Aviation Center	4301-4309

rport/Aviation Center	on Center						
301-4309	301-4309 Airport Operations	\$0	\$0	\$0	\$0	\$0	\$0
	Airport/Aviation Center Subtotal	20	\$0	\$0	\$0	\$0	\$0



Highways and Streets

New Hampshire Department of Revenue Administration

4311	Administration		\$0	\$0	\$0	\$	0\$	\$0
4312	Highways and Streets	80	\$341,042	\$334,928	\$346,318	\$0	\$346,318	80
4313	Bridges		\$0	\$0	\$0	\$0	\$0	\$0
4316	Street Lighting	80	\$47,417	\$45,000	\$48,000	\$0	\$48,000	\$0
4319	Other		\$0	\$0	\$0	\$0	\$0	\$0
Sanitation	Highways and Streets Subtotal		\$388,459	\$379,928	\$394,318	0\$	\$394,318	0\$
4321	Administration		0\$	\$0	\$0	\$0	\$0	\$0
4323	Solid Waste Collection		0\$	\$0	0\$	\$0	\$0	\$0
4324	Solid Waste Disposal	80	\$348,133	\$337,314	\$350,974	\$0	\$350,974	\$0
4325	Solid Waste Cleanup		\$0	\$0	80	\$0	\$0	\$0
4326-4329	Sewage Collection, Disposal and Other	80	\$220,195	\$257,750	\$260,682	\$0	\$260,682	\$0
	Sanitation Subtotal		\$568,328	\$595,064	\$611,656	\$0	\$611,656	0\$
Water Distril	Water Distribution and Treatment							
4331	Administration		\$0	0\$	\$0	\$0	\$0	\$0
4332	Water Services		\$0	\$0	\$0	\$0	\$0	\$0
4335-4339	Water Treatment, Conservation and Other	80	\$347,546	\$367,092	\$416,376	\$0	\$416,376	\$0
Electric	Water Distribution and Treatment Subtotal		\$347,546	\$367,092	\$416,376	0 \$	\$416,376	0\$
4351-4352	Administration and Generation		0\$	\$0	\$0	\$0	\$0	\$0
4353	Purchase Costs		0\$	\$0	\$0	\$0	\$0	\$0
4354	Electric Equipment Maintenance		\$0	\$0	\$0	\$0	\$0	0\$
4359	Other Electric Costs		\$0	\$0	0\$	\$0	\$0	\$0
	Electric Subtotal		\$0	\$0	\$0	\$0	\$0	\$0



Revenue Administration **New Hampshire** Department of

4414 Peel Control S100,742 \$100,742 \$100,742 \$100,742 \$100,742 \$100,742 \$100,742 \$100,742 \$100,742 \$100,742 \$100,742 \$100,742 \$100,742 \$100,742 \$100,742 \$100,742 \$100,742 \$100,742 \$100,723 \$100,238 </th <th>4411</th> <th>Administration</th> <th></th> <th>0\$</th> <th>\$0</th> <th>\$0</th> <th>\$0</th> <th>\$0</th> <th>\$0</th>	4411	Administration		0\$	\$0	\$0	\$0	\$0	\$0
genotes, Hospitals, and Other 06 \$103,742 \$109,7	4414	Pest Control		\$0	\$0	\$0	\$0	\$0	\$0
Health Subtodal \$103,742 \$109,742 \$109,238 \$6 \$6 \$6 \$6 \$6 \$6 \$6 \$6 \$6 \$6 \$6 \$6 \$6	4415-4419	Health Agencies, Hospitals, and Other	90	\$103,742	\$103,742	\$109,238	\$0	\$109,238	\$0
ration and Direct Assistance 08 \$2,023 \$5,500 \$6,700 \$0 summerical Welfare Payments 80 \$0 \$0 \$0 \$0 suppressible and Other Subtoctal \$2,023 \$5,500 \$6,700 \$0 suppressible and Accreation 80 \$116,538 \$120,583 \$139,808 \$0 Culture and Recreation Subtoctal \$0 \$6,725 \$17,100 \$0 subpressible and Purchasing of Natural \$0 \$0 \$0 suppressible and Purchasing of Natural \$0 \$0 \$0 suppressible and Purchasing of Natural \$0 \$0 subpressible and Purchasing of Natural \$0 subpressible and Notes - Principal \$0 subpressible and Notes - Principal \$0 subpressible and Notes - Interest \$0 subpressible and Notes - Intere		Health Subtotal	in the mercentage.	\$103,742	\$103,742	\$109,238	0\$	\$109,238	0\$
Secretation and Ottect Assistance OS Secretation OS OS OS	Nelfare			The second secon	C C L L E	00100	6	96	6
Payments and Other \$0	4441-4442	Administration and Direct Assistance	80	\$2,023	95,500	\$6,700	Ç,	40,700	De l
Seyments and Other \$0 \$0 \$0 Veyments and Other Welfare Subtotal \$2,023 \$5,500 \$6,700 \$0 A Recreation Welfare Subtotal \$448,985 \$448,885 \$13,886 \$0 \$0 Purposes \$116,538 \$120,583 \$139,808 \$0 \$0 \$0 \$0 Purposes \$0 \$116,538 \$120,583 \$139,808 \$0	4444	Intergovernmental Welfare Payments		0\$	\$0	\$0	\$0	\$0	\$0
Welfare Subtotal \$2,023 \$6,500 \$6,700 \$0 d Recreation 08 \$448,986 \$463,681 \$486,895 \$0 \$1 Purposes 08 \$116,538 \$120,583 \$139,008 \$0 \$1	4445-4449	Vendor Payments and Other		\$0	\$0	\$0	\$0	\$0	\$0
of Recreation 08 \$448,985 \$468,985 \$468,985 \$6725 \$179,808 \$0 \$116,538 \$170,533 \$173,808 \$0 \$1 Purposes 08 \$116,538 \$120,583 \$1730,808 \$0 \$0 \$1 Iture and Recreation 08 \$6 \$6 \$7100 \$0<				\$2,023	\$5,500	\$6,700	O\$	\$6,700	0\$
Library 08 \$116,588 \$120,583 \$139,808 \$0 \$1	4520-4529	Parks and Recreation	80	\$448,985	\$463,681	\$486,895	\$0	\$486,895	0\$
Patriotic Purposes 08 \$0 \$6,725 \$7,100 \$0 Other Culture and Recreation Subtotal \$666,523 \$690,989 \$633,803 \$0 \$0 and Development Administration and Purchasing of Natural Resources \$0 </td <td>4550-4559</td> <td>Library</td> <td>80</td> <td>\$116,538</td> <td>\$120,583</td> <td>\$139,808</td> <td>\$0</td> <td>\$139,808</td> <td>\$0</td>	4550-4559	Library	80	\$116,538	\$120,583	\$139,808	\$0	\$139,808	\$0
Other Culture and Recreation Subtotal \$666,523 \$690,989 \$633,803 \$0 \$633,803 <t< td=""><td>4583</td><td>Patriotic Purposes</td><td>80</td><td>\$0</td><td>\$6,725</td><td>\$7,100</td><td>\$0</td><td>\$7,100</td><td>\$0</td></t<>	4583	Patriotic Purposes	80	\$0	\$6,725	\$7,100	\$0	\$7,100	\$0
and Development \$666,623 \$690,989 \$633,803 \$0 \$653,803 \$65,833,803 \$633,803 \$65,833,803 \$65,833,803 \$65,833,803 \$65,833,803 \$65,833,803 \$65,833,803 \$65,833,803 \$65,833,803 \$65,833,803 \$65,833,803 \$65,833,803 \$65,833,803 \$65,833,803 \$65,933,803 \$65,933,803 \$65,933,803 \$65,933,803 \$65,933,803 \$65,933,803,803 \$65,933,803,803 \$65,933,803,803 \$65,933,803,803 \$65,933,803,803,803 \$63,933,803,803,803,803,803,803,803,803,803,8	4589	Other Culture and Recreation	an electric	\$0	\$0	\$0	\$0	\$0	\$0
Administration and Purchasing of Natural Administration and Purchasing of Natural Administration and Purchasing of Natural Resources \$0 \$0 \$0 Administration and Purchasing Other Conservation \$0 \$0 \$0 \$0 Cother Conservation \$0 \$0 \$0 \$0 \$0 Economic Development and Housing \$0 \$0 \$0 \$0 \$0 Conservation and Development Subtotal \$0 \$0 \$0 \$0 \$143.2 Long Term Bonds and Notes - Principal 08 \$160,371 \$166,514 \$143,212 \$0 \$143,2 Long Term Bonds and Notes - Interest 08 \$160,371 \$166,514 \$143,212 \$0 \$143,2 Tax Anticipation Notes - Interest 08 \$160,371 \$166,514 \$143,212 \$0 \$143,2 Other Debt Service \$0 \$0 \$0 \$0 \$0 \$0	Pido	Culture and Recreation Subtotal		\$565,523	\$590,989	\$633,803	0	\$633,803	0\$
Administration and Purchasing of Natural Resources \$0 \$0 \$0 Resources \$0 \$0 \$0 \$0 Other Conservation \$0 \$0 \$0 \$0 Redevelopment and Housing \$0 \$0 \$0 \$0 Economic Development and Housing \$0 \$0 \$0 \$0 Conservation and Development Subtotal \$0 \$0 \$0 \$143.2 Long Term Bonds and Notes - Principal 08 \$160,371 \$166,514 \$143,212 \$0 \$143,2 Long Term Bonds and Notes - Interest 08 \$160,371 \$166,514 \$143,212 \$0 \$143,2 Tax Anticipation Notes - Interest 08 \$160,371 \$166,514 \$143,212 \$0 \$143,2 Other Debt Service \$0 \$0 \$0 \$0 \$0 \$0 Debt Service Subtotal \$929,365 \$935,751 \$855,914 \$0 \$865,99	Conservation	n and Development		A September 1	and the contract of the fact o		ange i saman an approximate part of the figure and of the part of	endem empirermellerderend bestärbigeringsbestärbigen beneh	
Other Conservation \$0 \$0 \$0 \$0 Redevelopment and Housing \$0 \$0 \$0 \$0 Economic Development Conservation and Development Subtotal \$0 \$0 \$0 \$0 Conservation and Development Subtotal \$0 \$0 \$0 \$0 \$1712,7 Long Term Bonds and Notes - Principal 08 \$160,371 \$166,514 \$143,212 \$0 \$143,2 Long Term Bonds and Notes - Interest 08 \$16,371 \$16,514 \$143,212 \$0 \$143,2 Tax Anticipation Notes - Interest 08 \$0 \$0 \$0 \$0 Other Debt Service \$0 \$0 \$0 \$0 \$0 \$0 Anticipation Notes - Interest 08 \$1 \$1 \$1 \$0 \$0 Other Debt Service Debt Service Subtotal \$929,365 \$935,751 \$865,914 \$0 \$865,914 \$0 \$865,914 \$0 \$0 \$0 \$0 \$0 \$0 \$0 \$0 \$0 \$0	4611-4612	Administration and Purchasing of Natural Resources		0\$	0\$	\$0	\$0	0\$	\$0
Redevelopment and Housing \$0 \$0 \$0 Conservation and Development Subtotal \$0 \$0 \$0 Conservation and Development Subtotal \$0 \$0 \$0 Conservation and Development Subtotal \$0 \$0 \$0 Long Term Bonds and Notes - Principal 08 \$769,236 \$712,701 \$0 \$143,212 Long Term Bonds and Notes - Interest 08 \$160,371 \$166,514 \$143,212 \$0 \$143,22 Tax Anticipation Notes - Interest 08 \$0 \$1 \$0 \$143,21 Other Debt Service \$0 \$0 \$0 \$0 \$0 \$0 Debt Service Debt Service Subtotal \$929,365 \$935,751 \$655,91 \$0 \$865,99	4619	Other Conservation		\$0	\$0	\$0	\$0	\$0	\$0
Economic Development Subtotal \$0 \$0 \$0 \$0 Conservation and Development Subtotal \$0 \$0 \$0 \$0 Conservation and Development Subtotal \$0 \$0 \$0 \$0 Conservation and Development Subtotal \$0 \$0 \$0 \$712,72 Long Term Bonds and Notes - Interest 08 \$166,514 \$143,212 \$0 \$143,2 Tax Anticipation Notes - Interest 08 \$0 \$1 \$0 \$143,2 Other Debt Service \$0 \$0 \$0 \$0 \$0 Other Debt Service Debt Service Subtotal \$929,365 \$935,751 \$855,914 \$0 \$865,9	4631-4632	Redevelopment and Housing		0\$	\$0	\$0	\$0	\$0	\$0
Conservation and Development Subtotal \$0 \$0 \$0 \$712,7 Long Term Bonds and Notes - Principal 08 \$769,236 \$712,701 \$0 \$712,7 Long Term Bonds and Notes - Interest 08 \$166,514 \$143,212 \$0 \$143,2 Tax Anticipation Notes - Interest 08 \$0 \$1 \$0 \$143,2 Other Debt Service \$0 \$1 \$0 \$0 \$0 Other Debt Service Debt Service Subtotal \$929,365 \$935,751 \$855,914 \$0 \$865,9	4651-4659	Economic Development		\$0	\$0	\$0	\$0	\$0	\$0
Long Term Bonds and Notes - Principal 08 \$769,236 \$712,701 \$0 \$712,72 Long Term Bonds and Notes - Interest 08 \$160,371 \$166,514 \$143,212 \$0 \$143,52 Tax Anticipation Notes - Interest 08 \$0 \$1 \$1 \$0 \$143,52 4799 Other Debt Service \$0 \$0 \$0 \$0 \$0 \$855,914 \$6 \$855,914 \$6 \$855,91	Debt Service			0\$	9	0\$	0\$	0\$	\$0
Long Term Bonds and Notes - Interest 08 \$160,371 \$166,514 \$143,212 \$0 \$143,212	4711	Long Term Bonds and Notes - Principal	80	\$768,994	\$769,236	\$712,701	\$0	\$712,701	\$0
Tax Anticipation Notes - Interest 08 \$0 \$1 \$1 \$0 4799 Other Debt Service \$0 \$0 \$0 \$0 \$0 Debt Service Subtotal \$929,365 \$935,751 \$855,914 \$0 \$855,91	4721	Long Term Bonds and Notes - Interest	80	\$160,371	\$166,514	\$143,212	\$0	\$143,212	\$0
Other Debt Service \$0 \$0 \$0 \$0 Debt Service Subtotal \$929,365 \$935,751 \$855,914 \$0 \$855,9	4723	Tax Anticipation Notes - Interest	80	\$0	\$1	\$1	\$0	\$1	\$0
\$929,365 \$935,751 \$855,914 \$0	4790-4799	Other Debt Service		\$0	\$0	\$0	\$0	\$0	\$0
		Debt Service Subtotal		\$929,365	\$935,751	\$855,914	\$	\$855,914	\$0



Capital Outlay

New Hampshire Department of Revenue Administration

4901	Land	\$0	\$0	\$0	0\$	0\$	\$0
4902	Machinery, Vehicles, and Equipment	\$46,300	\$46,300	\$0	\$0	\$0	\$0
4903	Buildings	80	\$0	\$0	\$0	\$0	\$0
4909	Improvements Other than Buildings	\$63,353	\$105,000	\$0	\$0	\$0	\$0
Valencia and property and prope	Capital Outlay Subtotal	\$109,653	\$151,300	0\$	\$0	0\$	\$0
Operating	Operating Transfers Out						
4912	To Special Revenue Fund	0\$	\$0	\$0	\$0	\$0	\$0
4913	To Capital Projects Fund	80	\$0	\$0	\$0	\$0	\$0
4914A	To Proprietary Fund - Airport	0\$	\$0	\$0	\$0	\$0	\$0
4914E	To Proprietary Fund - Electric	0\$	\$0	\$0	0\$	\$0	\$0
4914S	To Proprietary Fund - Sewer	0\$	\$0	\$0	\$0	\$0	\$0
4914W	To Proprietary Fund - Water	0\$	\$0	\$0	\$0	\$0	\$0
4918	To Non-Expendable Trust Funds	0\$	\$0	\$0	\$0	\$0	\$0
4919	To Agency Funds	\$	\$0	\$0	\$0	\$0	\$0
	Operating Transfers Out Subtotal	0\$	0\$	\$0	\$0	0\$	\$0
	Total Operating Budget Appropriations			\$6,629,372	\$0	\$6,629,372	\$0

Revenue Administration New Hampshire Department of

Account	Purpose	Article	period ending period 12/31/2020 (Recommended) (Not Ro	period ending 12/31/2020 (Not Recommended)	period ending period ending 12/31/2020 12/31/2020 (Recommended) (Not Recommended)	Appropriators for Appropriators for Appropriators for Appropriators of Appropriators for Appropriators
4915	To Capital Reserve Fund	Parameter parame	\$0	\$0	80	\$0
4916	To Expendable Trust Fund		\$0	\$0	\$0	\$0
4917	To Health Maintenance Trust Funds		\$0	\$0	\$0	80
4711	Long Term Bonds and Notes - Principal	03	\$62,200	\$0	\$62,200	0\$
4711	Long Term Bonds and Notes - Principal	Furpose: Bond-Additional Funding Levee	\$51,750	\$	\$51,750	\$0
		Purpose: Bond-Purchase Parcel of Land				
4721	Long Term Bonds and Notes - Interest	03	\$11,612	\$0	\$11,612	0\$
		Purpose: Bond-Additional Funding Levee				
4721	Long Term Bonds and Notes - Interest	04	\$18,602	\$0	\$18,602	\$0
		Purpose: Bond-Purchase Parcel of Land				
4901	Land	04	\$517,500	\$0	\$517,500	0\$
		Purpose: Bond-Purchase Parcel of Land				
4909	Improvements Other than Buildings	03	\$311,000	\$0	\$311,000	0\$
		Purpose: Bond-Additional Funding Levee				
4909	Improvements Other than Buildings	90	\$1,000,000	\$0	\$1,000,000	\$0
		Purpose: Construction of Water Tank on US Forest Service				
4915	To Capital Reserve Fund	11	\$25,000	\$0	\$25,000	\$0
		Purpose: CR-Engineering & Planning				
4915	To Capital Reserve Fund	12	\$158,000	\$0	\$158,000	0\$
		Purpose: CR-Public Works Vehicle & Equipment				
4915	To Capital Reserve Fund	13	\$25,000	\$0	\$25,000	0\$
		Purpose: CR-Revaluation				
4915	To Capital Reserve Fund	14	\$55,000	\$0	\$55,000	0\$
		Purpose: CR-Police Department Equipment				
4915	To Capital Reserve Fund	15	\$277,000	\$0	\$277,000	0\$
		Purpose: CR-Sewer System Rehabilitation				
4915	To Capital Reserve Fund	16	\$170,000	\$0	\$170,000	\$0



4915	To Capital Reserve Fund	17	\$169,000	\$0	\$169,000	\$0
		Purpose: CR-Roads & Streets Reconstruction				
4915	To Capital Reserve Fund	82	\$46,000	\$0	\$46,000	\$0
		Purpose: CR-Kanc Rec Area Equipment				
4915	To Capital Reserve Fund	21	\$20,000	\$0	\$20,000	\$
		Purpose: CR-Fire Truck & Equipment				
4915	To Capital Reserve Fund	22	\$2,000	\$0	\$2,000	\$0
		Purpose: CR-Library Technology				
4915	To Capital Reserve Fund	23	\$14,000	\$0	\$14,000	\$0
		Purpose: CR-Library Building				
4915	To Capital Reserve Fund	24	\$15,000	\$0	\$15,000	\$0
		Purpose: CR-Solid Waste				
4915	To Capital Reserve Fund	26	\$1,865	\$0	\$1,865	\$0
		Purpose: CR-Cemetery Trust Fund				
4916	To Expendable Trusts/Fiduciary Funds	19	\$10,000	\$0	\$10,000	\$0
		Purpose: CR-Cemetery Maintenance Expendable Trust				
4916	To Expendable Trusts/Fiduciary Funds	20	\$79,400	\$0	\$79,400	\$0
		Purpose: CR-Property & Building Maintenance				
4916	To Expendable Trusts/Fiduciary Funds	25	\$935	\$0	\$935	\$0
		Purpose: CR-Cemetery Expendable Trust Fund				
	Total Proposed Special Articles	ial Articles	\$3,040,864	\$0	\$3,040,864	\$0

Proposed Budget

Account	Purpose	Article	Appropriations for Appropriation	Selectmen's Selectmen's ropriations for Appropriations for Appropriations for Aperiod ending 12/31/2020 12/31/2020 (Recommended)	Committee's Committee's ppropriations for period ending period ending 12/31/2020 12/31/2020 (Recommended)	Committee's opropriations for period ending 12/31/2020 ot Recommended)
4	4210-4214 Police	09 Purpose: Police Department - Collective Bargaining Agreemen	\$20,397	0\$	\$20,397	0\$
	Machinery, Vehicles, and Equipment	05 Purpose: Purchase of Self Contained Breathing Apparatus	\$190,000	0\$	\$190,000	\$0
	Machinery, Vehicles, and Equipment	28 Purpose: Purchase Police Cruiser	\$46,300	\$0	\$46,300	0\$
	Improvements Other than Buildings	27 Purpose: Highway Block Grant Program	\$30,000	0\$	\$30,000	0\$

\$286,697

\$

\$286,697

Total Proposed Individual Articles



Account	Source	Article	Actual Revenues for period ending 12/31/2019	Selectmen's Estimated Revenues for period ending 12/31/2020	Budget Committee's Estimated Revenues for period ending 12/31/2020
Taxes					
3120	Land Use Change Tax - General Fund		\$0	\$0	\$0
3180	Resident Tax		\$0	\$0	\$0
3185	Yield Tax		0\$	0\$	80
3186	Payment in Lieu of Taxes	80	\$210,456	\$205,000	\$205,000
3187	Excavation Tax		\$0	\$0	80
3189	Other Taxes		0\$	\$0	\$0
3190	Interest and Penalties on Delinquent Taxes	80	\$50,450	\$50,000	\$50,000
9991	Inventory Penalties		\$0	\$0	0\$
	Taxes Subtota	otal	\$260,906	\$255,000	\$255,000
Licenses	Licenses, Permits, and Fees				
3210	Business Licenses and Permits	88	\$7,506	\$7,200	\$7,200
3220	Motor Vehicle Permit Fees	80	\$377,365	\$350,000	\$350,000
3230	Building Permits		\$0	\$0	\$0
3290	Other Licenses, Permits, and Fees	90' 80	\$2,738	\$477,600	\$477,600
3311-33	3311-3319 From Federal Government	92	\$0	\$190,000	\$190,000
	Licenses, Permits, and Fees Subtota	otal	\$387,609	\$1,024,800	\$1,024,800
State Sources	Irces				
3351	Municipal Aid/Shared Revenues	80	\$15,746	\$15,746	\$15,746
3352	Meals and Rooms Tax Distribution	08	\$88,767	\$85,000	\$85,000
3353	Highway Block Grant	27	\$37,428	\$30,000	\$30,000
3354	Water Pollution Grant		\$0	\$0	0\$
3355	Housing and Community Development		\$0	\$0	0\$
3356	State and Federal Forest Land Reimbursement		\$0	\$0	\$0
3357	Flood Control Reimbursement		\$0	0\$	0\$
3359	Other (Including Railroad Tax)	90, 90	\$35,181	\$537,300	\$537,300
3379	From Other Governments	80	\$437,274	\$470,697	\$470,697
	State Sources Subtotal	tal	\$614,396	\$1,138,743	\$1,138,743

Revenue Administration **New Hampshire** Department of

Proposed Budget

3401-3406 Income from Departments 3409 Other Charges Miscellaneous Revenues 3501 Sale of Municipal Property 3502 Interest on Investments 3503-3509 Other Mis	om Departments arges Charges for Services Subtotal	90	\$140,708	\$187,512	\$187,512
3409 Other Cha Miscellaneous Reveni 3501 Sale of Mi 3502 Interest or 3503-3509 Other					
fiscellaneous Revent 3501 Sale of Mi 3502 Interest of 3503-3509 Other	Charges for Services Sul		\$0	\$0	\$0
fiscellaneous Revent 3501 Sale of Mt 3502 Interest of 3503-3509 Other		ototal	\$140,708	\$187,512	\$187,512
3509	us Revenues Sale of Municipal Property	80	\$12,025	\$1,000	\$1,000
3503-3509 Other	Interest on Investments	80	\$10,474	000'6\$	000'6\$
Advanced to the purpose of the state of the		80	\$74,260	\$62,500	\$62,500
Interfund Operating Transfers In	Miscellaneous Revenues Subtotal	ototal	\$96,759	\$72,500	\$72,500
3912 From Spe	From Special Revenue Funds		\$	\$0	\$
3913 From Cap	From Capital Projects Funds		0\$	\$0	\$0
3914A From Ente	From Enterprise Funds: Airport (Offset)		\$0	\$0	\$0
3914E From Ente	From Enterprise Funds: Electric (Offset)		\$0	\$0	\$0
3914O From Ente	From Enterprise Funds: Other (Offset)		\$0	\$0	\$0
3914S From Ente	From Enterprise Funds: Sewer (Offset)		\$0	\$0	\$0
3914W From Ente	From Enterprise Funds: Water (Offset)		\$0	\$0	0\$
3915 From Cap	From Capital Reserve Funds	90	\$0	\$50,000	\$50,000
3916 From Trus	From Trust and Fiduciary Funds		\$0	0\$	0\$
3917 From Con	From Conservation Funds		\$0	0\$	\$0
Other Financing Sources	Interfund Operating Transfers In Subtotal	ototal	O.	\$50,000	\$50,000
3934 Proceeds	Proceeds from Long Term Bonds and Notes	04, 03	\$0	\$828,500	\$828,500
9998 Amount V	Amount Voted from Fund Balance	26, 25	\$0	\$2,800	\$2,800
9999 Fund Bala	Fund Balance to Reduce Taxes		0\$	0\$	80
	Other Financing Sources Subtotal	ototal	\$0	\$831,300	\$831,300

\$3,559,855

\$3,559,855

\$1,500,378

Total Estimated Revenues and Credits

ltem	Selectmen's Period ending 12/31/2020 (Recommended)	Selectmen's Budget Committee's eriod ending Period ending 12/31/2020 Recommended) (Recommended)
Operating Budget Appropriations	\$6,629,372	\$6,629,372
Special Warrant Articles	\$3,040,864	\$3,040,864
Individual Warrant Articles	\$286,697	\$286,697
Total Appropriations	\$9,956,933	\$9,956,933
Less Amount of Estimated Revenues & Credits	\$3,559,855	\$3,559,855
Estimated Amount of Taxes to be Raised	\$6,397,078	\$6,397,078



1. Total Recommended by Budget Committee	\$9,956,933
Less Exclusions:	
2. Principal: Long-Term Bonds & Notes	\$113,950
3. Interest: Long-Term Bonds & Notes	\$30,214
4. Capital outlays funded from Long-Term Bonds & Notes	\$0
5. Mandatory Assessments	80
6. Total Exclusions (Sum of Lines 2 through 5 above)	\$144,164
7. Amount Recommended, Less Exclusions (Line 1 less Line 6)	\$9,812,769
8. 10% of Amount Recommended, Less Exclusions (Line 7 x 10%)	\$981,277
Collective Bargaining Cost Items:	
9. Recommended Cost Items (Prior to Meeting)	\$20,397
10. Voted Cost Items (Voted at Meeting)	\$0
11. Amount voted over recommended amount (Difference of Lines 9 and 10)	0\$
12. Bond Override (RSA 32:18-a), Amount Voted	0\$
Maximum Allowable Appropriations Voted at Meeting:	\$10,938,210
/	

2019	INVENTORY OF	TO	WN PRO	OPERT	Υ
Map/Lot	Description	Acres	Bldg. Value	Land Value	Total Value
400 005 000 DO 00000	D D I D : 01 (1)	0.000		0.400	0.400
	Boyce Brook Pumping Station	0.000	22.222	9,400	9,400
105-020-000-00-00000		0.830	29,300	66,900	96,200
105-001-000-00-00000		0.170		4,700	4,700
109-011-000-00-00000		6.050	141,900	121,600	263,500
109-012-000-00-00000	'	6.400		124,000	124,000
109-017-000-00-00000		2.640		54,600	54,600
	Arthur Salem Way Lot #2	0.470		58,900	58,900
109-019-000-00-00000	Arthur Salem Way Lot #4	0.360		55,900	55,900
109-023-000-00-00000	Arthur Salem Way Lot #5	0.500		53,700	53,700
109-022-000-00-00000	Arthur Salem Way Lot #7	0.370		56,200	56,200
109-021-000-00-00000	Arthur Salem Way Lot #8	0.420		57,500	57,500
110-022-000-00-00000	Arthur Salem Way Lot #9	0.620		64,700	64,700
110-023-000-00-00000	Arthur Salem Way Lot #10	0.340		55,100	55,100
110-016-000-00-00000	Pollard Road	0.240	17,000	50,100	67,100
110-021-000-00-00000	Connector Road	0.310		53,600	53,600
112-008-000-00-00000	Riverfront Park Land	1.150		65,000	65,000
112-009-000-00-00000	Solid Waste Facility	21.000	161,300	278,700	440,000
112-011-000-00-00000	Sewer Treatment Facility	20.000	6,434,900	262,400	6,697,300
113-045-000-00-00000	·	3.600		100,100	100,100
113-046-000-00-00000	Mansion Hill Drive	0.120		43,700	43,700
113-051-000-00-00000	Pollard Road	2.400		91,700	91,700
113-054-000-00-00000	Community Center	6.640	544,600	133,300	677,900
113-156-000-00-00000	•	0.090	399,500	122,800	522,300
	Kancamagus Rec. Area	28.080	185,400	678,800	864,200
118-001-000-00-00000		1.300	1,232,600	223,700	1,456,300
118-055-000-00-00000		0.690	425,000	74,500	499,500
118-058-000-00-00000		0.100	2,800	47,500	50,300
118-046-000-BG-00000		0.470	1,800	11,000	1,800
	Main Street - Lady's Bathtub	0.620	1,000	83,000	83,000
122-007-000-BG-00000	· ·	0.000	8,400	00,000	8,400
124-065-000-00-00000		16.000	0,400	326,400	326,400
	Water Treatment Plant	0.000	690,900	320,400	690,900
129-062-000-00-00000		0.000	090,900	52,500	52,500
129-061-000-00-00000		0.000		52,500	
128-001-000-00-00000	OIGAIDIOUN #ZVV	0.000		52,500	52,500
Total			\$ 10,275,400	\$ 3,523,500	\$ 13,798,900

2019 Payroll By Department

(un-audited)

Employee's News	D	(uii-c		,			Gross Wages		
Employee's Name	K	egular Wages	(Overtime Wages		aration/ ent Wages		Gross Wages	
CEMETERY									
Christenson, Susan	\$	7,597.50	\$	-	\$	-	\$	7,597.50	
ELECTIONS									
Haynes, Nina	\$	125.00	\$	-	\$	-	\$	125.00	
Kuplin, Laurel	\$	315.00	\$	-	\$	-	\$	315.00	
Thomas, Randall	\$	125.00	\$	-	\$	-	\$	125.00	
EXECUTIVE & OFFICIALS									
Burbank, Alfred	\$	87,550.24	\$	-	\$	-	\$	87,550.24	
Ham, Tamra	\$	6,121.92	\$	-	\$	-	\$	6,121.92	
Hart, Johnna	\$	59,677.30	\$	-	\$	-	\$	59,677.30	
Jones, Helen	\$	1,921.50	\$	2 000 40	\$	-	\$	1,921.50	
Leslie, Jane	\$ \$	47,156.07 6,121.92	\$ \$	3,809.16	\$ \$	-	\$ \$	50,965.23 6,121.92	
Ludwig, Jayne McIntyre, Linda	φ \$	18,776.00	\$	-	\$	-	\$	18,776.00	
Philbrick, Lisa	\$	49,132.80	\$	- -	\$	_	\$	49,132.80	
Robinson, Orrin J.	\$	6,121.92	\$	-	\$	_	\$	6,121.92	
Rolando, Julie	\$	4,500.00	\$	-	\$	-	\$	4,500.00	
Rose, Brook	\$	16,303.82	\$	-	\$	-	\$	16,303.82	
WATER DEPARTMENT									
Beaudin, David W. (WT & PW)	\$	55,647.97	\$	11,408.57	\$	_	\$	67,056.54	
Vigneault, Zachary (WT & PW)	\$	38,324.01	\$	6,443.02	\$	_	\$	44,767.03	
Welch, Joshua	\$	7,005.44	\$	-	\$	-	\$	7,005.44	
LIBRARY									
Camargo, Teasha	\$	24,942.48	\$	_	\$	_	\$	24,942.48	
Gaudioso, David	\$	3,102.36	\$	_	\$	_	\$	3,102.36	
Peltier, Janet (LB & Checklist)	\$	2,165.26	\$	-	\$	_	\$	2,165.26	
Riley, Carol (LB & Checklist)	\$	51,067.00	\$	-	\$	-	\$	51,067.00	
Rush, Denise	\$	896.10	\$	-	\$	-	\$	896.10	
Smith, Samantha	\$	5,088.00	\$	-	\$	-	\$	5,088.00	
PLANNING & ZONING OFFICE									
Bont, Carole	\$	60,158.80	\$	-	\$	-	\$	60,158.80	
Daigle-Brophy, Kristyn	\$	181.25	\$	-	\$	-	\$	181.25	
SOLID WASTE FACILITY									
Christenson, Scot	\$	2,738.71	\$	-	\$	_	\$	2,738.71	
Clark, Russell	\$	36,697.36	\$	628.96	\$	-	\$	37,326.32	
Conn, James	\$	41,945.26	\$	668.08	\$	-	\$	42,613.34	
Hagopian, Charles	\$	13,156.84	\$	519.12	\$	-	\$	13,675.96	
Pelletier, Joseph	\$	4,053.00	\$	-	\$	-	\$	4,053.00	
DEDARTMENT OF BURY 12 WORKS									
DEPARTMENT OF PUBLIC WORKS	æ	72 200 24	œ		¢.		æ	72 200 24	
Hadaway, Nathan Hart, Daryl J.	\$ \$	73,300.24 43,813.04	\$ \$	5,088.56	\$ \$	_	\$ \$	73,300.24 48,901.60	
Nicoll III, Andrew	\$	49,991.19	\$	5,554.46	\$	-	\$	55,545.65	
Smith, Ryan (PW & Rec)	\$	25,801.00		1,918.50	\$	_	\$	27,719.50	
		•		·					
FIRE DEPARTMENT Baker, Ryan	\$	4,505.25	\$		\$		\$	4,505.25	
Baron, Ryan	\$	12.50	\$	_	\$	-	\$	12.50	
Beard, Ronald R. (CO & FD)	\$	59,592.66	\$	_	\$	_	\$	59,592.66	
Fairbrother, Ryan	\$	8,409.50	\$	-	\$	-	\$	8,409.50	
Gregson, Daniel	\$	1,147.00	\$	-	\$	-	\$	1,147.00	
Homan, Cliffored	\$	3,386.50	\$	-	\$	-	\$	3,386.50	
Kenney, Robert	\$	6,017.00	\$	-	\$	-	\$	6,017.00	
Luongo, Corey	\$	100.00	\$	-	\$	-	\$	100.00	
MacAuley, Aaron	\$	3,987.50	\$	-	\$	-	\$	3,987.50	
Nutting, Samuel	\$	525.00	\$	-	\$	-	\$	525.00	
Snyder, Nicholas	\$	1,600.50	\$	-	\$	-	\$	1,600.50	

2019 Payroll By Department (un-audited)

Employee's Name	Re	Regular Wages		Overtime Wages		Separation/ Retirement Wages		Gross Wages
FIRE DEPARTMENT (continued)						3		
Sullivan, James	\$	148.50	\$	-	\$	-	\$	148.50
Surette, Casey	\$	808.50	\$	-	\$	-	\$	808.50
Tomaso, David	\$	6,256.50	\$	-	\$	-	\$	6,256.50
Weden, Michael	\$	7,062.60	\$	-	\$	-	\$	7,062.60
RECREATION DEPARTMENT								
Aprin-Meagher, Skyla	\$	14,697.09	\$	196.56	\$	-	\$	14,893.65
Bartlett, John A.	\$	2,815.35	\$	-	\$	-	\$	2,815.35
Calaio, Vincent	\$	1,966.80	\$	-	\$	_	\$	1,966.80
Conn Jr., Ralph	\$	4,882.24	\$	-	\$	-	\$	4,882.24
Corey, Marcus	\$	400.59	\$	_	\$	-	\$	400.59
Donati, Adam	\$	36.58	\$	_	\$	-	\$	36.58
Duguay, Jane	\$	1,322.33	\$	673.01	\$	-	\$	1,995.34
Harrington, Brandon	\$	4,341.97	\$	200.86	\$	_	\$	4,542.83
Jenkins, Eunice	\$	93.60	\$	-	\$	_	\$	93.60
Jenkins, Nathan	\$	13.30	\$	-	\$	-	\$	13.30
Knowlton, Nicole	\$	3,996.00	\$	283.50	\$	-	\$	4,279.50
Ledoux, Garrette	\$	3,360.00	\$	18.75	\$	-	\$	3,378.75
Ledoux, John	\$	3,545.00	\$	33.75	\$	-	\$	3,578.75
Ledoux, Tatiana	\$	4,322.37	\$	135.32	\$	-	\$	4,457.69
Lindow, Andrew	\$	109.74	\$	-	\$	-	\$	109.74
Loukes, Aaron L	\$	561.72	\$	-	\$	-	\$	561.72
Loukes, Charles	\$	2,234.25	\$	20.25	\$	-	\$	2,254.50
Marquis, Samuel	\$	2,155.50	\$	-	\$	-	\$	2,155.50
Nicoll, Kealand	\$	2,995.00	\$	180.00	\$	-	\$	3,175.00
Parker, Alexis	\$	2,510.64	\$	-	\$	-	\$	2,510.64
Rand, Heather	\$	3,204.98	\$	-	\$	-	\$	3,204.98
Rich, Abigail	\$	3,004.50	\$	-	\$	-	\$	3,004.50
Robinson, Elisa	\$	290.85	\$	-	\$	-	\$	290.85
Sellingham, Kara (Rec & FP)	\$	3,453.29	\$	20.09	\$	-	\$	3,473.38
Smith, Matthew	\$	1,750.78	\$	-	\$	-	\$	1,750.78
Smith, Zachery	\$	708.50	\$	-	\$	-	\$	708.50
Thibault, Benjamin	\$	866.53	\$	-	\$	-	\$	866.53
Tower, Blake	\$	1,751.97	\$	-	\$	-	\$	1,751.97
Tower, Tara	\$	60,131.76	\$	-	\$	-	\$	60,131.76
Weden, Laurian	\$	100.06	\$	-	\$	-	\$	100.06
Wilson, Geoffrey	\$	699.06	\$	-	\$	-	\$	699.06
COMMUNITY CENTER								
Boyle, Isabella	\$	6,183.22	\$	-	\$	-	\$	6,183.22
Chase, Shawna	\$	12,032.42	\$	-	\$	-	\$	12,032.42
Goodbout, Jr., Jason	\$	1,250.00	\$	-	\$	-	\$	1,250.00
Hewes, Shannon	\$	3,936.60	\$	210.11	\$	-	\$	4,146.71
Lamoureux, Daniel	\$	41,932.82	\$	90.72	\$	-	\$	42,023.54
Manning, Cameron	\$	1,355.00	\$	-	\$	-	\$	1,355.00
Morris, Brady	\$	1,322.50	\$	-	\$	-	\$	1,322.50
Noseworthy, Becky	\$	475.00	\$	-	\$	-	\$	475.00
Saulnier, Jody	\$	795.78	\$	-	\$	-	\$	795.78
Sawyer, Abbie	\$	6,422.37	\$	266.52	\$	-	\$	6,688.89
Tower, Samantha	\$	5,576.12	\$	167.90	\$	-	\$	5,744.02
Welch, Dakema	\$	4,081.35	\$	19.90	\$	-	\$	4,101.25

\$ 1,211,422.01

TOWN OF LINCOLN WATER PROJECTS 2003 RTE3/MANSION HILL CITIZENS BANK \$2,050,000 FOR 20 YEARS

	Principal Balance	Rate	Principal Payment	Interest Payment	Total Payment
Beginning Balance	\$1,315,000.00				
February 15, 2020	\$400,000.00			\$9,625.00	\$9,625.00
August 15, 2020	\$300,000.00	4.700	\$100,000.00	\$9,625.00	\$109,625.00
February 15, 2021	\$300,000.00			\$7,275.00	\$7,275.00
August 15, 2021	\$200,000.00	4.800	\$100,000.00	\$7,275.00	\$107,275.00
February 15, 2022	\$200,000.00			\$4,875.00	\$4,875.00
August 15, 2022	\$100,000.00	4.850	\$100,000.00	\$4,875.00	\$104,875.00
February 15, 2023	\$100,000.00			\$2,450.00	\$2,450.00
August 15, 2023	\$0.00	4.900	\$100,000.00	\$2,450.00	\$102,450.00
TOTAL			\$400,000.00	\$48,450.00	\$448,450.00

TOWN OF LINCOLN WASTEWATER TREATMENT 2003 PROJECTS CITIZENS BANK \$1,200,000 FOR 20 YEARS

	Principal Balance	Rate	Principal Payment	Interest Payment	Total Payment
Beginning Balance	\$240,000.00				
February 15, 2020	\$240,000.00			\$5,775.00	\$5,775.00
August 15, 2020	\$180,000.00	4.700	\$60,000.00	\$5,775.00	\$65,775.00
February 15, 2021	\$180,000.00			\$4,365.00	\$4,365.00
August 15, 2021	\$120,000.00	4.800	\$60,000.00	\$4,365.00	\$64,365.00
February 15, 2022	\$120,000.00		• •	\$2,925.00	\$2,925.00
August 15, 2022	\$60,000.00	4.850	\$60,000.00	\$2,925.00	\$62,925.00
February 15, 2023	\$60,000.00		,	\$1,470.00	\$1,470.00
August 15, 2023	\$0.00	4.900	\$60,000.00	\$1,470.00	\$61,470.00
TOTAL			\$240,000.00	\$29,070.00	\$269,070.00

TOWN OF LINCOLN Beechwood \$1,200,000 Less \$162,625 Premium to reduce Loan - 10 Year Loan (U.S. Bank NA 16B)

	Principal Balance	Rate	Principal Payment	Interest Payment	Total Payment
February 15, 2000	\$720,000.00			\$17,047.00	\$17,047.00
August 15, 2000	\$615,000.00	5.020	\$105,000.00	\$17,047.00	\$122,047.00
February 15, 2021	\$615,000.00			\$14,411.50	\$14,411.50
August 15, 2021	\$510,000.00	5.020	\$105,000.00	\$14,411.50	\$119,411.50
February 15, 2022	\$510,000.00			\$11,776.00	\$11,776.00
August 15, 2022	\$405,000.00	5.020	\$105,000.00	\$11,776.00	\$116,776.00
February 15, 2023	\$405,000.00			\$9,140.50	\$9,140.50
August 15, 2023	\$300,000.00	4.020	\$105,000.00	\$9,140.50	\$114,140.50
February 15, 2024	\$300,000.00			\$7,030.00	\$7,030.00
August 15, 2024	\$200,000.00	4.020	\$100,000.00	\$7,030.00	\$107,030.00
February 15, 2025	\$200,000.00			\$5,020.00	\$5,020.00
August 15, 2025	\$100,000.00	5.020	\$100,000.00	\$5,020.00	\$105,020.00
February 15, 2026	\$100,000.00			\$2,510.00	\$2,510.00
August 15, 2026	\$0.00	5.020	\$100,000.00	\$2,510.00	\$102,510.00
TOTAL			\$720,000.00	\$133,870.00	\$853,870.00

TOWN OF LINCOLN 2016 Pollard Road Sidewalk Project \$423,303 - 6.5 years - Union Bank

Principal Balance Principal Payment Interest Payment Total Payment **Beginning Balance** \$423,302.79 2.100% February 1, 2020 \$292,052.79 \$65,625.00 \$3,786.48 \$69,411.48 August 1, 2020 \$292,052.79 \$3,058.15 \$3,058.15 February 1, 2021 \$226,427.79 \$65,625.00 \$3,091.76 \$68,716.76 August 1, 2021 \$226,427.79 \$2,357.95 \$2,357.95 February 1, 2022 \$160,802.79 \$65,625.00 \$2,397.03 \$68,022.03 August 1, 2022 \$160,802.79 \$1,674.55 \$1,674.55 February 1, 2023 \$95,177.79 \$65,625.00 \$1,702.31 \$67,327.31 August 1, 2023 \$95,177.79 \$991.15 \$991.15 February 1, 2024 \$29,552.79 \$65,625.00 \$1,007.57 \$66,632.57 August 1, 2024 \$29,552.79 \$309.45 \$309.45 February 1, 2025 \$0.00 \$29,552.79 \$312.85 \$29,865.64 \$0.00 **TOTAL** \$357,677.79 \$20,689.25 \$378,367.04

TOWN OF LINCOLN BOND (91-01) U.S. Bank NA - 12C \$1,099,600.00

	Principal Balance	Rate	Principal Payment	Interest Payment	Total Payment
February 15, 2020 August 15, 2020 February 15, 2021	\$212,000.00 \$140,500.00 \$69,000.00	4.00% 4.00% 5.00%	\$71,500.00 \$71,500.00 \$69,000.00	\$4,585.00 \$3,155.00 \$1,725.00	\$76,085.00 \$74,655.00 \$70,725.00
TOTAL			\$212,000.00	\$9,465.00	\$221,465.00

TOWN OF LINCOLN WATER BOND (91-03) U.S. Bank NA - 12C \$291,000.00

	Principal Balance	Rate	Principal Payment	Interest Payment	Total Payment
February 15, 2020	\$85,500.00	4.00%	\$17,000.00	\$1,877.50	\$18,877.50
August 15, 2020		4.00%		\$1,537.50	\$18,537.50
February 15, 2021	\$51,500.00	5.00%	\$18,000.00	\$1,197.50	\$19,197.50
August 15, 2021	\$33,500.00	4.00%	\$18,000.00	\$747.50	\$18,747.50
February 15, 2022	\$15,500.00	5.00%	\$15,500.00	\$387.50	\$15,887.50
TOTAL			\$85,500.00	\$5,747.50	\$91,247.50

TOWN OF LINCOLN BOG, PARKER, MALTAIS FARM, AND GOODBOUT ROAD UPGRADES 2010 SERIES B - U.S. Bank NA (10B) \$1,084,000 FOR 10 YEARS

	Principal Balance	Rate	Principal Payment	Interest Payment	Total Payment
February 15, 2020 August 15, 2020	105,000.00	5.00%	105,000.00	2,625.00 2,625.00	2,625.00 107,625.00
100 Sa Tozum of	Lincoln Nove Hannshiro	\$	105,000.00	\$ 5,250.00	\$ 110,250.00

TOWN OF LINCOLN Levee \$1,310,000 Less \$104,175 Premium to reduce Loan - 20 Year Loan (U.S. Bank NA 16B)

	Principal Balance	Rate	Principal Payment	Interest Payment	Total Payment
February 15, 2020	\$1,020,000.00			\$18,739.50	\$18,739.50
August 15, 2020	\$960,000.00	5.020	\$60,000.00	\$18,739.50	\$78,739.50
February 15, 2021	\$960,000.00			\$17,233.50	\$17,233.50
August 15, 2021	\$900,000.00	5.020	\$60,000.00	\$17,233.50	\$77,233.50
February 15, 2022	\$900,000.00			\$15,727.50	\$15,727.50
August 15, 2022	\$840,000.00	5.020	\$60,000.00	\$15,727.50	\$75,727.50
February 15, 2023	\$840,000.00			\$14,221.50	\$14,221.50
August 15, 2023	\$780,000.00	4.020	\$60,000.00	\$14,221.50	\$74,221.50
February 15, 2024	\$780,000.00			\$13,015.50	\$13,015.50
August 15, 2024	\$720,000.00	4.020	\$60,000.00	\$13,015.50	\$73,015.50
February 15, 2025	\$720,000.00			\$11,809.50	\$11,809.50
August 15, 2025	\$660,000.00	5.020	\$60,000.00	\$11,809.50	\$71,809.50
February 15, 2026	\$660,000.00			\$10,303.50	\$10,303.50
August 15, 2026	\$600,000.00	5.020	\$60,000.00	\$10,303.50	\$70,303.50
February 15, 2027	\$600,000.00			\$8,797.50	\$8,797.50
August 15, 2027	\$540,000.00	2.020	\$60,000.00	\$8,797.50	\$68,797.50
February 15, 2028	\$540,000.00			\$8,191.50	\$8,191.50
August 15, 2028	\$480,000.00	2.020	\$60,000.00	\$8,191.50	\$68,191.50
February 15, 2029	\$480,000.00			\$7,585.50	\$7,585.50
August 15, 2029	\$420,000.00	2.145	\$60,000.00	\$7,585.50	\$67,585.50
February 15, 2030	\$420,000.00			\$6,942.00	\$6,942.00
August 15, 2030	\$360,000.00	4.020	\$60,000.00	\$6,942.00	\$66,942.00
February 15, 2031	\$360,000.00			\$5,736.00	\$5,736.00
August 15, 2031	\$300,000.00	4.020	\$60,000.00	\$5,736.00	\$65,736.00
February 15, 2032	\$300,000.00			\$4,530.00	\$4,530.00
August 15, 2032	\$240,000.00	3.020	\$60,000.00	\$4,530.00	\$64,530.00
February 15, 2033	\$240,000.00			\$3,624.00	\$3,624.00
August 15, 2033	\$180,000.00	3.020	\$60,000.00	\$3,624.00	\$63,624.00
February 15, 2034	\$180,000.00			\$2,718.00	\$2,718.00
August 15, 2034	\$120,000.00	3.020	\$60,000.00	\$2,718.00	\$62,718.00
February 15, 2035	\$120,000.00			\$1,812.00	\$1,812.00
August 15, 2035	\$60,000.00	3.020	\$60,000.00	\$1,812.00	\$61,812.00
February 15, 2036	\$60,000.00			\$906.00	\$906.00
August 15, 2036	\$0.00	3.020	\$60,000.00	\$906.00	\$60,906.00
TOTAL			\$1,020,000.00	\$303,786.00	\$1,323,786.00
			+ -,,	7000,700.00	Ţ.,0 <u>2</u> 0,700100

TOWN OF LINCOLN 2018 LEVEE ADDITIONAL FUNDING \$400,000 FOR 10 YEARS - BANK OF NH

	Principal Balance	Rate	Principal Payment	Interest Payment	Total Payment
February 1, 2020	\$359,924.65			\$6,972.14	\$6,972.14
August 1, 2020	\$319,849.30	3.790	\$40,075.35	\$6,896.36	\$46,971.71
February 1, 2021	\$319,849.30			\$6,195.84	\$6,195.84
August 1, 2021	\$279,773.95	3.790	\$40,075.35	\$6,094.82	\$46,170.17
February 1, 2022	\$279,773.95			\$5,419.53	\$5,419.53
August 1, 2022	\$239,698.60	3.790	\$40,075.35	\$5,331.17	\$45,406.52
February 1, 2023	\$239,698.60			\$4,643.23	\$4,643.23
August 1, 2023	\$199,623.25	3.790	\$40,075.35	\$4,567.52	\$44,642.87
February 1, 2024	\$199,623.25			\$3,866.92	\$3,866.92
August 1, 2024	\$159,547.90	3.790	\$40,075.35	\$3,824.89	\$43,900.24
February 1, 2025	\$159,547.90			\$3,090.62	\$3,090.62
August 1, 2025	\$119,472.55	3.790	\$40,075.35	\$3,040.23	\$43,115.58
February 1, 2026	\$119,472.55			\$2,314.32	\$2,314.32
August 1, 2026	\$79,397.20	3.790	\$40,075.35	\$2,276.58	\$42,351.93
February 1, 2027	\$79,397.20			\$1,538.01	\$1,538.01
August 1, 2027	\$39,321.85	3.790	\$40,075.35	\$1,512.94	\$41,588.29
February 1, 2028	\$39,321.85			\$761.71	\$761.71
August 1, 2028	\$0.00	3.700	\$39,321.85	\$753.43	\$40,075.28
TOTAL			\$359,924.65	\$69,100.26	\$429,024.91



North Country Council Regional Planning Commission & Economic Development District

North Country Council Regional Planning Commission and Economic Development District is one of nine regional planning commissions in New Hampshire established by RSA 36:46. The Commission's region consists of serving 50 communities and 25

unincorporated places in the northern third of New Hampshire. The Commission serves in an advisory role to local governments in order to promote coordinated planning, orderly growth, efficient land use, transportation access, and environmental protection. The Council's professional staff provides transportation, land use, economic development, community and environmental planning services; geographic information services (GIS); data collection and analysis; grant writing; grant administration; facilitation; and project management.

To date in 2019, North Country Council undertook the following activities:

- Completed assessments of over 200 stream culverts in the Baker River watershed to better understand flood vulnerability and aquatic habitat barriers.
- Facilitated three meetings of the North Country Council Transportation Advisory Committee (TAC) discuss regional transportation issues and identify priority projects for funding opportunities, including the Ten-Year Plan.
- Supported the work of two Regional Coordinating Councils (Carroll County and Grafton-Coos) to promote coordination of transportation services for the region's residents, including facilitating seven RCC meetings and assisting with federal grant applications to support transportation services for senior and limited-mobility residents. Secured a Federal Transit Administration grant to begin work on updating the Coordinated Public Transit and Human Services Transportation Plan for the region, which supports the ability of providers to access critical federal funds for transportation services.
- Represent the transportation needs of the region in the Ten Year Plan process, including
 participation in public hearings and promoting public input opportunities to the region's
 communities.
- Supported the work of the North Country Scenic Byways Council (NCSBC) to steward
 and promote the region's many scenic and cultural byways, including facilitating three
 NCSBC meetings and working to develop a website to provide information on scenic
 touring along the byways.
- Represented the region as an at-large member to the NH Complete Streets Advisory Committee, including providing a regional perspective on the development of the NH Pedestrian and Bicycle Transportation Plan.
- Continued the effort to develop an updated *Regional Transportation Plan*, which will identify the transportation-related needs, issues, and opportunities of the region in order to support the development of transportation projects and provide a helpful reference for communities.
- Completed regional over 100 traffic counts to meet federal requirements and provide upto-date information on traffic volumes.



- Promoted the NH CommuteSmart Challenge to regional businesses to encourage carpooling.
- Supported and participated in the White Mountain National Forest Alternative Transportation Working Group to address issues of overflow parking and promote safe transportation access to National Forest destinations.
- Undertook a pilot study to develop an accurate and efficient method of counting OHRVs on roadways.
- Provided mapping and GIS services to communities throughout the region in support of project development and funding opportunities.
- Responded to multiple request for reviews of Development of Regional Impact, prepared comments corresponded with state and local officials.
- Continued to assist Northern Border Regional Commission (NBRC) in providing assistance to potential and awarded grantees. In 2019 the Council provided pre-project development coaching to over 25 potential NBRC grantees.
- Convened four full Commission meetings and facilitated discussions on Communities Becoming Age Friendly, Council Highlights, Energy and update on Scenic By-ways.
- Hosted the October 24, 2019 Annual Meeting held at the Town and Country Resort in Shelburne NH. The focus of the evening was encouraging a "smart, safe, clean and cool" North Country through building investable projects.
- Collaborated with other Regional Planning Commission's through the NH Association of Regional Planning Commissions and Director meetings in Concord, NH.
- Supported efforts and attended the NH Planners Conference, NH Municipal Association Conference and Office of Strategic Initiative Conference.
- Bulk ordered and distributed New Hampshire Planning and Land Use Regulation books to local land use boards (estimated savings of \$70.00 per book).
- Re-Established the North County Council Brownfield Program through funding from the United States Environmental protection Agency (EPA).
- Updated the North Country Comprehensive Economic Development Strategy (CEDS) for the Economic Development District. Hosting five open house input sessions, convened and facilitated five committee meetings with four guest speakers.
- Staff attended over ten workshops, info sessions to increase Council capacity to better serve communities.
- Responded to various requests from communities for technical assistance and data research.
- Hosted four workshops invasive species, flood plain management 101, planning and zoning board training. Published and distributed quarterly newsletter.

Western White Mountains Chamber of Commerce **Annual Report**

The success that the Western White Mountains Chamber of Commerce saw in 2019 would not have been possible without the support of the businesses, citizens, and many volunteers from the town of Lincoln. Our relationship with the community



New Hampshire

is critical in fulfilling the chamber's mission, marketing efforts, as well as with the annual planning and executing of special events that provide such a benefit to our entire destination.

The New England Brewfest continues to be one of the chamber's signature events. This event has been hosted in Lincoln for the past 15 years, and at Loon Mountain Resort for the past four years. The cooperation and coordination with the Town of Lincoln and Loon Mountain Resort make this event run smoothly. This celebration of craft beer brought nearly 2,200 people to the area. These visitors not only participated in the Brewfest related events but supported our local economy by staying overnight in the area, eating at local area restaurants, and visiting our many attractions. This event has seen tremendous growth and will continue to be a significant draw for visitors to our area.

Along with the New England Brewfest, the chamber produced and supported a number of other special events during 2019 including the Murder Mystery Weekend and Progressive Dinners in the spring, Independence Day Celebration in July, Labor Day Rubber Ducky Regatta in September, Small Business Saturday in November, and the Woodstock Winter Festival in December. These annual events help to expose our destination to new visitors, encourages visitors to come back year after year, and more importantly engage with our local community members.

The chamber's website saw large growth throughout the year as we worked to create a website that is a resource for not only visitors but for local residents. The chamber improved its content highlighting local businesses and attractions in the area, as well as created a community calendar for events in the area hosted by the chamber, Lin-Wood Public School, area attractions, restaurant and retails members and educational events. We are continuing to improve our website with the addition of a deals page and a job opportunities page in 2020

It is a pleasure to work with the town of Lincoln and we hope the Chamber's relationship with its businesses and residents continues to grow and strengthen for many years to come.

Sincerely,

Kim Pickering **Executive Director**

> 159 Main Street, North Woodstock, New Hampshire 03262 P.O. Box 1017, Lincoln, New Hampshire 03251 603-745-6621 Info@WesternWhiteMtns.com www.WesternWhiteMtns.com

CADY 2019 ANNUAL REPORT TOWN OF LINCOLN

Communities for Alcohol- and Drug-Free Youth would like to thank the town of Lincoln for your support over the past year—together we are building possibilities, potential, and promise for our youth!

Addiction is one of the most complex issues facing New Hampshire today—the consequences of this epidemic are severe with overdose deaths stealing the lives of 471 people in 2018. Use of addictive substances during adolescence poses serious risks of harm, including interference with brain development and significantly increased risk of addiction. We must remember addiction is a progressive disease that's preventable. CADY works to build protective factors and reduce risk for our children and youth, and together with our community partners, we are accomplishing that important goal.

As I write this year's annual report, I am excited to share the progress we made this past year. We continue to provide our most vulnerable youth a second chance to learn, grow, and turn their lives around through our region's juvenile court diversion program, Restorative Justice. Many of the youth referred to Restorative Justice are already struggling with substance use disorders—this vital intervention is preventing entry to the addiction pipeline and saving lives.

Your support allowed CADY to collaborate with the Bridge Project and Lin-Wood Coalition for Healthy Communities on local initiatives. We also continue to promote the permanent Rx Medication Drop Box at the Lincoln Police Department where Lincoln and Woodstock area residents are safely disposing of unwanted or expired prescriptions. By using the drop box we can prevent the diversion of potentially harmful and lethal drugs to kids. We are proud to collaborate with the Lincoln Police Department, Speare Memorial Hospital, and the Central NH Public Health Network on this important prevention initiative so let's TAKE IT TO THE BOX!

Our community outreach includes an ongoing media campaign designed to raise awareness on substance misuse and solutions. We also host a video library and other outstanding resources for parents and community on our website: cadyinc.org.

Beyond our primary prevention mission, our work with the Substance Use Disorders Continuum of Care includes helping to launch Plymouth Area Recovery Connection (PARC) at Whole Village Family Resource Center. PARC is our region's first recovery center providing support to Pemi-Baker, Newfound, and Lin-Wood individuals and families.

While we are grateful for our many successes, we have a long way to go. Together we can protect our children and erase the devastating headlines of addiction and overdose deaths by stopping the problem before it starts. Thank you, Lincoln, for your ongoing support of prevention and active participation!

Sincerely,

Deb Naro Executive Director



Annual Report 2019

The mission of UNH Cooperative Extension is to strengthen people and communities in New Hampshire by providing trusted knowledge, practical education and cooperative solutions. We work in four broad topic areas; Youth and Family Development, Community and Economic Development, Natural Resources, and Food and Agriculture.

A few highlights of our impacts are:

- Judith Hull joined the staff in March. Judith's work supports the Grafton County Master Gardeners who offer education to community members with science-based gardening guidance.
- Michal Lunak collaborated with colleagues to host farm safety trainings, a New Hampshire Veterans in Agriculture workshop, and webinars on changes in tax laws.
- Mary Choate taught several food safety classes, including ServSafe® to 89 restaurant and healthcare staff and S.A.F.E. to 110 restaurant, food pantry, childcare, elder care and camp staff.
- Heather Bryant worked with partners across NH, VT and ME to complete a USDA SARE funded multi-year multi-location research and education project looking at fertility and pest management options in high tunnel tomatoes.
- Geoffrey Sewake completed the pilot of the Downtowns & Trails Program in Bristol, which
 examined ways to better catalyze the community's village center and multiuse trail that connects to
 Newfound Lake.
- Jim Frohn conducted 58 woodlot visits covering 7600 acres, and referred 36 landowners, owning 2514 acres, to consulting foresters.
- Under the guidance of Donna Lee, 86 screened 4-H leaders worked with 224 youth (ages 5-18) on projects which enhanced their personal development and increased their life-skills.
- Lisa Ford, taught more than 450 youth, adults, and seniors in a variety of nutrition education and food security lessons throughout Grafton County.

Respectfully submitted: Donna Lee, County Office Administrator



Town Specific Annual Report 2019 - Lincoln

North Country Home Health & Hospice Agency provides quality services that include home health, hospice, nursing, rehabilitation, social services, homemaking and long-term care in 48 towns, covering all of Coos County and northern Grafton County. In 2019, for the Town of Lincoln, we provided 1,277 visits with services to 41 clients. We are committed to our community in that we provide community health clinics and screenings such as blood pressure checks and foot care clinics, health education programs, and a bereavement support group.

Hospice Care focuses on quality of life and provides support to the patient and their caregivers in achieving their goals and wishes. Our compassionate team, made up of physicians, nurses, social workers, home health aides, spiritual counselors, therapists and volunteers, work with the patient to achieve their goal. Services provided to the patient and their caregivers include: management of pain and symptoms, assisting patients with the emotional, spiritual and psychosocial aspects of dying, and provides needed medications, medical equipment and medical supplies. Also included is family/caregiver education on the provision of care and short-term inpatient treatment for management of symptoms that cannot be managed in the home environment or is needed for caregiver respite. Bereavement counseling for surviving family members and friends is also provided. An individual electing hospice care is not giving up on living, rather, making the decision to focus on quality of life. Hospice care provides a high level of quality medical care with a different focus from the traditional medical model.

Home Health Care is critical to serving the growing health care needs of this community. Our skilled clinical team can monitor health problems and provide disease management within the comfort of the home setting, which helps prevent more costly health care such as hospitalization and long term institutional care.

North Country Home Health & Hospice Agency and our Board of Directors are extremely grateful to the Town of Lincoln for its support of our agency. This allows us to fulfill our mission to provide services to all individuals regardless of their ability to pay. North Country Home Health & Hospice Agency is committed to providing services in Lincoln to support clients and their families to remain in the comfort of their homes, in a safe and supportive environment, and to improve overall health outcomes in the community.

GRAFTON COUNTY SENIOR CITIZENS COUNCIL, INC.



10 Campbell Street • P.O. Box 433 Lebanon, NH 03766

> phone: 603-448-4897 fax: 603-448-3906

> > www.gcscc.org

GRAFTON COUNTY SENIOR CITIZENS COUNCIL, INC. ANNUAL REPORT 2019

Grafton County Senior Citizens Council, Inc. is a private nonprofit organization that provides programs and services to support the health and well being of our communities' older citizens. The Council's programs enable elderly individuals to remain independent in their own homes and communities for as long as possible.

The Council operates eight senior centers in Plymouth, Littleton, Canaan, Lebanon, Bristol, Orford, Haverhill and Lincoln; and sponsors the Grafton County ServiceLink Resource Center and RSVP's Volunteer Center. Through the centers, ServiceLink and RSVP, older adults and their families take part in a range of community-based long-term services including home delivered meals, community dining programs, transportation, outreach and counseling, chore/home repair services, recreational and educational programs, and volunteer opportunities.

During 2018-19, 154 older residents of Lincoln were served by one or more of the Council's programs offered through Linwood Area Senior Services or RSVP. Thirty-seven Lincoln residents were assisted by ServiceLink:

- Older adults from Lincoln enjoyed 1,783 balanced meals in the company of friends in the senior dining room.
- They received 5,535 hot, nourishing meals delivered to their homes by caring volunteers.
- Lincoln residents were transported to health care providers or other community resources on 2,899 occasions by our lift-equipped bus.
- They received assistance on 204 occasions with problems, crises or issues of long-term care through visits with a trained outreach worker and contacts with ServiceLink.
- Lincoln's citizens also volunteered to put their talents and skills to work for a better community through 1,371 hours of volunteer service.

The cost to provide Council services for Lincoln residents in 2018-19 was \$124,890.58.

Such services can be critical to elderly individuals who want to remain in their own homes and out of institutional care in spite of chronic health problems and increasing physical frailty, saving tax dollars that would otherwise be expended for nursing home care. They also contribute to a higher quality of life for older friends and neighbors. As our population grows older, supportive services such as those offered by the Council become even more critical. <u>Lincoln's population over age 60 increased by 84% over the past 20 years, according to U.S. Census data from 1990 to 2010.</u>

Grafton County Senior Citizens Council very much appreciates Lincoln's support for our programs that enhance the independence and dignity of older citizens and enable them to meet the challenges of aging in the security and comfort of their own communities and homes.

Kathleen Vasconcelos, Executive Director

Supporting Aging in Community



Family, Internal and Pediatric Medicine • Behavioral Health • Dental Care midstatehealth.org

Where your care comes together.

Town of Lincoln

Mid-State's mission is to provide high quality health care services to the community, regardless of a person's ability to pay. Mid-State's sliding fee scale program ensures everyone has access to health care, especially those who might go without due to cost. Through our sliding fee scale program, Mid-State provided \$256,950 in uncompensated charity care to the region in the past year. Local support is essential to ensure we are able to continue to help the under and uninsured in your community.

Mid-State's services go beyond medical care by offering a wide variety of options to help patients reach their best health. Mid-State launched a school-based oral health program in the Newfound Area schools providing onsite oral health education and hygiene services. Most recently, Mid-State launched a Same Day Access Program for immediate medical needs. Mid-State is also working to address the opioid epidemic by offering outpatient substance use disorder treatment in both its locations, including those who need a sliding fee scale.

Service we offer:

- Primary Medical Care for all ages
- Behavioral Health Services counseling for individuals and families
- Substance Use Disorder Treatment including Medication Assisted Treatment for opioid dependence
- Dental & Oral Health Care (Bristol office)
- Dental Hygiene (Plymouth office)
- Onsite Pharmacy in Plymouth
- Financial Assistance Sliding Fee Scale is available for all services for those eligible
- Enrollment Assistance for the Marketplace, Medicare and Medicaid
- Same Day Access Program for immediate medical needs

Mid-State's Year in Review (June, 2018 - July, 2019)

- Number of unduplicated patients served:
 - o Medical: 9,779 Dental: 1,221 Behavioral Health: 1,550
- Number of Visits:
 - o Medical: 28,883 Dental: 7,551 Behavioral Health: 3,906
- Total uncompensated charity provided: \$256,950

Town of Lincoln Usage Statistics (July, 2018 – July, 2019)

- Total number of patients: 144
- Total number of charity care recipients: 10
- Total in uncompensated charity care provided: \$2,606

Plymouth Office: 101 Boulder Point Drive • PH (603) 536-4000 • FAX (603) 536-4001

Bristol Office: 100 Robie Road • PH (603) 744-6200 • FAX (603) 744-9024

Mailing Address: 101 Boulder Point Drive • Suite 1 • Plymouth, NH 03264

Town of
Lincoln, New Hampshire
Financial Statements
December 31, 2018
And
Independent Auditor's
Report



TOWN OF LINCOLN, NEW HAMPSHIRE FINANCIAL STATEMENTS December 31, 2018

TABLE OF CONTENTS

INDE	PENDENT AUDITOR'S REPORT	Page(s)		
MAN	MANAGEMENT'S DISCUSSION AND ANALYSIS			
	BASIC FINANCIAL STATEMENTS	i-v		
EXHI A	Statement of Net Position	1		
В	Statement of Activities	2		
C	Balance Sheet – Governmental Funds	3		
C-1	Reconciliation of the Balance Sheet of Governmental Funds to the Statement of Net Position	4		
D	Statement of Revenues, Expenditures and Changes in Fund Balances – Governmental Funds	5		
D-1	Reconciliation of the Statement of Revenues, Expenditures and Changes in Fund Balances of Governmental Funds to the Statement of Activities	6		
E	Statement of Fiduciary Net Position - Fiduciary Funds	7		
NOTE	ES TO BASIC FINANCIAL STATEMENTS	8-33		
	REQUIRED SUPPLEMENTARY INFORMATION			
SCHE	DULES:			
1	Schedule of Revenues, Expenditures and Changes in Fund Balance – Budget and Actual (Budgetary Basis) – General Fund	34		
2	Schedule of Changes in the Town's Proportionate Share of the Net OPEB Liability	35		
3	Schedule of Town OPEB Contributions	36		
4	Schedule of Changes in the Town's Total OPEB Liability and Related Ratios	37		
5	Schedule of Changes in the Town's Proportionate Share of the Net Pension Liability	38		
6	Schedule of Town Pension Contributions	39		
NOTE	S TO REQUIRED SUPPLEMENTARY INFORMATION	40-41		

TOWN OF LINCOLN, NEW HAMPSHIRE FINANCIAL STATEMENTS December 31, 2018

TABLE OF CONTENTS (CONTINUED)

SUPPLEMENTAL SCHEDULES

SCHE	EDULES:	
A	Combining Balance Sheet – Governmental Funds – All Nonmajor Funds	42
A- 1	Combining Balance Sheet – Governmental Funds – All Nonmajor Special Revenue Funds	43
В	Combining Statement of Revenues, Expenditures and Changes in Fund Balances – Governmental Funds – All Nonmajor Funds	44
B-1	Combining Statement of Revenues, Expenditures and Changes in Fund Balances – Governmental Funds – All Nonmajor Special Revenue Funds	45





608 Chestnut Street • Manchester, New Hampshire 03104 (603) 622-7070 • Fax: (603) 622-1452 • www.vachonclukay.com

INDEPENDENT AUDITOR'S REPORT

To the Board of Selectmen Town of Lincoln, New Hampshire

Report on the Financial Statements

We have audited the accompanying financial statements of the governmental activities, each major fund, and the aggregate remaining fund information of the Town of Lincoln, New Hampshire, as of and for the year ended December 31, 2018, and the related notes to the financial statements, which collectively comprise the Town's basic financial statements as listed in the table of contents.

Management's Responsibility for the Financial Statements

Management is responsible for the preparation and fair presentation of these financial statements in accordance with accounting principles generally accepted in the United States of America; this includes the design, implementation, and maintenance of internal control relevant to the preparation and fair presentation of financial statements that are free from material misstatement, whether due to fraud or error.

Auditor's Responsibility

Our responsibility is to express opinions on these financial statements based on our audit. We conducted our audit in accordance with auditing standards generally accepted in the United States of America. Those standards require that we plan and perform the audit to obtain reasonable assurance about whether the financial statements are free from material misstatement.

An audit involves performing procedures to obtain audit evidence about the amounts and disclosures in the financial statements. The procedures selected depend on the auditor's judgment, including the assessment of the risks of material misstatement of the financial statements, whether due to fraud or error. In making those risk assessments, the auditor considers internal control relevant to the entity's preparation and fair presentation of the financial statements in order to design audit procedures that are appropriate in the circumstances, but not for the purpose of expressing an opinion on the effectiveness of the entity's internal control. Accordingly, we express no such opinion. An audit also includes evaluating the appropriateness of accounting policies used and the reasonableness of significant accounting estimates made by management, as well as evaluating the overall presentation of the financial statements.

We believe that the audit evidence we have obtained is sufficient and appropriate to provide a basis for our audit opinions.

Opinions

In our opinion, the financial statements referred to above present fairly, in all material respects, the respective financial position of the governmental activities, each major fund, and the aggregate remaining fund information of the Town of Lincoln, New Hampshire, as of December 31, 2018, and the respective changes in financial position for the year then ended in accordance with accounting principles generally accepted in the United States of America.

Other Matters

Required Supplementary Information

Accounting principles generally accepted in the United States of America require that the management's discussion and analysis, budgetary comparison information, the schedule of changes in the Town's proportionate share of the net OPEB liability, schedule of Town OPEB contributions, schedule of changes in the Town's total OPEB liability and related ratios, schedule of changes in the Town's proportionate share of the net pension liability, and the schedule of Town pension contributions on pages i-v and 34-39 be presented to supplement the basic financial statements. Such information, although not a part of the basic financial statements, is required by the Governmental Accounting Standards Board who considers it to be an essential part of financial reporting for placing the basic financial statements in an appropriate operational, economic, or historical context. We have applied certain limited procedures to the required supplementary information in accordance with auditing standards generally accepted in the United States of America, which consisted of inquiries of management about the methods of preparing the information and comparing the information for consistency with management's responses to our inquiries, the basic financial statements, and other knowledge we obtained during our audit of the basic financial statements. We do not express an opinion or provide any assurance on the information because the limited procedures do not provide us with sufficient evidence to express an opinion or provide any assurance.

Supplementary Information

Our audit was conducted for the purpose of forming opinions on the financial statements that collectively comprise the Town of Lincoln, New Hampshire's basic financial statements. The combining nonmajor governmental fund financial statements are presented for purposes of additional analysis and are not a required part of the basic financial statements.

The combining nonmajor governmental fund financial statements are the responsibility of management and were derived from and relate directly to the underlying accounting and other records used to prepare the basic financial statements. Such information has been subjected to the auditing procedures applied in the audit of the basic financial statements and certain additional procedures, including comparing and reconciling such information directly to the underlying accounting and other records used to prepare the basic financial statements or to the basic financial statements themselves, and other additional procedures in accordance with auditing standards generally accepted in the United States of America. In our opinion, the combining nonmajor governmental fund financial statements are fairly stated, in all material respects, in relation to the basic financial statements taken as a whole.

Vachon Clukay of Company PC

Manchester, New Hampshire

July 15, 2019

TOWN OF LINCOLN, NEW HAMPSHIRE MANAGEMENT'S DISCUSSION AND ANALYSIS

Years Ending December 31, 2017 and 2018

Presented herewith please find the Management Discussion & Analysis Report for the Town of Lincoln for the years ending December 31, 2017 and 2018. The responsibility for accuracy of the data, the completeness and fairness of this documentation (including all disclosures) rests with management. To the best of our knowledge and belief, the data contained herein is accurate in material aspects. This report and its content have been designed to fairly present the Town's financial position, including the result of operations of all the funds of the Town. All the disclosures necessary to enable and to assist the reader in acquiring an accurate understanding of the Town's financial activities have been included.

The Town's management is responsible for establishing accounting and internal control structures designed to ensure that the physical, data, informational, intellectual, and human resource assets of the Town are protected from loss, theft and misuse, and to ensure that adequate accounting information is maintained and reported in conformity with generally accepted accounting principles (GAAP). Management also strives to ensure that these assets are put to good and effective use. The internal control structure is designed to provide reasonable assurances that these objectives are attained.

Overview of the Financial Statements

The financial statements presented herein include all of the activities of the Town of Lincoln using the integrated approach as prescribed by GASB Statement 34.

This discussion and analysis is intended to serve as an introduction to the Town of Lincoln's financial statements. The basic financial statements comprise three components:

- 1. Government-wide financial statements
- 2. Fund financial statements
- 3. Notes to the basic financial statements

This report also contains supplementary information in addition to the financial statements.

Government-Wide Financial Statements

The government-wide financial statements are designed to provide readers with a broad overview of the Town's finances, in a manner similar to most private-sector companies.

The statement of net position presents information on all of the Town's assets and deferred outflows of resources and liabilities and deferred inflows of resources, with the difference between the two reported as net position. Over time, increases and decreases in net position may serve as a useful indicator of whether the financial position of the Town is improving or deteriorating.

The statement of activities presents information showing how the Town's net position changed during the most recent fiscal year. All of the current year's revenue and expenses are taken into account regardless of when cash is received or paid.

ì

TOWN OF LINCOLN, NEW HAMPSHIRE MANAGEMENT'S DISCUSSION AND ANALYSIS

Years Ending December 31, 2017 and 2018

Fund Financial Statements

A fund is a grouping of related accounts that is used to maintain the control over resources that have been segregated for specific activities or objectives. The Town uses fund accounting to ensure and to demonstrate compliance with finance-related legal requirements. The Town maintains two fund types: governmental and fiduciary funds. Governmental funds are used to account for essentially the same functions reported as governmental activities in the government-wide financial statements. However, unlike the government-wide financial statements, governmental fund financial statements focus on near-term inflows and outflows of expendable resources, as well as on balances of expendable resources available at the end of the fiscal year. Such information may be useful in evaluating the Town's near-term financing requirements.

Because the focus of governmental funds is narrower than that of the government-wide financial statements, it is useful to compare the information presented for governmental funds with similar information presented for governmental activities in the government-wide financial statements. By doing so, our readers may better understand the long-term impact of the government's near-term financing decisions. Both the governmental fund balance sheet and the statement of revenues, expenditures and changes in fund balances provide a reconciliation to facilitate this comparison between the governmental activities statement of net position and statement of activities.

The Town maintains several individual government funds. Information is presented separately in the government fund balance sheet and the statement of revenues, expenditures and changes in fund balances for the General Fund which is considered a major fund.

The Town adopts an annual appropriation budget for its governmental funds. A budgetary comparison has been provided for the General Fund to demonstrate compliance with this budget.

Notes to the Basic Financial Statements

The notes provide additional information that is essential to a full understanding of the data provided in the government-wide and fund financial statements.

Government-Wide Financial Analysis

Statement of Net Position

Net position of the Town of Lincoln as of December 31, 2017 and 2018 are as follows:

	Government	Governmental Activities		
	2017	2018		
Current and other assets:				
Capital assets	\$ 27,273,711	\$ 27,308,496		
Other assets	9,839,355	10,891,283		
Total assets	37,113,066	38,199,779		
	V.51			
Deferred outlflows of resources	619,102	506,737		

ii

2018 Annual Report

TOWN OF LINCOLN, NEW HAMPSHIRE MANAGEMENT'S DISCUSSION AND ANALYSIS

Years Ending December 31, 2017 and 2018

	2017	2018
Current liabilities	3,210,201	3,749,675
Long-term liabilities	7,025,960	7,135,779
Total Liabilities	10,236,161	10,885,454
	-	
Deferred inflows of resources	670,795	237,060
Net position:		
Invested in capital assets	22,994,201	22,798,878
Restricted	100,643	82,461
Unrestricted	3,730,368	4,702,663
Total net position	\$ 26,825,212	\$ 27,584,002

Statement of Activities

Changes in net position for the years ending December 31, 2017 and 2018 are as follows:

	2017	2018
Program revenues:		
Charges for services	\$ 605,818	\$ 617,821
Operating grants and contributions	157,669	87,759
Total Program revenues	763,487	705,580
General revenues:		
Property and other taxes	5,253,295	5,690,774
Licenses and permits	585,161	479,070
Intergovernmental revenue	89,291	89,029
Interest and investment earnings	41,207	64,071
Miscellaneous	75,919	109,121
Loss on disposal of capital assets		(26,313)
Total general revenues	6,044,873	6,405,752
Total revenues	6,808,360	7,111,332
Program expenses:		
General government	2,189,770	1,950,497
Public safety	1,303,040	1,389,726
Highways and streets	1,064,905	984,692
Health and welfare	70,323	103,668
Sanitation	551,463	625,851
Water distribution and treatment	540,332	599,897
Culture and recreation	565,829	584,910
Interest and fiscal charges	113,078	113,301
Total expenses	6,398,740	6,352,542
-		

iii

TOWN OF LINCOLN, NEW HAMPSHIRE MANAGEMENT'S DISCUSSION AND ANALYSIS

Years Ending December 31, 2017 and 2018

Change in net assests	409,620	758,790
Net position - beginning of year, as restated	26,621,183	26,825,212
Restatemenent due to implementatation of GASB 75 and		
overstatement of receivables	(205,591)	
Net position - ending of year	\$ 26,825,212	\$ 27,584,002

Town of Lincoln Governmental Activities

As shown in the above statement the Town experienced an increase in financial position of \$758,790 on the full accrual basis of accounting in 2018, a 3% increase over 2017.

The General Fund shows a fund balance of \$5,502,738 this includes capital reserve and expendable trusts fund balances of \$3,950,255. This represents a \$1,017,200 increase in fund balance from the prior year. Most of this increase is the result of amounts voted by the Town to put into capital reserve funds.

General Fund Budgetary Highlights

Budgetary information for the General Fund and any major Special Revenue Fund is to be included in the Required Supplementary Information section. Budgetary information in the financial statements has been presented for the General Fund.

Actual revenues on the budgetary basis exceeded the budgeted amount by \$320,991. This was primarily due to increased property/other taxes, interest & investment earnings and miscellaneous income.

During the year, the original budget decreased by \$436,933. This decrease is the result of carryforward appropriations at year end.

The Town under expended its budget by \$228,565. This is a result of savings in the individual departments.

Capital Assets

The Town of Lincoln considers a capital asset to be an asset whose costs exceed or equal \$10,000 and has a useful life of greater than one year. Assets are depreciated using the straight-line method over the course of their useful life.

Construction in progress was recorded for the Levee project, Beechwood Rd and Pollard Rd Sidewalk projects along with a cemetery garage building. See Note 5 to the basic financial statements for additional information regarding the capital assets.

Long-Term Obligations

During FY 2018 the Town had a reduction in general obligation bonds of \$655,168. A new capital lease was entered into for equipment. See Note 6 to the basic financial statements for additional information regarding the long-term obligations.



TOWN OF LINCOLN, NEW HAMPSHIRE MANAGEMENT'S DISCUSSION AND ANALYSIS

Years Ending December 31, 2017 and 2018

Economic Factors

In 2018, the development of housing, mostly upscale residential, continued slightly, adding \$850 thousand to the total valuation of property in Lincoln. There are large projects, mostly hotels, that have come before the Planning Board for preliminary discussion that will likely continue the increasing valuation in 2019 and beyond.

There were no legal matters settled by the Town in 2018. The lawsuit filed by Ronald Patrick Romprey v Town of Lincoln Planning Board and Town of Lincoln filed on October 29, 2018. And the lawsuit filed by Theodore P Smith v Town of Lincoln was filed on November 26, 2018.

Other potential lawsuit settlements are still pending as the Town enters 2019.

Contacting the Town of Lincoln's Financial Management

This financial report is to provide our citizens and creditors with a general overview of the Town's finances and to show a measure of accountability for the money it receives. If you have any questions about this report or need to get additional information, contact the Board of Selectmen at, PO Box 39, Lincoln, NH 03251, telephone number 603-745-2757.

Town of Lincoln, New Hampshire

EXHIBIT A

TOWN OF LINCOLN, NEW HAMPSHIRE

Statement of Net Position

December 31, 2018

	Governmental Activities
ASSETS	·
Current Assets:	
Cash and cash equivalents	\$ 9,187,656
Investments	339,395
Taxes receivable, net	646,049
Accounts receivable	107,708
Due from other governments	49,475
Notes receivable	87,000
Total Current Assets	10,417,283
Noncurrent Assets:	
Notes receivable	474,000
Capital assets:	
Non-depreciable capital assets	3,555,147
Depreciable capital assets, net	23,753,349
Total Noncurrent Assets	27,782,496
Total Assets	38,199,779
DEFERRED OUTFLOWS OF RESOURCES	
Deferred outflows related to OPEB liability	35,502
Deferred outflows related to pension liability	471,235
Total Deferred Outflows of Resources	506,737
LIABILITIES	
Current Liabilities:	40-
Accounts payable	332,492
Accrued expenses	100,319
Retainage payable	152,142
Due to other governments	2,378,802
Current portion of bonds payable	769,064
Current portion of capital leases payable	16,856
Total Current Liabilities	3,749,675
Noncurrent Liabilities:	2 709 (0)
Bonds payable	3,708,606
Other long-term liabilities	30,493
Capital leases payable	36,241 112,184
Compensated absences payable	355,597
OPEB liability	
Net pension liability	2,892,658
Total Noncurrent Liabilities	7,135,779
Total Liabilities	10,885,454
DEFERRED INFLOWS OF RESOURCES	C (00
Deferred inflows related to OPEB liability	6,688
Deferred inflows related to pension liability	230,372
Total Deferred Inflows of Resources	237,060
NET POSITION	
Net investment in capital assets	22,798,878
Restricted	82,461
Unrestricted	4,702,663
Total Net Position	\$ 27,584,002

See accompanying notes to the basic financial statements 1

EXHIBIT B

TOWN OF LINCOLN, NEW HAMPSHIRE

Statement of Activities

For the Year Ended December 31, 2018

			Program R			Net (Expense) Revenue and Changes in Net Position	
		Ch	grass for		perating ants and	Governmental	
Functions/Programs	Expenses	Charges for Services		Contributions		Activities	
2 4	Zinperioes		70171005			1100011000	
Governmental Activities:							
General government	\$ 1,950,497	\$	9,786	\$	2,000	\$ (1,938,711)	
Public safety	1,389,726		46,393		14,341	(1,328,992)	
Highways and streets	984,692		1,755		36,933	(946,004)	
Health and welfare	103,668					(103,668)	
Sanitation	625,851		228,666			(397,185)	
Water distribution and treatment	599,897		17,377		34,485	(548,035)	
Culture and recreation	584,910		313,844			(271,066)	
Interest and fiscal charges	113,301			-		(113,301)	
Total Governmental Activities	\$ 6,352,542	\$	617,821	\$	87,759	(5,646,962)	
		Gener	al Revenues:				
		Prope	erty and other tax	xes		5,690,774	
		-	ises and permits			479,070	
			ts and contribution	ons:		,	
		Roo	ms and meals ta	x distribu	tion	88,697	
		Rail	road tax			332	
		Intere	est and investmen	nt earning	gs	64,071	
		Misce	ellaneous	_		109,121	
		Loss	on disposal of ca	anital asse	ets	(26,313)	
			otal General Rev	-		6,405,752	
			Change in net po			758,790	
			osition at beginn		ar, as restated	26,825,212	
		Net Position at end of year			\$ 27,584,002		
		110011	oomon we ond or	,			

EXHIBIT C

TOWN OF LINCOLN, NEW HAMPSHIRE

Balance Sheet

Governmental Funds

December 31, 2018

	General <u>Fund</u>	Capital Projects Bonds <u>Fund</u>	Nonmajor Governmental <u>Funds</u>	Total Governmental <u>Funds</u>
ASSETS	A = 101.00=		A 1 2 1 2 2 2 2	.
Cash and cash equivalents	\$ 7,494,837	\$ 379,527	\$ 1,313,292	\$ 9,187,656
Investments	339,395			339,395
Taxes receivable, net	646,049			646,049
Accounts receivable	107,708			107,708
Due from other governments	49,475	66 005	104.020	49,475
Due from other funds	9 627 464	66,985	104,920	171,905
Total Assets	8,637,464	446,512	1,418,212	10,502,188
DEFERRED OUTFLOWS OF RESOURCES				A.————————————————————————————————————
Total Deferred Outflows of Resources				
Total Assets and Deferred Outflows of Resources	\$ 8,637,464	\$ 446,512	\$ 1,418,212	\$ 10,502,188
LIABILITIES				
Accounts payable	\$ 166,486	\$ 166,006		\$ 332,492
Accrued expenses	40,654	Ψ 100,000		40,654
Retainage payable	. 5,55	152,142		152,142
Due to other governments	2,378,802	,		2,378,802
Due to other funds	171,905			171,905
Total Liabilities	2,757,847	318,148		3,075,995
DEFERRED INFLOWS OF RESOURCES				
Unearned tax revenue	376,879			376,879
Total Deferred Inflows of Resources	376,879			376,879
FUND BALANCES				
Nonspendable			57,068	57,068
Restricted	5,902	51,642	19,491	77,035
Committed	4,189,688		1,341,653	5,531,341
Assigned	94,425	82,029		176,454
Unassigned (deficit)	1,212,723	(5,307)		1,207,416
Total Fund Balances	5,502,738	128,364	1,418,212	7,049,314
Total Liabilities and Fund Balances	\$ 8,637,464	\$ 446,512	\$ 1,418,212	\$ 10,502,188

EXHIBIT C-1

TOWN OF LINCOLN, NEW HAMPSHIRE

Reconciliation of the Balance Sheet of Governmental Funds to the Statement of Net Position

December 31, 2018

Total Fund Balances - Governmental Funds (Exhibit C)	\$	7,049,314
Amounts reported for governmental activities in the statement of net position are different because:		
Capital assets used in governmental activities are not financial resources and, therefore, are not reported in the funds		27,308,496
Property taxes are recognized on an accrual basis in the statement of net assets, not the modified accrual basis		376,879
Other long-term assets are not available to pay for current period expenditures and therefore are not reported in the funds. Long-term assets at year end consist of notes receivable		561,000
Deferred outflows of resources and deferred inflows of resources that do not require or provide the use of current financial resources are not reported within the funds:		
Deferred outflows of resources attributable to OPEB liability		35,502
Deferred outflows of resources attributable to net pension liability		471,235
Deferred inflows of resources attributable to OPEB liability		(6,688)
Deferred inflows of resources attributable to net pension liability		(230,372)
Long-term liabilities are not due and payable in the current		
period and, therefore, are not reported in the funds. Long-term		
liabilities at year end consist of:		
Bonds payable		(4,477,670)
Other long-term obligations		(30,493)
Capital leases payable		(53,097)
Accrued interest on long-term obligations		(59,665)
Compensated absences payable		(112,184)
OPEB liability		(355,597)
Net pension liability	:: <u> </u>	(2,892,658)
Net Position of Governmental Activities (Exhibit A)	\$	27,584,002

EXHIBIT D

TOWN OF LINCOLN, NEW HAMPSHIRE

Statement of Revenues, Expenditures and Changes in Fund Balances

Governmental Funds

For the Year Ended December 31, 2018

Revenues:	General <u>Fund</u>	Capital Projects Bonds <u>Fund</u>	Nonmajor Governmental <u>Funds</u>	Total Governmental <u>Funds</u>
Taxes	¢ 5720 217			¢ 5 720 217
	\$ 5,738,217		\$ 80,035	\$5,738,217
Licenses and permits	399,035		,	479,070
Intergovernmental Charges for services	162,447 579,696		14,341 38,125	176,788 617,821
Interest and investment income	•	e 1.620	4,934	64,071
Miscellaneous	57,505 194,621	\$ 1,632	4,934	194,621
Total Revenues	7,131,521	1,632	137,435	7,270,588
Total Revenues		1,032	13/,433	
Expenditures:				
Current operations:				
General government	1,779,234		300	1,779,534
Public safety	1,265,643		28,924	1,294,567
Highways and streets	359,800		,	359,800
Health and welfare	103,668			103,668
Sanitation	561,422			561,422
Water distribution and treatment	344,740			344,740
Culture and recreation	546,575			546,575
Capital outlay	404,064	770,526	33,140	1,207,730
Debt service:				
Principal retirement	655,168			655,168
Interest and fiscal charges	172,238			172,238
Total Expenditures	6,192,552	770,526	62,364	7,025,442
Excess revenues over (under) expenditures	938,969	(768,894)	75,071	245,146
Other financing sources (uses):				
Proceeds from bond issuance		823,303		823,303
Proceeds from other long-term obligations		30,493		30,493
Proceeds from capital lease	55,728			55,728
Transfers in	22,769		266	23,035
Transfers out	(266)		(22,769)	(23,035)
Total other financing sources (uses)	78,231	853,796	(22,503)	909,524
Net change in fund balances	1,017,200	84,902	52,568	1,154,670
Fund balances at beginning of year, as restated	4,485,538	43,462		5,894,644
Fund balances at end of year	\$ 5,502,738	\$ 128,364	\$1,418,212	\$7,049,314

EXHIBIT D-1

TOWN OF LINCOLN, NEW HAMPSHIRE

Reconciliation of the Statement of Revenues, Expenditures and Changes in Fund Balances of Governmental Funds

to the Statement of Activities

For the Year Ended December 31, 2018

Net Change in Fund Balances - Governmental Funds (Exhibit D)	1,154,670
Amounts reported for governmental activities in the statement of activities are different because:	
Governmental funds report capital outlays as expenditures. However, in the statement of activities, the cost of those assets is allocated over their estimated useful lives as depreciation expense. This is the amount by which capital outlays exceeded depreciation expense in the current period.	59,598
Governmental funds report the effect of bond issuance premiums when debt is first issued, whereas these amounts are deferred and amortized in the statement of activities.	54,404
Proceeds from capital lease obligations are reported as other financing sources in the governmental funds, but capital lease obligations increase long-term liabilities in the statement of net position.	(55,728)
Revenues in the statement of activities that do not provide current financial resources are not reported as revenues in the funds,	(47,443)
Repayment of bond principal is an expenditure in the governmental funds, but the repayment reduces long-term liabilities in the statement of net position,	655,168
Repayment of principal on capital leases is an expenditure in the governmental funds, but the repayment reduces long-term liabilities in the statement of net position.	2,631
In the statement of activities, interest is accrued on outstanding bonds, whereas in governmental funds, an interest expenditure is reported when due.	4,533
Governmental funds report OPEB and pension contributions as expenditures. However, in the statement of activities, OPEB and pension expense reflects the change in the OPEB liability and net pension liability and related deferred outflows and inflows of resources, and does not require the use of current financial resources. This is the amount by which OPEB and pension expense differed from OPEB pension contributions in the current period. Net changes in OPEB	(85,967)
Net changes in OPEB	(45,071)
Proceeds from long-term obligations are reported as other financing sources in the funds, but long-term obligations increase long-term liabilities in the statement of net position.	(823,303)
Proceeds from other long-term obligations are other financing sources in the governmental funds, but the but the other long-term obligation funds increase long-term liabilities in the statement of net position.	(30,493)
Governmental funds only report the disposal of assets to the extent proceeds are received from the sale. In the statement of activities, a gain or loss is reported for each disposal. This is the net amount of the gains and losses on disposed capital assets reduced by the actual proceeds received from the sale of capital assets.	(24,813)
Repayment of principal on long term receivables is recorded as revenue in the governmental funds but the repayment reduces the long term receivable in the statement of net position	(87,000)
Some expenses reported in the statement of activities, such as compensated absences which do not require the use of current financial resources and, therefore, are not reported as expenditures in governmental funds.	27,604
Change in Net Position of Governmental Activities (Exhibit B)	758,790

EXHIBIT E TOWN OF LINCOLN, NEW HAMPSHIRE Statement of Fiduciary Net Position Fiduciary Funds December 31, 2018

		Agency <u>Funds</u>
Cash and cash equivalents Total Assets	ASSETS	\$ 10,246 \$ 10,246
Deposits	LIABILITIES	\$ 10,246
Total Liabilities		\$ 10,246

December 31, 2018

NOTE 1—SUMMARY OF SIGNIFICANT ACCOUNTING POLICIES

The accounting policies of the Town of Lincoln, New Hampshire conform to accounting principles generally accepted in the United States of America for local governmental units, except as indicated hereinafter. The following is a summary of significant accounting policies.

Financial Reporting Entity

The Town of Lincoln, New Hampshire (the "Town") was incorporated in 1764. The Town operates under the Town Meeting form of government and performs local governmental functions authorized by State law.

The financial statements include those of the various departments governed by the Board of Selectmen and other officials with financial responsibility. The Town has no other organizational units which meet criteria for inclusion in the financial statements as defined by the Governmental Accounting Standards Board.

Basis of Presentation

The Town's basic financial statements consist of government-wide statements, including a statement of net position and a statement of activities, and fund financial statements which provide a more detailed level of financial information.

1. Government-Wide Financial Statements:

The statement of net position and the statement of activities display information about the Town as a whole. These statements include the financial activities of the primary government, except for fiduciary funds.

The statement of net position presents the financial condition of the governmental activities of the Town at year end. The statement of activities presents a comparison between direct expenses and program revenues for each program or function of the Town's governmental activities. Direct expenses are those that are specifically associated with a service, program or department and therefore clearly identifiable to a particular function. Program revenues include charges paid by the recipient of the goods or services offered by the program, grants and contributions that are restricted to meeting the operational or capital requirements of a particular program and interest earned on grants that is required to be used to support a particular program. Revenues which are not classified as program revenues are presented as general revenues of the Town. The comparison of direct expenses with program revenues identifies the extent to which each governmental function is self-financing or draws from the general revenues of the Town.

2. Fund Financial Statements:

During the year, the Town segregates transactions related to certain Town functions or activities in separate funds in order to aid financial management and to demonstrate legal compliance. Fund financial

8

December 31, 2018

statements are designed to present financial information of the Town at this more detailed level. The focus of governmental fund financial statements is on major funds. Each major fund is presented in a separate column. Nonmajor funds are aggregated and presented in a single column. The fiduciary funds are reported by type.

Fund Accounting

The Town uses funds to maintain its financial records during the year. A fund is defined as a fiscal and accounting entity with a self-balancing set of accounts. The Town employs the use of two categories of funds: governmental and fiduciary.

1. Governmental Funds:

Governmental funds are those through which most governmental functions typically are financed. Governmental fund reporting focuses on the sources, uses and balances of current financial resources. Expendable assets are assigned to the various governmental funds according to the purposes for which they may or must be used. Current liabilities are assigned to the fund from which they will be paid. The difference between governmental fund assets and deferred outflows of resources and liabilities and deferred inflows of resources is reported as fund balance. The following are the Town's major governmental funds:

The General Fund is the Town's main operating fund. It accounts for all financial resources of the general government, except those required to be accounted for in another fund.

The Capital Projects Bonds Fund is used to account for all financial resources and expenditures associated with various construction projects.

2. Fiduciary Funds:

Fiduciary fund reporting focuses on net position and changes in net position. The fiduciary fund category consists of one classification: agency funds. The Town's agency fund is custodial in nature (assets equal liabilities) and does not involve the measurement of results of operations. The Town's agency fund consist of escrow funds from developers which are held by the Town.

Measurement Focus

1. Government-Wide Financial Statements:

The government-wide financial statements are prepared using the economic resources measurement focus. All assets, deferred outflows of resources, liabilities, and deferred inflows of resources associated with the operation of the Town are included on the Statement of Net Position.

2. Fund Financial Statements:

All governmental funds are accounted for using a flow of current financial resources measurement focus. With this measurement focus, only current assets, deferred outflows of resources, current liabilities, and deferred inflows of resources generally are included on the balance sheet. The statement of revenues,

December 31, 2018

expenditures and changes in fund balances reports on the sources (i.e., revenues and other financing sources) and uses (i.e., expenditures and other financing uses) of current financial resources. This approach differs from the manner in which the governmental activities of the government-wide financial statements are prepared. Governmental fund financial statements therefore include a reconciliation with brief explanations to better identify the relationship between the government-wide statements and the statements for governmental funds.

Basis of Accounting

Basis of accounting determines when transactions are recorded in the financial records and reported on the financial statements. Government-wide financial statements are prepared using the accrual basis of accounting. Governmental funds use the modified accrual basis of accounting. Differences in the accrual and the modified accrual basis of accounting arise in the recognition of revenue, and in the presentation of expenses versus expenditures.

1. Revenues – Exchange and Non-exchange Transactions:

Revenue resulting from exchange transactions, in which each party gives and receives essentially equal value, is recorded on the accrual basis when the exchange takes place. On a modified accrual basis, revenue is recorded in the fiscal year in which the resources are measurable and become available. Available means that the resources will be collected within the current year or are expected to be collected soon enough thereafter to be used to pay liabilities of the current year. For the Town, available means expected to be received within sixty days of year end.

Non-exchange transactions, in which the Town receives value without directly giving equal value in return, include property taxes, grants, entitlements and donations. On an accrual basis, revenue from property taxes is recognized in the year for which the taxes are levied (see Note 9). Revenue from grants, entitlements and donations is recognized in the year in which all eligibility requirements have been satisfied. Eligibility requirements include timing requirements, which specify the year when the resources are required to be used or the fiscal year when use is first permitted; matching requirements, in which the Town must provide local resources to be used for a specified purpose; and expenditure requirements, in which the resources are provided to the Town on a reimbursement basis. On a modified accrual basis, revenue from non-exchange transactions must also be available before it can be recognized.

Under the modified accrual basis, the following revenue sources are considered to be both measurable and available at fiscal year-end: property taxes, charges for service, and interest on investments.

Licenses and permits and miscellaneous revenues are recorded as revenues when received in cash because they are generally not measurable until actually received.

Grants and entitlements received before the eligibility requirements are met are recorded as advances from grantor. On governmental fund financial statements, receivables that will not be collected within the available period have also been reported as deferred inflows of resources.

10

December 31, 2018

2. Expenses/Expenditures:

On the accrual basis of accounting, expenses are recognized at the time they are incurred. The measurement focus of governmental fund accounting is on decreases in net financial resources (expenditures) rather than expenses. Expenditures are generally recognized in the accounting period in which the related fund liability is incurred, if measurable. Allocations of cost, such as depreciation and amortization are not recognized in governmental funds.

Budgetary Data

The Town's budget represents functional appropriations as authorized by annual or special Town meetings. The Selectmen may transfer funds between operating categories as they deem necessary. The Town adopts its budget under State regulations, which differ somewhat from accounting principles generally accepted in the United States of America in that the focus is on the entire governmental unit rather than on the basis of fund types.

State law requires balanced budgets but permits the use of beginning fund balance to reduce the property tax rate. For the year ended December 31, 2018, the Town applied \$450,000 of its unassigned fund balance to reduce taxes.

Investments

Investments are stated at their fair value in all funds. Certificates of deposit with a maturity of greater than ninety days from the date of issuance are included in investments.

Taxes Receivable

Taxes levied during the current year and prior and uncollected at December 31, 2018 are recorded as receivables net of reserves for estimated uncollectible of \$154,000.

Capital Assets

General capital assets result from expenditures in the governmental funds. These assets are reported in the government-wide statement of net position, but are not reported in the governmental fund financial statements.

All capital assets, including infrastructure, are capitalized at cost (or estimated historical cost) and updated for additions and retirements during the year. Donated capital assets are recorded at their acquisition values as of the date received. The Town maintains a capitalization threshold of \$10,000. The Town's infrastructure consists of roads, water and sewer lines and drainage systems. Improvements are capitalized; the costs of normal maintenance and repairs that do not add to the value of the asset or materially extend an asset's life are not.

The Town is not required to retroactively report its general infrastructure (e.g. roads and bridges). Infrastructure records have been maintained effective January 1, 2004 and are included in these financial statements.

December 31, 2018

All reported capital assets except for land and construction in process are depreciated. Improvements are depreciated over the remaining useful lives of the related capital assets. Useful lives for infrastructure were estimated based on the Town's historical records of necessary improvements and replacement.

Depreciation is computed using the straight-line method over the following useful lives:

Description	<u>Years</u>
Buildings and improvements	10-50
Vehicles and equipment	3-10
Land improvements	10-20
Infrastructure	10-75

Compensated Absences

Employees may accumulate up to five weeks of vacation and 11 days of personal time that may be paid to the employee upon retirement or termination. Additionally, employees hired prior to November 2014, may accumulate up to eight weeks of sick time that may be paid to the employee upon retirement or termination.

For governmental fund financial statements, compensated absences are reported as liabilities and expenditures as payments come due each period upon the occurrence of employee retirement or termination. The entire compensated absence liability is reported on the government-wide financial statements.

Bond Premium

Bond premiums are amortized as a component of interest expense over the life of the related bond using the effective interest rate method. Bonds payable are reported in the accompanying financial statements gross of any applicable unamortized bond premium.

Accrued Liabilities and Long-Term Obligations

All payables, accrued liabilities, and long-term obligations are reported in the government-wide financial statements. In general, governmental fund payables and accrued liabilities that, once incurred, are paid in a timely manner and in full from current resources, are reported as obligations of the funds. However, compensated absences that will be paid from governmental funds are reported as liabilities in the fund financial statements only to the extent that they are due for payment during the current year. General obligation bonds, capital leases and other long-term obligations that will be paid from governmental funds are recognized as a liability in the fund financial statements when due.

Postemployment Benefits Other Than Pensions (OPEB)

For purposes of measuring the net OPEB liability, deferred outflows of resources and deferred inflows of resources related to OPEB, and OPEB expense, information about the fiduciary net position of the New Hampshire Retirement System (NHRS) OPEB Plan and additions to/deductions from NHRS's fiduciary net position have been determined on the same basis as they are reported by NHRS. For this purpose, NHRS recognizes benefit payments when due and payable in accordance with the benefit terms.

12

December 31, 2018

Investments are reported at fair value, except for non-registered commingled funds valued at net asset value (NAV) as a practical expedient to estimate fair value.

Pensions

For purposes of measuring the net pension liability, deferred outflows of resources and deferred inflows of resources related to pensions, and pension expense, information about the fiduciary net position of the New Hampshire Retirement System (NHRS) and additions to/deductions from NHRS's fiduciary net position have been determined on the same basis as they are reported by NHRS. For this purpose, benefit payments (including refunds of employee contributions) are recognized when due and payable in accordance with the benefit terms.

Net Position

Net position represents the difference between assets and deferred outflows of resources, and liabilities and deferred inflows of resources. Net investment in capital assets consists of capital assets, net of accumulated depreciation, reduced by the outstanding balances on any borrowings used for the acquisition, construction or improvement of those assets. Net position is reported as restricted when there are limitations imposed on their use either through the enabling legislation adopted by the Town or through external restrictions imposed by creditors, grantors or laws or regulations of other governments. Unrestricted net position is the net amount of the assets, deferred outflows of resources, liabilities and deferred inflows of resources that are not included in the determination of net investment in capital assets or the restricted components of net position.

The Town's policy is to first apply restricted resources when an expense is incurred for purposes for which both restricted and unrestricted net position is available.

Fund Balance Policy

The Town has segregated fund balance into five classifications: Nonspendable, Restricted, Committed, Assigned, and Unassigned. These components of fund balance are defined as follows:

- Nonspendable Fund Balance: Amounts that are not in a spendable form or are required to be maintained intact.
- <u>Restricted Fund Balance</u>: Amounts constrained to specific purposes stipulated by external resource providers or through enabling legislation. Restrictions may be changed or lifted only with the consent of the resource providers or by the enabling legislation.
- <u>Committed Fund Balance</u>: Amounts that can be used only for the specific purposes determined by a formal action of the Town's highest level of decision making authority (annual Town Meeting). Commitments may be changed or lifted only by the governing body taking the same formal action that imposed the constraint originally. The governing body's actions must either be approved or rescinded, as applicable, prior to the last day of the fiscal year for which the commitment is made. The amount subject to the constraint may be determined in the subsequent period.

December 31, 2018

- Assigned Fund Balance: Amounts the Town intends to use for specific purposes. For all governmental funds other than the General Fund, any remaining positive amounts are to be classified as "assigned". The Selectmen expressly delegates this authority to the Town Manager.
- Unassigned Fund Balance: Amounts that are available for any purpose; these amounts are reported only in the General Fund and any fund with a deficit fund balance.

1. Spending Prioritizations

In circumstances where expenditures are incurred for purposes for which both restricted and unrestricted fund balance is available, restricted fund balance is considered to have been spent first. When expenditures are incurred for purposes for which amounts in any of the unrestricted fund balance classification can be used, committed amounts should be reduced first, followed by assigned amounts then unassigned amounts.

2. Deficit Fund Balance

At year end, if any of the Town's special revenue funds has a deficit unassigned fund balance, the Town Manager is authorized to transfer funds from the General Fund to offset the deficit, providing the General Fund has the resources to do so.

3. Minimum Fund Balance

The Board will strive to maintain a minimum unassigned balance of between 8-15% of the total annual appropriations of the community, including the Town, County, School District, and Precincts.

Interfund Activity

Exchange transactions between funds are reported as revenues in the seller funds and as expenditures/ expenses in the purchaser funds. Flows of cash or goods from one fund to another without a requirement for repayment are reported as interfund transfers. Interfund transfers are reported as other financing sources/uses in governmental funds. Repayments from funds responsible for particular expenditures/ expenses to the funds that initially paid for them are not presented in the financial statements.

Estimates

The preparation of financial statements in conformity with accounting principles generally accepted in the United States of America require management to make estimates and assumptions that affect certain reported amounts and disclosures. Accordingly, actual results may differ from those estimates.

NOTE 2—STEWARDSHIP, COMPLIANCE AND ACCOUNTABILITY

Deficit Fund Balance

At December 31, 2018, the Capital Projects Bonds Fund, had a deficit 'Unassigned' fund balance of (\$5,307) which is the result of the timing of expenditures related to the project and the related drawdowns of bond proceeds.

14

December 31, 2018

NOTE 3—DEPOSITS AND INVESTMENTS

Deposits and investments as of December 31, 2018 are classified in the accompanying financial statements as follows:

Statement of Net Position:	
Cash and cash equivalents	\$ 9,187,656
Investments	339,395
Statement of Fiduciary Net Position:	
Cash and cash equivalents	10,246
	¢ 0 527 207

Deposits and investments as of December 31, 2018 consist of the following:

Cash on hand	\$ 250
Deposits with financial institutions	9,537,047
	\$ 9,537,297

The Town's investment policy requires that deposits and investments be made in New Hampshire based financial institutions that are participants in one of the federal depositary insurance programs. Responsibility for the investments of the Trust Funds is with the Board of Trustees.

Custodial Credit Risk

Custodial credit risk for deposits is the risk that in the event of a bank failure, the Town's deposits may not be returned. The Town's policy indicates that there must be some form of collateral securing funds in excess of the FDIC limit, witnessed by a written agreement and held at an independent third-party institution in the name of the Town. Of the Town's deposits with financial institutions at year end, \$8,509,686 was collateralized by securities held by the bank in the bank's name.

NOTE 4— NOTES RECEIVABLE

The Alexander L. Ray 1999 Revocable Trust

During the year ended December 31, 2016, the Town sold a parcel of land in exchange for a note receivable in the amount of \$135,000 and a \$1,000 deposit. The terms of the note include a 5-year repayment schedule with 3% interest due annually. Annual principal payments of \$27,000 plus interest are due through December 5, 2021. As of December 31, 2018, \$81,000 is outstanding.

Loon Mountain

During the year ended December 31, 2016, The Town reached an agreement with Loon Mountain to pay for a portion on the Beechwood reconstruction project in exchange for a note receivable. The terms of the note include a total sum of \$600,000 with a 9-year repayment schedule with no interest. The first payment was due in February 1, 2017 and the final payment will be due in 2026. As of December 31, 2018, the balance outstanding was \$480,000.

15

2018 Annual Report

December 31, 2018

NOTE 5—CAPITAL ASSETS

The following is a summary of changes in capital assets:

	Balance 1/1/18	Additions	Reductions	Balance 12/31/18
Capital assets not being depreciated:				
Land	\$ 1,325,000			\$ 1,325,000
Construction in process	2,739,432	\$ 748,714	\$ (1,257,999)	2,230,147
Total capital assets not being depreciated	4,064,432	748,714	(1,257,999)	3,555,147
Other capital assets:		; 		
Buildings and improvements	5,089,578			5,089,578
Vehicles and equipment	2,376,694	136,706	(74,278)	2,439,122
Land improvements	282,980			282,980
Infrastructure	25,795,587	1,269,009		27,064,596
Total other capital assets at historical cost	33,544,839	1,405,715	(74,278)	34,876,276
Less accumulated depreciation for:		.=	=======================================	-
Buildings and improvements	(2,277,666)	(107,369)		(2,385,035)
Vehicles and equipment	(1,402,241)	(197,475)	47,465	(1,552,251)
Land improvements	(192,827)	(10,984)		(203,811)
Infrastructure	(6,462,826)	(519,004)		(6,981,830)
Total accumulated depreciation	(10,335,560)	(834,832)	47,465	(11,122,927)
Total other capital assets, net	23,209,279	570,883	(26,813)	23,753,349
Total capital assets, net	\$ 27,273,711	\$1,319,597	\$ (1,284,812)	\$ 27,308,496

Depreciation expense was charged to governmental functions as follows:

General government	\$	40,054
Public safety		132,429
Highways and streets		408,383
Sanitation		42,210
Water distribution and treatment		169,984
Culture and recreation	· <u> </u>	41,772
	\$	834,832

NOTE 6—LONG-TERM OBLIGATIONS

Payments on general obligation debt are paid out of the General Fund. General obligation debt is a direct obligation of the Town, for which full faith and credit is pledged, and is payable from taxes levied on all taxable property located within the Town. Compensated absences will be paid from the fund where the employee's salary is paid.

Changes in Long-Term Obligations – The following is a summary of debt transactions of the Town for the year ended December 31, 2018:

16

December 31, 2018

	Balance					Balance	Current
Type	1/1/18	A	Additions	R	eductions	12/31/18	Portion
Bonds payable	\$ 4,101,032	\$	823,303	\$	655,168	\$ 4,269,167	\$ 769,064
Unamortized bond premium	262,907				54,404	208,503	
Total bonds payable	4,363,939		823,303		709,572	4,477,670	769,064
State of New Hampshire Revolving loan			30,493			30,493	
Capital leases			55,728		2,631	53,097	16,856
Compensated absences	139,788	_	9,120		36,724	112,184	
Totals	\$ 4,503,727	\$	918,644	\$	748,927	\$ 4,673,444	\$ 785,920

General long-term debt - Bonds payable at December 31, 2018 consist of the following General Obligation issues:

	Original	Interest	Maturity	Ba	ılance at
Description	Issue	Rate	<u>Date</u>	Decem	ber 31, 2018
2003 Water Projects Bond	\$ 2,050,000	3.5-4.9%	2023	\$	500,000
2003 Wastewater Treatment Bonds	1,200,000	3.5-4.9%	2023		300,000
2012 Refunded Water Bonds	1,390,600	2.0-5.0%	2022		473,500
Multi-Road Improvement Project	1,150,000	2.78%	2020		210,000
River Intake Reconstruction Project	270,000	2.25%	2019		57,364
Beechwood One Road Bonds	1,200,000	2.50%	2026		825,000
Levee Bond	1,310,000	2.50%	2036		1,080,000
Pollard Road Sidewalk Project Bond	423,303	2.10%	2025		423,303
2018 Levee Bond	400,000	3.79%	2028		400,000
					4,269,167
	Add: Bond		d Premium		208,503
				\$	4,477,670

Summary of Debt Service Requirements to Maturity – The annual requirements to amortize General Obligation Bonds as of December 31, 2018 are as follows:

Year Ending			
December 31,	Principal	Interest	<u>Totals</u>
2019	\$ 769,064	\$ 164,180	\$ 933,244
2020	712,701	139,491	852,192
2021	535,701	107,980	643,681
2022	446,200	85,817	532,017
2023	430,700	66,468	497,168
2024-2028	894,801	157,965	1,052,766
2029-2033	300,000	56,835	356,835
2033-2036	180,000	10,872	190,872
	4,269,167	789,608	5,058,775
Add: Bond premium	208,503		208,503
	\$ 4,477,670	\$ 789,608	\$ 5,267,278

State of NH Revolving Loan – The Town has drawn \$30,493 of approximately \$60,000 in funds under the State of New Hampshire Water Pollution Control Revolving Loan Fund Program for the Town's

December 31, 2018

wastewater and stormwater system asset management program. The Town shall be provided federal financial assistance, whereby up to 100% of the borrowed funds are to be forgiven, not to exceed \$60,000. The principal forgiveness will be applied at the time of the initial loan repayment.

Payments are not scheduled to commence until the first day of the month following the first anniversary of the substantial completion date of the project or the first anniversary of the scheduled completion date of the project, whichever is earlier. Interest is accrued at 1% during the construction period of the project. The interest rate applicable during repayment will be determined in accordance with RSA 486:14 and will be at the lesser of 2.00% or the adjusted market rate at the time of loan closure.

Capital Lease Obligations - Capital lease obligations represent lease agreements entered into for the financing of equipment acquisitions. These contracts are subject to cancellation should funds not be appropriated to meet payment obligations. Amounts are annually budgeted in the applicable functions. The following is the individual capital lease obligation outstanding at December 31, 2018:

Police video camera lease, due in annual installments of \$21,960 through November 2021, including interest at 11.21% \$ 53,097

Debt service requirements to retire capital lease obligations outstanding at December 31, 2018 are as follows:

Year Ending					
December 31,	<u>P</u>	rincipal	<u>I</u> 1	nterest	<u>Totals</u>
2019	\$	16,856	\$	5,104	\$ 21,960
2020		18,846		3,114	21,960
2021		17,395		906	18,301
	\$	53,097	\$	9,124	\$ 62,221

Authorized and Unissued Debt – Long-term debt authorized and unissued at December 31, 2018 is as follows:

<u>Purpose</u>		Amount
Wastewater & Stormwater Collection CWSRF	\$	29,507
Pollard Road		101,697
Multi-Road Improvement Project		300,000
	\$	431,204

NOTE 7—OTHER POST EMPLOYMENT BENEFITS

Total OPEB Liabilities, Deferred Outflows of Resources, Deferred Inflows of Resources and OPEB Expense

	Deferred		OPEB		Deferred		OPEB	
	C	outflows]	Liability	Iı	nflows	J	Expense
Cost-Sharing Multiple Employer Plan	\$	35,502	\$	268,427	\$	853	\$	104,904
Single Employer Plan	_		2	87,170	_	5,835	_	15,142
Total	\$	35,502	\$	355,597	\$	6,688	\$	120,046

December 31, 2018

The net amount of deferred outflows of resources and deferred inflows of resources related to OPEB is reflected as an increase to unrestricted net position in the amount of \$28,814.

COST-SHARING MULTIPLE EMPLOYER PLAN

Plan Description

The New Hampshire Retirement System (NHRS) administers a cost-sharing multiple-employer other postemployment benefit plan (OPEB Plan). The OPEB Plan provides a medical insurance subsidy to qualified retired members.

The NHRS issues a publicly available financial report that includes financial statements and required supplementary information for NHRS. That report may be obtained by writing to New Hampshire Retirement System at 54 Regional Drive, Concord, New Hampshire 03301 or from their website at www.nhrs.org.

The OPEB Plan is divided into four membership types. Political subdivision employees, teachers and State employees belong to Group I. Police officers and firefighters belong to Group II. The OPEB plan is closed to new entrants.

Benefits Provided

Benefit amounts and eligibility requirements for the OPEB Plan are set by state law (RSA 100-A:52, RSA 100-A:52-a and RSA 100-A:52-b), and members are designated in statute by type. The medical insurance subsidy is a payment made by NHRS to the former employer or its insurance administrator toward the cost of health insurance for a qualified retiree, his/her qualified spouse, and his/her certified dependent children with a disability who are living in the household and being cared for by the retiree. If the health insurance premium amount is less than the medical subsidy amount, then only the health insurance premium amount will be paid. If the health insurance premium amount exceeds the medical subsidy amount, then the retiree or other qualified person is responsible for paying any portion that the employer does not pay.

Group I benefits are based on creditable service, age and retirement date. Group II benefits are based on hire date, age and creditable service. Medical subsidy rates established by RSA 100-A:52 II are dependent upon whether retirees are eligible for Medicare. Retirees not eligible for Medicare may receive a maximum medical subsidy of \$375.56 for a single person plan and \$751.12 for a two person plan. Retirees eligible for Medicare may receive a maximum medical subsidy of \$236.84 for a single person plan and \$473.68 for a two person plan.

Funding Policy

Per RSA-100:16, contribution rates are established and may be amended by the New Hampshire State legislature and are determined by the NHRS Board of Trustees based on an actuarial valuation. The Town's contribution rates for the covered payroll of police officers and general employees were 4.10% and 0.30%, respectively, for the year ended December 31, 2018. Contributions to the OPEB plan for the Town were \$25,954 for the year ended December 31, 2018. Employees are not required to contribute to the OPEB plan.

December 31, 2018

OPEB Liabilities, OPEB Expense, and Deferred Outflows of Resources and Deferred Inflows of Resources Related to OPEB

At December 31, 2018, the Town reported a liability of \$268,427 for its proportionate share of the net OPEB liability. The net OPEB liability was measured as of June 30, 2018, and the total OPEB liability used to calculate the net OPEB liability was determined by a roll forward of the actuarial valuation from June 30, 2017. The Town's proportion of the net OPEB liability was based on actual contributions by the Town during the relevant fiscal year relative to the actual contributions of all participating plan members, excluding contributions to separately finance specific liabilities of individual employers or NHRS. At June 30, 2018, the Town's proportion was approximately 0.0586 percent, which was an increase of 0.0214 percentage points from its proportion measured as of June 30, 2017.

For the year ended December 31, 2018, the Town recognized OPEB expense of \$104,904. At December 31, 2018, the Town reported deferred outflows of resources and deferred inflows of resources related to OPEB from the following sources:

	Ou	eferred tflows of esources	Defe Inflov <u>Reso</u> u	ws of
Differences between expected and actual experience	\$	1,576		
Net difference between projected and actual earnings on OPEB plan investments			\$	853
Changes in proportion and differences between Town contributions and proportionate share of contributions		20,850		
Town contributions subsequent to the measurement date		13,076		
Totals	\$	35,502	\$	853

The net amount of deferred outflows of resources and deferred inflows of resources related to OPEB is reflected as an increase to unrestricted net position in the amount of \$34,649. The Town reported \$13,076 as deferred outflows of resources related to OPEB resulting from Town contributions subsequent to the measurement date. This amount will be recognized as a reduction of the net OPEB liability in the measurement period ended June 30, 2019. Other amounts reported as deferred outflows of resources and deferred inflows of resources related to OPEB will be recognized in OPEB expense for the measurement periods as follows:

20

December 31, 2018

<u>June 30,</u>	
2019	\$ 22,160
2020	(266)
2021	(266)
2022	 (55)
	\$ 21,573

Actuarial Assumptions

The total OPEB liability was determined by a roll forward of the actuarial valuation as of June 30, 2017, using the following actuarial assumptions, applied to all periods included in the measurement, unless otherwise specified:

Inflation	2.50 percent
Wage inflation	3.25 percent
Salary increases	5.60 percent, average, including inflation
Investment rate of return	7.25 percent, net of OPEB plan investment expense, including inflation

Mortality rates were based on the RP-2014 healthy annuitant and employee generational mortality tables for males and females with credibility adjustments, adjusted for fully generational mortality improvements using scale MP-2015, based on the last experience study.

The actuarial assumptions used in the June 30, 2017 valuation were based on the results of the most recent actuarial experience study, which was for the period July 1, 2010 – June 30, 2015.

The long-term expected rate of return on OPEB Plan investments was selected from a best estimate range determined using the building block approach. Under this method, an expected future real return range is calculated separately for each asset class. These ranges are combined to produce the long-term expected rate of return by weighting the expected future real rates of return net of investment expenses by the target asset allocation percentage and by adding expected inflation. Following is a table presenting target allocations and geometric real rates of return for each asset class:

Asset Class	Target Allocation	Weighted Average Long-Term Expected Real Rate of Return
Fixed income	25%	(0.25)-1.80%
Domestic equity	30%	4.25-4.50%
International equity	20%	4.50-6.00%
Real estate	10%	3.25%
Private equity	5%	6.25%
Private debt	5%	4.25%
Opportunistic	5%	2.15%
Total	100%	

December 31, 2018

The discount rate used to measure the collective total OPEB liability as of June 30, 2018 was 7.25%. The projection of cash flows used to determine the discount rate assumed that employer contributions will be made under the current statute RSA 100-A:16 and that plan member contributions will be made under RSA 100-A:16. Based on those assumptions, the OPEB Plan's fiduciary net position was projected to make all projected future benefit payments of current plan members. Therefore, the long-term expected rate of return on OPEB Plan investments was applied to all periods of projected benefit payments to determine the collective total OPEB liability.

Sensitivity of the Town's Proportionate Share of the Net OPEB Liability to Changes in the Discount Rate

The following presents the Town's proportionate share of the net OPEB liability calculated using the discount rate of 7.25 percent, as well as what the Town's proportionate share of the net OPEB liability would be if it were calculated using a discount rate that is 1-percentage-point lower or 1-percentage-point higher than the single discount rate:

	1% Decrease	Discount Rate	1% Increase
	(6.25%)	(7.25%)	(8.25%)
Net OPEB Liability	\$ 279,380	\$ 268,427	\$ 237,745

SINGLE EMPLOYER PLAN

Plan Description

The Town administers the retiree health care benefits program, a single employer defined benefits plan that is used to provide postemployment benefits other than pensions (OPEB) for all permanent full-time employees. No assets are accumulated in a trust that meets the criteria in paragraph 4 of Statement 75.

Benefits Provided

The Town provides post-employment healthcare benefits to eligible retirees and their covered eligible dependents. All active employees who retire directly from the Town and meet the eligibility criteria may participate. Retirees must be eligible to retire under the New Hampshire Retirement System (NHRS). Union retirees must attain age 45 with 20 years of service or age 60 with no service requirements to be eligible for benefits. Non-Union retirees must attain age 50 with 10 years of service, or age 60 with no service requirements, or age plus year of service is greater than 70, with at least 20 years of service, to be eligible for benefits. All retirees are responsible for the full price of medical premium.

Employees Covered By Benefit Terms

Active employees 38

December 31, 2018

Total OPEB Liability

The Town total OPEB liability of \$87,170 was measured as of December 31, 2018 and was determined by a rollforward of the actuarial valuation as of January 1, 2018.

Actuarial Assumptions and Other Inputs for OPEB

The total OPEB liability in the December 31, 2018 valuation was determined using the following actuarial assumptions and other inputs, applied to all periods included in the measurement, unless otherwise specified:

Wage inflation 2.50 percent
Discount rate 4.10 percent

Healthcare cost trend rates 7.00 percent for 2018, decreasing 0.50 percent per

year to an ultimate rate of 5.00 percent for 2022 and later years

The discount was based on the Bond Buyer's 20 Bond Index as of the measurement date, December 31, 2018.

The mortality rates used are from the RP-2014 fully generation mortality table with projection scale MP-2018.

Changes in the Total OPEB Liability

	Tot	Total OPEB		
	Ī	iability		
Balance at December 31, 2017	\$	79,323		
Changes for the year:				
Service Cost		12,827		
Interest		3,145		
Changes in assumptions or other inputs		(6,665)		
Benefit payments		(1,460)		
Net changes		7,847		
Balance at December 31, 2018	\$	87,170		

Changes of assumptions and other inputs reflect a change in the discount rate of 3.44% as of January 1, 2018 to 4.10% as of December 31, 2018.

Sensitivity of the Total OPEB Liability to Changes in the Discount Rate

The following presents the total OPEB liability of the Town, as well as what the Town's total OPEB liability would be if it were calculated using a discount rate that is 1-percentage-point lower or 1-percentage-point higher than the current discount rate:

December 31, 2018

	Current					
	1% Decrease (3.10%)		Discount Rate (4.10%)		1% Increase (5.10%)	
Total OPEB Liability	\$	97,513	\$	87,170	\$	78,165

Sensitivity of the Total OPEB Liability to Changes in the Healthcare Cost Trend Rate

The following presents the total OPEB liability of the Town, as well as what the Town's total OPEB liability would be if it were calculated using healthcare cost trend rates that are 1-percentage-point lower (6 percent decreasing to 4 percent) or 1-percentage-point higher (8 percent decreasing to 6 percent) than the current healthcare cost trend rate:

				ealthcare ost Trend		
	1%	Decrease		Rates	1%	6 Increase
	((6.00%		(7.00%		(8.00%
	de	creasing	de	creasing	d	ecreasing
	to	4.00%)	to	5.00%)	to	6.00%)
Total OPEB Liability	\$	74,500	\$	87,170	\$	102,610

OPEB Expense and Deferred Outflows of Resources and Deferred Inflows of Resources Related to **OPEB**

For the year ended December 31, 2018, the Town recognized OPEB expense of \$15,142. At December 31, 2018, the Town reported deferred outflows of resources and deferred inflows of resources related to OPEB from the following sources:

	Deferred	,	Deferred
	Outflows of	I	nflows of
	Resources	E	Resources
Changes of assumptions		\$	5,835
Totals	\$ -	\$	5,835

Amounts reported as deferred outflows of resources and deferred inflows of resources related to OPEB will be recognized in OPEB expense as follows:

<u>Dec 31,</u>	
2019	\$ 830
2020	830
2021	830
2022	651
2023	637
Thereafter	 2,057
	\$ 5,835

December 31, 2018

NOTE 8—DEFINED BENEFIT PENSION PLAN

Plan Description

The Town contributes to the New Hampshire Retirement System (NHRS), a public employee retirement system that administers a single cost-sharing multiple-employer defined benefit pension plan. The plan provides service, disability, death and vested retirement allowances to plan members and beneficiaries. Benefit provisions are established and may be amended by the New Hampshire State legislature.

The NHRS issues a publicly available financial report that includes financial statements and required supplementary information for NHRS. That report may be obtained by writing to New Hampshire Retirement System, 54 Regional Drive, Concord, New Hampshire 03301, or from their website at www.nhrs.org.

Substantially all full-time state and local employees, public school teachers, permanent firefighters and permanent police officers within the State are eligible and required to participate in the Pension Plan.

The Pension Plan is divided into two membership groups. State and local employees and teachers belong to Group I. Police and firefighters belong to Group II. All assets are held in a single trust and are available to pay retirement benefits to all members.

Benefits Provided

Group I members at age 60 or 65 (for members who commence service after July 1, 2011) qualify for a normal service retirement allowance based on years of creditable service and average final salary for the highest of either three or five years, depending on when their service commenced. The yearly pension amount is 1/60 or 1.667% of average final compensation (AFC), multiplied by years of creditable service. At age 65, the yearly pension amount is recalculated at 1/66 or 1.515% of AFC multiplied by years of creditable service.

Group II members vested by January 1, 2012, who are age 60, or members who are at least age 45 with at least 20 years of creditable service, can receive a retirement allowance at a rate of 2.5% of AFC for each year of creditable service, not to exceed 40 years. Members commencing service on or after July 1, 2011 or members who have not attained status as of January 1, 2012 can receive a retirement allowance at age 52.5 with 25 years of service or age 60. The benefit shall be equal to 2% of AFC times creditable service up to 42.5 years. However, a member who commenced service on or after July 1, 2011 shall not receive a retirement allowance until attaining the age of 52.5 but may receive a reduced allowance after age 50 if the member has at least 25 years of creditable service where the allowance shall be reduced, for each month by which the benefit commencement date precedes the month after which the member attains 52.5 years of age by 1/4 of 1%. For Group II members who commenced service prior to July 1, 2011, who have not attained vested status prior to January 1, 2012, benefits are calculated depending on age and years of creditable service as follows:

December 31, 2018

Years of Creditable Service as of		Minimum	Benefit
January 1, 2012	Minimum Age	Service	Multiplier
At least 3 but less than 10 years	46	21	2.4%
At least 6 but less than 8 years	47	22	2.3%
At least 4 but less than 6 years	48	23	2.2%
Less than 4 years	49	24	2.1%

Members of both groups may qualify for vested deferred allowances, disability allowances and death benefit allowances subject to meeting various eligibility requirements. Benefits are based on AFC or earnable compensation and/or service.

Funding Policy

Covered police officers are required to contribute 11.55% of their covered salary, whereas general employees are required to contribute 7.0% of their covered salary. The Town is required to contribute at an actuarially determined rate. The Town's contribution rates for the covered payroll of police officers and employees were 25.33% and 11.08%, respectively for the year ended December 31, 2018. The Town contributes 100% of the employer cost for police officers and general employees of the Town.

Per RSA-100:16, plan member contribution rates are established and may be amended by the New Hampshire State legislature and employer contribution rates are determined by the NHRS Board of Trustees based on an actuarial valuation. The Town's contributions to the NHRS for the year ending December 31, 2018 were \$253,805.

Pension Liabilities, Pension Expense, and Deferred Outflows of Resources and Deferred Inflows of Resources Related to Pensions

At December 31, 2018, the Town reported a liability of \$2,892,658 for its proportionate share of the net pension liability. The net pension liability was measured as of June 30, 2018, and the total pension liability used to calculate the net pension liability was determined by a roll forward of the actuarial valuation as of June 30, 2017. The Town's proportion of the net pension liability was based on actual contributions by the Town during the relevant fiscal year relative to the actual contributions of all participating plan members, excluding contributions to separately finance specific liabilities of individual employers or NHRS. At June 30, 2018, the Town's proportion was approximately 0.0601 percent, which was an increase of approximately 0.0006 percentage points from its proportion measured as of June 30, 2017.

For the year ended December 31, 2018, the Town recognized pension expense of \$278,859. At December 31, 2018, the Town reported deferred outflows of resources and deferred inflows of resources related to pensions from the following sources:

26

December 31, 2018

	Οι	Deferred Outflows of Resources		Deferred of esources
Differences between expected and actual experience	\$	23,089	\$	23,422
Changes of assumptions		200,186		
Net difference between projected and actual earnings on pension plan investments				66,939
Changes in proportion and differences between Town contributions and proportionate share of contributions		121,654		140,011
Town contributions subsequent to the measurement date Totals	\$	126,306 471,235	\$	230,372

The net amount of deferred outflows of resources and deferred inflows of resources related to pensions is reflected as an increase to unrestricted net position in the amount of \$240,863. The Town reported \$126,306 as deferred outflows of resources related to pensions resulting from Town contributions subsequent to the measurement date. This amount will be recognized as a reduction of the net pension liability in the year ended June 30, 2019. Other amounts reported as deferred inflows of resources related to pensions will be recognized as pension expense as follows:

Year ended	
June 30	
2019	\$ 101,034
2020	53,172
2021	(32,519)
2022	 (7,130)
	\$ 114,557

Actuarial Assumptions

The total pension liability was determined by a roll forward of the actuarial valuation as of June 30, 2017, using the following actuarial assumptions:

Inflation	2.5 percent
Wage inflation	3.25 percent
Salary increases	5.6 percent, average, including inflation
Investment rate of return	7.25 percent, net of pension plan investment expense, including inflation

December 31, 2018

Mortality rates were based on the RP-2014 employee generational mortality tables for males and females with credibility adjustments, adjusted for fully generational mortality improvements using Scale MP-2015, based on the last experience study.

The actuarial assumptions used in the June 30, 2017 valuation were based on the results of the most recent actuarial experience study, which was for the period July 1, 2010 - June 30, 2015.

The long-term expected rate of return on pension plan investments was selected from a best estimate range determined using the building block approach. Under this method, an expected future real return range is calculated separately for each asset class. These ranges are combined to produce the long-term expected rate of return by weighting the expected future real rates of return net of investment expenses by the target asset allocation percentage and by adding expected inflation. Following is a table presenting target allocations and geometric real rates of return for each asset class:

		Weighted Average Long-Term
Asset Class	Target Allocation	Expected Real Rate of Return
Fixed income	25%	(0.25)-1.80%
Domestic equity	30%	4.25-4.50%
International equity	20%	4.50-6.00%
Real estate	10%	3.25%
Private equity	5%	6.25%
Private debt	5%	4.25%
Opportunistic	5%	2.15%
Total	100%	

Discount Rate

The discount rate used to measure the collective pension liability was 7.25%. The projection of cash flows used to determine the discount rate assumed that plan member contributions will be made at the current contribution rate and that employer contributions will be made at rates equal to the difference between actuarially determined contribution rates and the member rate. For purposes of the projection, member contributions and employer contributions are projected based on the expected payroll of current members only. Based on those assumptions, the pension plan's fiduciary net position was projected to be available to make all projected future benefit payments of current plan members. Therefore, the longterm expected rate of return on pension plan investments was applied to all periods of projected benefit payments to determine the collective pension liability.

Sensitivity of the Town's Proportionate Share of the Net Pension Liability to Changes in the Discount Rate

The following presents the Town's proportionate share of the net pension liability calculated using the discount rate of 7.25 percent, as well as what the Town's proportionate share of the net pension liability would be if it were calculated using a discount rate that is 1-percentage-point lower or 1-percentage-point higher than the single discount rate:

28

December 31, 2018

	Current		
	1% Decrease (6.25%)	Discount Rate (7.25%)	1% Increase (8.25%)
Town's proportionate share of the			
net pension liability	\$ 3,848,705	\$ 2,892,658	\$ 2,091,461

NOTE 9—PROPERTY TAXES

Taxes are levied on the assessed value of all taxable real property as of the prior April 1 (\$845,561,014 as of April 1, 2018) and were due in two installments on July 10, 2018 and December 6, 2018. Taxes unpaid after the due date accrue interest at 12% per annum.

The Town collects taxes for the Lincoln-Woodstock Cooperative School District and Grafton County, both independent governmental units, which are remitted to them as required by law. The Town also collects State of New Hampshire Education taxes which are remitted directly to the school district. Taxes appropriated during the year were \$4,790,717 and \$1,624,040 for the Lincoln-Woodstock Cooperative School District and Grafton County, respectively. At December 31, 2018, the balance of the property tax appropriation due to the Lincoln-Woodstock Cooperative School District is \$2,378,525. The Town bears responsibility for uncollected taxes.

Under State law, the Tax Collector obtains tax liens on properties which have unpaid taxes in the following calendar year after taxes were due for the amount of unpaid taxes, interest and costs. The priority tax liens accrue interest at 18% per annum. If the property is not redeemed within a two year redemption period, the property is tax deeded to the Town.

NOTE 10—INTERFUND BALANCES AND TRANSFERS

During the course of operations, numerous transactions occur between individual funds that may result in amounts owed between funds. The current year interfund balance is due primarily to pending reimbursements from the Capital Projects Bond Fund to the General Fund, and pending reimbursements and transfers from the General Fund to the Nonmajor Governmental Funds.

Interfund balances at December 31, 2018 are as follows:

	Due from
	General
	<u>Fund</u>
Capital Projects Bonds Fund	\$ 66,985
☐ Nonmajor Governmental Funds	104,920
Totals	\$ 171,905

During the year, the following transfers occurred between the General Fun and Nonmajor Governmental Funds.

December 31, 2018

		Trai	isfer from	
			onmajor	
(122444)	General	Gov	ernmental	
91	<u>Fund</u>		<u>Funds</u>	<u>Totals</u>
্র General Fund		\$	22,769	\$ 22,769
Nonmajor Governmental Funds	266			266
	\$ 266	\$	22,769	\$ 266

NOTE 11—RESTRICTED NET POSITION

Net position is restricted for specific purposes at December 31, 2018 as follows:

Permanent funds - principal	\$	57,068
Permanent funds - income		9,662
Drug forfeiture funds		9,829
Various donations	19	5,902
	\$	82,461

NOTE 12—COMPONENTS OF FUND BALANCE

The components of the Town's fund balance for its governmental funds at December 31, 2018 are as follows:

Fund Balances	General <u>Fund</u>	Capital Project Bonds <u>Fund</u>	Nonmajor Governmental <u>Funds</u>	Total Governmental <u>Funds</u>
Nonspendable:				
Permanent Funds - Principal			\$ 57,068	\$ 57,068
Restricted for:				
Permanent Funds - Income			9,662	9,662
Donations	\$ 5,902			5,902
Unexpended bond proceeds		\$ 51,642		51,642
Drug Forfeiture funds			9,829	9,829
Committed for:				
Continuing appropriations	236,933			236,933
Encumbrances	2,500			2,500
Capital Reserve Fund	3,838,641			3,838,641
Cemetery Expendable Trust Fund	111,614			111,614
Police Special Details Fund			19,696	19,696
Water Tap Fees Fund			624,002	624,002
Water Impact Fees Fund			78,457	78,457
Capital Projects Fund			619,498	619,498

30

Town of Lincoln, New Hampshire

December 31, 2018

Assigned for:				
Subsequent year expenditures	4,200			4,200
Capital Projects Fund		82,029		82,029
Developer Bond Default	90,225			90,225
Unassigned for:				
Unassigned- Capital Project (deficit)		(5,307)		(5,307)
Unassigned - General operations	1,212,723			1,212,723
	\$ 5,502,738	\$ 128,364	\$ 1,418,212	\$ 7,049,314

NOTE 13—RISK MANAGEMENT

The Town is exposed to various risks of losses related to torts; theft of, damage to, and destruction of assets; errors and omissions; injuries to employees; and natural disasters. During the year ended December 31, 2018, the Town participated in public entity risk pools (Trusts) for property and liability insurance and worker's compensation coverage. Coverage has not been significantly reduced from the prior year and settled claims have not exceeded coverage in any of the past three years.

The Trust agreements permit the Trusts to make additional assessments to members should there be a deficiency in Trust assets to meet its liabilities. Accounting principles generally accepted in the United States of America require members of pools with a sharing of risk to determine whether or not such assessment is probable and, if so, a reasonable estimate of such assessment. At this time, the Trusts foresee no likelihood of an additional assessment for any of the past years. Claims expenditures and liabilities are reported when it is probable that a loss has occurred and the amount of that loss can be reasonably estimated. These losses include an estimate of claims that have been incurred but not reported. Based on the best available information there is no liability at December 31, 2018.

Property and Liability Insurance

The Trust provides certain property and liability insurance coverage to member towns, cities, and other qualified political subdivisions of New Hampshire. As a member of the Trust, the Town shares in contributing to the cost of and receiving benefit from a self-insured pooled risk management program. The program includes a Self-Insured Retention Fund from which is paid up to \$200,000 for each and every covered property, crime and/or liability loss that exceeds \$1,000, up to an aggregate of \$1,200,000. Each property loss is subject to a \$1,000 deductible. All losses over the aggregate are covered by insurance policies.

Worker's Compensation

The Trust provides statutory worker's compensation coverage to member towns, cities, and other qualified political subdivisions of New Hampshire. The Trust is self-sustaining through annual member premiums and provides coverage for the statutorily required workers' compensation benefits and employer's liability coverage up to \$2,000,000. The program includes a Loss Fund from which is paid up to \$500,000 for each and every covered claim.

December 31, 2018

NOTE 14—CONTINGENT LIABILITIES

Federal Grants

The Town participates in several federally assisted grant programs. These programs are subject to financial and compliance audits by the grantor or their representatives. The amounts, if any, of expenditures which may be disallowed by the granting agency cannot be determined at this time, although the Town expects such amounts, if any, to be immaterial.

Litigation

In the opinion of Town management and legal counsel, any potential claims against the Town, which are not covered by insurance are immaterial and would not affect the financial position of the Town. There are several outstanding legal claims against the Town, some of which may not be covered by insurers. This leaves the Town at some risk to exceed budgeted expenses if claims need to be paid directly by the Town. Town management believes the unexpended fund balance will cover possible uncovered claims.

NOTE 15—RESTATEMENT OF EQUITY

Government-Wide Statements

During the year ended December 31, 2018, the Town adopted Governmental Accounting Standards Board (GASB) Statement No. 75 - Accounting and Financial Reporting for Postemployment Benefits Other Than Pensions. In addition, during the year ended December 31, 2018, it was determined the Town overstated accounts receivables in a Nonmajor Governmental fund.

The impact on net position of the governmental activities as of January 1, 2018 is as follows:

	Governmental
	Activities
Net Position at January 1, 2018 - as previously reported	\$ 27,030,803
Amount of restatement due to:	
Overstatement of accounts receivable	(117,352)
Deferred outlows of resources related to OPEB liability	15,812
OPEB liability	(96,849)
Deferred inflows of resources relates to OPEB liability	(7,202)
Net Position at January 1, 2018 - as restated	\$ 26,825,212

32

December 31, 2018

Fund Financial statements

During the year ended December 31, 2018 it was determined that the receivable balances in the FEMA Bridge Capital project Fund were overstated. The impact on fund balance of the Nonmajor Governmental Funds as of January 1, 2018 is as follows:

	Nonmajor
	Governmental
	<u>Funds</u>
Fund Balance - January 1, 2018 (as previously reported)	\$ 140,121
Amount of restatement due to:	
Overstatement of accounts receivable	(117,352)
Fund Balance - January 1, 2018, as restated	\$ 22,769

TOWN OF LINCOLN, NEW HAMPSHIRE

${\bf Schedule\ of\ Revenues,\ Expenditures\ and\ Changes\ in\ Fund\ Balance}$

Budget and Actual (Budgetary Basis) - General Fund

For the Year Ended December 31, 2018

				Variance with
	Budgeted	Amounts		Final Budget -
	SC 11 T		Actual	Favorable
7	<u>Original</u>	<u>Final</u>	Amounts	(Unfavorable)
Revenues:				A 440 =00
Taxes	\$ 5,577,981	\$ 5,577,981	\$ 5,690,774	\$ 112,793
Licenses and permits	328,355	328,355	399,035	70,680
Intergovernmental	364,457	164,457	162,447	(2,010)
Charges for services	524,938	524,938	579,696	54,758
Interest income	6,000	6,000	7,976	1,976
Miscellaneous	110,500	110,500	193,294	82,794
Total Revenues	6,912,231	6,712,231	7,033,222	320,991
Expenditures:				
Current operations:				
General government	1,835,025	1,835,025	1,744,707	90,318
Public safety	1,223,504	1,223,504	1,209,915	13,589
Highways and streets	372,996	364,063	359,800	4,263
Health and welfare	108,129	108,129	103,668	4,461
Sanitation	543,232	543,232	561,422	(18,190)
Water distribution and treatment	368,185	368,185	344,740	23,445
Culture and recreation	581,789	581,789	546,575	35,214
Capital outlay	583,769	155,769	156,269	(500)
Debt service:	, , ,	,	,	,
Principal retirement	720,793	720,793	655,168	65,625
Interest and fiscal charges	182,578	182,578	172,238	10,340
Total Expenditures	6,520,000	6,083,067	5,854,502	228,565
Excess revenues over expenditures	392,231	629,164	1,178,720	549,556
Other financing sources (uses):				
Transfers in			22,769	22,769
Transfers out	(998,400)	(998,400)	(998,400)	-
Total other financing sources (uses)	(998,400)	(998,400)	(975,631)	22,769
-				-
Net change in fund balance	(606,169)	(369,236)	203,089	572,325
Fund balance at beginning of year				
- Budgetary Basis	1,723,773	1,723,773	1,723,773	<u>2</u> :
Fund balance at end of year - Budgetary Basis	\$ 1,117,604	\$ 1,354,537	\$ 1,926,862	\$ 572,325

TOWN OF LINCOLN, NEW HAMPSHIRE

Schedule of Changes in the Town's Proportionate Share of the Net OPEB Liability

For the Year Ended December 31, 2018

	Cost-Sharing Multiple Employer Plan Information Only						
			Town's			Town's Proportionate	Plan Fiduciary
	Town's	Pro	portionate			Share of the Net	Net Position
	Proportion of	Sh	are of the		Town's	OPEB Liability	as a Percentage
Measurement	the Net OPEB	N	et OPEB		Covered	as a Percentage of	of the Total
Period Ended	Liability	1	Liability		<u>Payroll</u>	Covered Payroll	OPEB Liability
June 30, 2018	0.05862820%	\$	268,427	\$	1,573,633	17.06%	7.53%
June 30, 2017	0.03720258%	\$	170,103	\$	1,473,310	11.55%	7.91%
June 30, 2016	0.03530782%	\$	170,927	\$	1,368,103	12.49%	5.21%

TOWN OF LINCOLN, NEW HAMPSHIRE

Schedule of Town OPEB Contributions

For the Year Ended December 31, 2018

Cost-Sharing Multiple Employer Plan Information Only

	Cost Sharing Wattiple Employer 1 and Information Only								
	-		Con	tributions in					
				Contributions					
	Cor	ntractually	Co	ntractually	Cont	ribution		Town's	as a Percentage
	R	equired	F	Required Deficiency			Covered		of Covered
Year Ended	<u>Co</u> 1	ntribution	Co	ntribution	<u>(E)</u>	(cess)		<u>Payroll</u>	<u>Payroll</u>
December 31, 2018	\$	25,954	\$	(25,954)	\$	8	\$	1,571,850	1.65%
December 31, 2017	\$	23,809	\$	(23,809)	\$	-	\$	1,510,573	1.58%
December 31, 2016	\$	20,596	\$	(20,596)	\$	-	\$	1,386,388	1.49%

TOWN OF LINCOLN, NEW HAMPSHIRE

Schedule of Changes in the Town's Total OPEB Liability and Related Ratios For the Year Ended December 31, 2018

Single Employer Plan Information Only		
Total OPEB Liability:		2018
Service cost	\$	12,827
Interest		3,145
Changes of benefit terms		:45
Differences between expected and actual experience		(⊕ (
Changes of assumptions or other inputs		(6,665)
Benefit payments Net change in total OPEB liability	-	(1,460) 7,847
Total OPEB liability - beginning Total OPEB liability - ending	\$	79,323 87,170
Covered employee payroll	\$	1,543,914
Total OPEB liability as a percentage of covered employee payroll		5.65%

TOWN OF LINCOLN, NEW HAMPSHIRE

Schedule of Changes in the Town's Proportionate Share of the Net Pension Liability

For the Year Ended December 31, 2018

For the Measurement Period Ended	Town's Proportion of the Net Pension <u>Liability</u>	Town's Proportionate Share of the Net Pension <u>Liability</u>	Town's Covered <u>Payroll</u>	Town's Proportionate Share of the Net Pension Liability (Asset) as a Percentage of Covered Payroll	Plan Fiduciary Net Position as a Percentage of the Total Pension Liability
June 30, 2018	0.0601%	\$ 2,892,658	\$ 1,573,633	183.82%	64.73%
June 30, 2017	0.0595%	\$ 2,927,974	\$ 1,473,310	198.73%	62.66%
June 30, 2016	0.0566%	\$ 3,008,233	\$ 1,368,103	219.88%	58.30%
June 30, 2015	0.0648%	\$ 2,567,631	\$ 1,484,604	172.95%	65.47%
June 30, 2014	0.0636%	\$ 2,386,234	\$ 1,398,311	170.65%	66.32%
June 30, 2013	0.0612%	\$ 2,634,847	\$ 1,337,015	197.07%	59.81%

SCHEDULE 6 TOWN OF LINCOLN, NEW HAMPSHIRE **Schedule of Town Pension Contributions** For the Year Ended December 31, 2018

Year Ended	R	ntractually Required ntribution	Contributions in Relation to the Contractually Required Contribution	Contribution Deficiency (Excess)	Town's Covered <u>Payroll</u>	Contributions as a Percentage of Covered Payroll
December 31, 2018	\$	253,805	(253,805)	:Sec	\$ 1,571,850	16.15%
December 31, 2017	\$	234,031	(234,031)	*	\$ 1,510,573	15.49%
December 31, 2016	\$	204,512	(204,512)	<u>.</u>	\$ 1,386,388	14.75%
December 31, 2015	\$	220,235	(220,235)	3 € 5	\$ 1,470,683	14.98%
December 31, 2014	\$	214,800	(214,800)	-	\$ 1,471,716	14.60%
December 31, 2013	\$	167,669	(167,669)	14	\$ 1,295,741	12.94%

TOWN OF LINCOLN, NEW HAMPSHIRE NOTES TO REQUIRED SUPPLEMENTARY INFORMATION

December 31, 2018

NOTE 1—BUDGET TO ACTUAL RECONCILIATION

General Fund

Amounts recorded as budgetary amounts in the Schedule of Revenues, Expenditures and Changes in Fund Balance - Budget and Actual (Budgetary Basis) - General Fund (Schedule 1) are reported on the basis budgeted by the Town. Those amounts differ from those reported in conformity with accounting principles generally accepted in the United States of America in the Statement of Revenues, Expenditures and Changes in Fund Balances - Governmental Funds (Exhibit D). Property tax budgetary revenues are recognized when levied rather than when susceptible to accrual. Budgetary revenues were adjusted for non-budgetary revenues and capital lease proceeds. Budgetary expenditures were adjusted for nonbudgetary expenditures, budgetary transfers out, capital lease proceeds and encumbrances as follows:

	Revenues	Expenditures
	and Other	and Other
	Financing	Financing
	Sources	Uses
Per Exhibit D	\$ 7,210,018	\$ 6,192,818
Difference in property taxes meeting		
susceptible to accrual criteria	(47,443)	
Non-budgetary revenues and expenditures	(50,856)	(260,994)
Budgetary transfers out		998,134
Encumbrances, December 31, 2017		(23,828)
Encumbrances, December 31, 2018		2,500
Proceeds from capital lease obligations	(55,728)	(55,728)
Per Schedule 1	\$ 7,055,991	\$ 6,852,902

NOTE 2—BUDGETARY FUND BALANCES

The components of the budgetary fund balance for the General Fund at December 31, 2018 are as follows:

\$	5,902
	236,933
	90,225
	4,200
1	,589,602
\$ 1	,926,862
	<u>. 1</u>

40

TOWN OF LINCOLN, NEW HAMPSHIRE NOTES TO REQUIRED SUPPLEMENTARY INFORMATION (CONTINUED)

December 31, 2018

NOTE 3—SCHEDULE OF CHANGES IN THE TOWN'S PROPORTIONATE SHARE OF THE NET OPEB LIABILITY AND SCHEDULE OF TOWN OPEB CONTRIBUTIONS

In accordance with GASB Statement No. 75, Accounting and Financial Reporting for Postemployment Benefits Other Than Pensions, the Town is required to disclose historical information for each of the prior ten years within a schedule of changes in the Town's proportionate share of the net OPEB liability and schedule of Town OPEB contributions. The Town implemented the provisions of GASB Statement No. 75 during the year ended December 31, 2018. Accordingly, the historic information has only been presented for those years which information was readily available. Additional disclosures will be made in future years as additional information becomes available.

NOTE 4—SCHEDULE OF CHANGES IN THE TOWN'S PROPORTIONATE SHARE OF THE NET PENSION LIABILITY AND SCHEDULE OF TOWN CONTRIBUTIONS

In accordance with GASB Statement #68, Accounting and Financial Reporting for Pensions, the Town is required to disclose historical information for each of the prior ten years within a schedule of changes in the Town's proportionate share of the net pension liability and schedule of Town contributions. The Town implemented the provisions of GASB Statement #68 during the year ended December 31, 2015. Accordingly, the historic information has only been presented for those years which information was readily available. Additional disclosures will be made in future years as the information becomes available.

Changes in Assumptions

For the June 30, 2015 actuarial valuation, the New Hampshire Retirement System reduced its assumption for the investment rate of return from 7.75% to 7.25%, decreased the price inflation from 3.0% to 2.5%, decreased the wage inflation from 3.75% to 3.25%, decreased the salary increases from 5.8% to 5.6%. Additionally, the mortality table was changed from the RP-2000 projected to 2020 with Scale AA to the RP-2014 employee generational mortality table for males and females, adjusted for mortality improvements using Scale MP-2015.

SCHEDULE A TOWN OF LINCOLN, NEW HAMPSHIRE **Combining Balance Sheet** Governmental Funds - All Nonmajor Funds December 31, 2018

ASSETS	Special Revenue <u>Funds</u>	Permanent <u>Fund</u>	Capital Projects <u>Fund</u>	Combining <u>Totals</u>
Cash and cash equivalents Due from other funds Total Assets	\$ 661,639 70,345 731,984	\$ 66,730 66,730	\$ 584,923 34,575 619,498	\$ 1,313,292 104,920 1,418,212
DEFERRED OUTFLOWS OF RESOURCES Total Deferred Outflows of Resources Total Assets and Deferred Outflows of Resources	- \$ 731,984	\$ 66,730	\$ 619,498	\$ 1,418,212
LIABILITIES Total Liabilities	\$ -	\$ -	\$ -	\$ -
DEFERRED INFLOWS OF RESOURCES Total Deferred Inflows of Resources				
FUND BALANCES Nonspendable Restricted Committed Total Fund Balances	9,829 722,155 731,984	57,068 9,662 66,730	619,498 619,498	57,068 19,491 1,341,653 1,418,212
Total Liabilities and Fund Balances	\$ 731,984	\$ 66,730	\$ 619,498	\$ 1,418,212

SCHEDULE A-1

TOWN OF LINCOLN, NEW HAMPSHIRE
Combining Balance Sheet
Governmental Funds - All Nonmajor Special Revenue Funds

December 31, 2018

ASSETS Cash and cash equivalents Due from other funds Total Assets DEFERRED OUTFLOWS OF RESOURCES Total Deferred Outflows of Resources Total Assets and Deferred Outflows of Resources Total Liabilities Total Liabilities Total Deferred Inflows of Resources FUND BALANCES Restricted Committed 19,696 19,696 19,696 19,696 624,002 78,457 722,155 731,984		Police Special Details <u>Fund</u>	Water Tap Fee <u>Fund</u>	Water Impact Fees Fund	Drug Forfeiture <u>Fund</u>	Total Nonmajor Special Revenue <u>Funds</u>
Due from other funds			\$ 596,682	\$ 64,957		\$ 661,639
DEFERRED OUTFLOWS OF RESOURCES Total Deferred Outflows of Resources Total Assets and Deferred Outflows of Resources LIABILITIES Total Liabilities S - \$ - \$ - \$ - \$ - \$ - \$ - \$ - \$ - \$ -	-	\$ 19,696			\$ 9,829	70,345
Total Deferred Outflows of Resources	Total Assets	19,696	624,002	78,457	9,829	731,984
Total Liabilities \$ - \$ - \$ - \$ - DEFERRED INFLOWS OF RESOURCES	Total Deferred Outflows of Resources	\$ 19,696	\$ 624,002			\$ 731,984
FUND BALANCES - <		\$ -	\$ -	\$ -	\$ -	\$ -
Restricted 9,829 9,829 Committed 19,696 624,002 78,457 722,155						8 # 8
Committed 19,696 624,002 78,457 722,155					0.820	0.820
		19 696	624.002	78.457	9,029	,
	Total Fund Balances	19,696	624,002	78,457	9,829	731,984
Total Liabilities and Fund Balances \$ 19,696 \$ 624,002 \$ 78,457 \$ 9,829 \$ 731,984					The second secon	

SCHEDULE B

TOWN OF LINCOLN, NEW HAMPSHIRE

Combining Statement of Revenues, Expenditures and Changes in Fund Balances

Governmental Funds - All Nonmajor Funds

For the Year Ended December 31, 2018

	Special Revenue Funds	Permanent Fund	FEMA Bridge Capital Project Fund	Capital Projects Fund	Combining Totals
Revenues:	1 41140	I WITE	2 0110	1 0110	
Taxes					
Licenses and permits	\$ 45,460			\$ 34,575	\$ 80,035
Intergovernmental	14,341				14,341
Charges for services	38,125				38,125
Interest and investment income	2,039	\$ 991		1,904	4,934
Total Revenues	99,965	991		36,479	137,435
Expenditures:					
Current operations:					
General government		300			300
Public safety	28,924				28,924
Capital outlay	33,140				33,140
Total Expenditures	62,064	300		350	62,364
Excess revenues over expenditures	37,901	691		36,479	75,071
Other financing sources (uses):					
Transfers in		266			266
Transfers out	<u> </u>		(22,769)		(22,769)
Total other financing sources (uses)	<u> </u>	266	(22,769)	-	(22,503)
Net change in fund balances	37,901	957	(22,769)	36,479	52,568
Fund balances at beginning of year, as restated	694,083	65,773	22,769	583,019	1,365,644
Fund balances at end of year	\$ 731,984	\$ 66,730	\$ -	\$ 619,498	\$1,418,212

44

SCHEDULE B-1

TOWN OF LINCOLN, NEW HAMPSHIRE

Combining Statement of Revenues, Expenditures and Changes in Fund Balances Governmental Funds - All Nonmajor Special Revenue Funds

For the Year Ended December 31, 2018

	Police Special Details <u>Fund</u>	Water Tap Fee <u>Fund</u>	Water Impact Fees Fund	Drug Forfeiture <u>Fund</u>	Total Nonmajor Special Revenue <u>Funds</u>
Revenues: Taxes					
Licenses and permits Intergovernmental		\$ 45,460		\$ 14,341	\$ 45,460 14,341
Charges for services Interest and investment income Total Revenues	\$ 24,625	1,942 47,402	\$ 13,500 <u>97</u> 13,597	14,341	$ \begin{array}{r} 38,125 \\ 2,039 \\ \hline 99,965 \end{array} $
Expenditures:					
Current operations:					
Public safety	24,412			4,512	28,924
Capital outlay Total Expenditures	24,412	33,140		4,512	33,140 62,064
Net change in fund balances	213	14,262	13,597	9,829	37,901
Fund balances at beginning of year	19,483	609,740	64,860		694,083
Fund balances at end of year	\$ 19,696	\$ 624,002	\$ 78,457	\$ 9,829	\$ 731,984



Lincoln, NH

Community Contact Town of Lincoln

Alfred Burbank, Town Manager

PO Box 25 Lincoln, NH 03251

Telephone (603) 745-2757 (603) 745-6743 Fax

E-mail townmanager@lincolnnh.org

Web Site www.lincolnnh.org

Municipal Office Hours Monday through Friday, 8 am - 4:30 pm

County Grafton

Labor Market Area Plymouth, NH LMA **Tourism Region** White Mountains **Planning Commission North Country Council**

Grafton County Economic Development Council Regional Development

Election Districts

District 2 **US Congress Executive Council** District 1 District 1 State Senate

Grafton County District 5 State Representative

Incorporated: 1764

Origin: Long before Abraham Lincoln's birth, this town was named in 1764 for Henry Clinton, ninth Earl of Lincoln, a cousin to the Wentworths. He held the position of Comptroller of Customs for the port of London under George II and George III, which was important to trade between America and England. In 1772, on claim of forfeiture by Sir Francis Bernard and others, a regrant was issued. However, a court decision in the case of Landaff and Dartmouth College that such forfeiture was illegal returned ownership to the original grant recipients. A portion of Lincoln, known as Pullman, was one of the earliest lumber towns. Lincoln is second-largest town in land area; only Pittsburg is larger.

Villages and Place Names: North Lincoln, Stillwater

Population, Year of the First Census Taken: 22 residents in 1790

Population Trends: Population change for Lincoln totaled 530 over 57 years, from 1,228 in 1960 to 1,758 in 2017. The largest decennial percent change was a 31 percent

1970 1980 1990 2000 2010 2017 increase between 2000 and 2010. The 2017 Census estimate for Lincoln was

1,758 residents, which ranked 148th among New Hampshire's incorporated cities and towns.

Population Density and Land Area, 2017 (US Census Bureau): 13.4 persons per square mile of land area. Lincoln contains 130.8 square miles of land area and 0.2 square miles of inland water area.

Enfield

Grafton County

опгое

Bath

laverhill

Wentworth

Graftor

Lisbon

Landaff

Benton

Sugar Hill

Woodstock

Bethlehen

Franconia

Livermore

Waterville Vall

Economic & Labor Market Information Bureau, NH Employment Security, July 2019. Community Response Received 5/30/2018

All information regarding the communities is from sources deemed reliable and is submitted subject to errors, omissions, modifications, and withdrawals without notice. No warranty or representation is made as to the accuracy of the information contained herein. Specific questions regarding individual cities and towns should be directed to the community contact.



MUNICIPAL SERVICES		POPULATION (1-YEAR ESTIN	MATES/DECENNIAL) (US C	ensus Bureau
Type of Government	Town Ma	-	Community	County
Budget: Municipal Appropriation		62,631 2017	1,758	89,386
Budget: School Appropriations, 2		66,133 2010	1,662	89,118
Zoning Ordinance		986/18 2000	1,271	81,826
Master Plan		2016 1990	1,230	74,998
Capital Improvement Plan		Yes 1980	1,313	65,806
Industrial Plans Reviewed By	Planning		1,341	54,914
Boards and Commissions Elected: Selectmen; Libra	ary; Cemetery; Trust Funds;		an Community Survey (ACS) 20	13-2017
Budget; Planning		Population by Gender	El.	
Appointed:	g, Zoning	Male 710	Female	573
		Population by Age Gro		
Public Library Lincoln Pub	ilic	Under age 5		29
		Age 5 to 19	1	.87
EMERGENCY SERVICES		Age 20 to 34	2	296
Police Department	Ful	II-time Age 35 to 54	2	25
Fire Department		unteer Age 55 to 64	3	43
Emergency Medical Service		Private Age 65 and over	1	.23
Emergency wiedical Service	·	Median Age	49.1	L years
Nearest Hospital(s)	Distance Staffe	ed Beds		
Speare Memorial, Plymouth	23 miles	25 I	t, population 25 years and over	
Littleton Regional, Littleton	28 miles	25 High school graduate	_	93.9%
Cottage Hospital, Woodsville	26 miles	25 Bachelor's degree or	higher	15.6%
UTILITIES		INCOME, INFLATION ADJUS	STED\$ (A)	CS 2013-2017
Electric Supplier	NH Electric	Per capita income		\$26,034
Natural Gas Supplier	WII LIECUIC	None Median family income		\$56,932
Water Supplier	Mur	nicipal Median household inc	ome	\$50,238
		Median Earnings, full-	time, year-round workers	
Sanitation		Male	•	\$32,222
Municipal Wastewater Treatmer	it Plant	Yes Female		\$30,089
Solid Waste Disposal				
Curbside Trash Pickup		None Individuals below the	poverty level	15.4%
Pay-As-You-Throw Program	_	Combo		
Recycling Program	Mano	LABOR FORCE		(NHES – ELMI
		Annual Average	2007	
Tolonhono Company				2017
	Fair	rpoint Civilian labor force	773	201. 72 8
Cellular Telephone Access	Faiı	Yes Employed	773 744	
Cable Television Access	Faiı	Yes Employed Unemployed		728
Cellular Telephone Access Cable Television Access Public Access Television Station		Yes Employed Yes Unemployed Yes Unemployment rate	744 29	728 708
Cellular Telephone Access Cable Television Access Public Access Television Station High Speed Internet Service:	Business	Yes Yes Yes Yes Yes Yes Yes Yes	744 29	728 708 20
Cellular Telephone Access Cable Television Access Public Access Television Station High Speed Internet Service: E		Yes Employed Yes Unemployed Yes Unemployment rate	744 29 3.8%	729 709 20 2.79
Cellular Telephone Access Cable Television Access Public Access Television Station High Speed Internet Service: F	Business Residential	Yes Yes Yes Yes Yes Yes Yes Yes Annual Average Cover	744 29 3.8%	728 708 20
Cellular Telephone Access Cable Television Access Public Access Television Station High Speed Internet Service: F PROPERTY TAXES	Business Residential NH Dept. of Revenue Administr	Yes Yes Yes Yes Yes Yes Yes Yes Annual Average Cover Goods Producing Ind	744 29 3.8% ed Employment 2007	725 705 20 2.7 % (NHES – ELMI)
Cellular Telephone Access Cable Television Access Public Access Television Station High Speed Internet Service: PROPERTY TAXES (N 2017 Total Tax Rate (per \$1000 cm)	Business Residential NH Dept. of Revenue Administr	Yes Yes Yes Yes Yes Yes Yes Yes Yes Aration) S13.41 Collinal labor force Employed Unemployed Unemployment rate Unemployment & Wages Annual Average Cover Goods Producing Inc. Average Employer	744 29 3.8% ed Employment 2007 dustries	725 705 20 2.7 % (NHES – ELMI)
Cellular Telephone Access Cable Television Access Public Access Television Station High Speed Internet Service: PROPERTY TAXES (N 2017 Total Tax Rate (per \$1000 c 2017 Equalization Ratio	Business Residential NH Dept. of Revenue Administr of value) \$	Yes Yes Yes Yes Yes Yes Yes Yes Yes Aration) \$13.41 91.6 Province Employed Unemployed Unemployment rate Unemployment age Unemployment & Wages Annual Average Cover Goods Producing Inc Average Employm Average Weekly V	744 29 3.8% ed Employment 2007 dustries nent n	728 708 20 2.7% (NHES – ELM!) 2017
Cellular Telephone Access Cable Television Access Public Access Television Station High Speed Internet Service: PROPERTY TAXES (N 2017 Total Tax Rate (per \$1000 c 2017 Equalization Ratio	Business Residential NH Dept. of Revenue Administr of value) \$	Yes Yes Yes Yes Yes Yes Yes Yes Yes Aration) S13.41 Collinal labor force Employed Unemployed Unemployment rate Unemployment & Wages Annual Average Cover Goods Producing Inc. Average Employer	744 29 3.8% ed Employment 2007 dustries nent n	72; 70; 20 2.7 % (NHES – ELM! 2017
Cellular Telephone Access Cable Television Access Public Access Television Station High Speed Internet Service: PROPERTY TAXES 2017 Total Tax Rate (per \$1000 c 2017 Equalization Ratio 2017 Full Value Tax Rate (per \$10	Business Residential NH Dept. of Revenue Administr of value) \$ 000 of value) \$	Yes Yes Yes Yes Yes Yes Yes Yes Yes Aration) \$13.41 91.6 Problem 1 abor force Employed Unemployed Unemployment rate Unemployment at Wages Annual Average Cover Goods Producing Inc Average Employm Average Weekly V	rada 29 3.8% ed Employment 2007 dustries nent n Nage n	72; 70; 20 2.7 % (NHES – ELM! 2017
Cellular Telephone Access Cable Television Access Public Access Television Station High Speed Internet Service: PROPERTY TAXES 2017 Total Tax Rate (per \$1000 c 2017 Equalization Ratio 2017 Full Value Tax Rate (per \$1000 c 2017 Percent of Local Assessed N	Business Residential NH Dept. of Revenue Administr of value) \$ 000 of value) \$ Valuation by Property Type	Yes Yes Yes Yes Yes Yes Yes Yes Yes 1	rada 29 3.8% ed Employment 2007 dustries nent n Wage n	72; 70; 20 2.7 % (NHES – ELM! 2017
Cellular Telephone Access Cable Television Access Public Access Television Station High Speed Internet Service: PROPERTY TAXES 2017 Total Tax Rate (per \$1000 c 2017 Equalization Ratio 2017 Full Value Tax Rate (per \$10	Business Residential NH Dept. of Revenue Administr of value) \$ 000 of value) \$ Valuation by Property Type	Yes Yes Yes Yes Yes Yes Yes Yes Yes 1	744 29 3.8% ed Employment 2007 dustries nent n Wage n dustries nent n	728 708 20 2.7 % (NHES – ELM! 2017 r
Cellular Telephone Access Cable Television Access Public Access Television Station High Speed Internet Service: PROPERTY TAXES 2017 Total Tax Rate (per \$1000 c 2017 Equalization Ratio 2017 Full Value Tax Rate (per \$1000 c 2017 Percent of Local Assessed N	Business Residential NH Dept. of Revenue Administr of value) \$ 000 of value) \$ Valuation by Property Type gs	Yes	rada 29 3.8% ed Employment 2007 dustries nent n Wage n Wage n Wage n	728 708 20 2.7% (NHES – ELM! 2017 r
Cellular Telephone Access Cable Television Access Public Access Television Station High Speed Internet Service: PROPERTY TAXES 2017 Total Tax Rate (per \$1000 c 2017 Equalization Ratio 2017 Full Value Tax Rate (per \$16 2017 Percent of Local Assessed N Residential Land and Building	Business Residential NH Dept. of Revenue Administr of value) \$ 000 of value) \$ Valuation by Property Type gs egs	Yes	744 29 3.8% ed Employment 2007 dustries nent n Wage n dustries nent n Wage n	728 708 20 2.79 (NHES – ELMI) 2017 r r
Cellular Telephone Access Cable Television Access Public Access Television Station High Speed Internet Service: PROPERTY TAXES 2017 Total Tax Rate (per \$1000 c 2017 Equalization Ratio 2017 Full Value Tax Rate (per \$1000 c 2017 Percent of Local Assessed V Residential Land and Building Commercial Land and Building	Business Residential NH Dept. of Revenue Administr of value) \$ 000 of value) \$ Valuation by Property Type gs egs	Yes	744 29 3.8% ed Employment 2007 dustries nent n Wage n dustries nent n Wage n ry nent 2,002	728 708 2.79 (NHES – ELMI) 2017 r r r
Cellular Telephone Access Cable Television Access Public Access Television Station High Speed Internet Service: PROPERTY TAXES 2017 Total Tax Rate (per \$1000 c 2017 Equalization Ratio 2017 Full Value Tax Rate (per \$1000 c 2017 Full Value Tax Rate (per \$1000 c 2017 Percent of Local Assessed N Residential Land and Building Commercial Land and Building Public Utilities, Current Use, 5	Business Residential NH Dept. of Revenue Administr of value) \$000 of value) Valuation by Property Type gs ngs and Other	Yes	744 29 3.8% ed Employment 2007 dustries nent n Wage n dustries nent n Wage n ry nent 2,002	72: 70: 2.79 (NHES – ELMI 2017 1
Cellular Telephone Access Cable Television Access Public Access Television Station High Speed Internet Service: PROPERTY TAXES 2017 Total Tax Rate (per \$1000 c 2017 Equalization Ratio 2017 Full Value Tax Rate (per \$1000 c 2017 Full Value Tax Rate (per \$1000 c 2017 Percent of Local Assessed \ Residential Land and Building Commercial Land and Building Public Utilities, Current Use, (Business Residential NH Dept. of Revenue Administr of value) \$000 of value) Valuation by Property Type gs ngs and Other (ACS 2013-	Yes	ry hent 2,002 \$ 657	728 708 2.79 (NHES – ELMI) 2017 r r r
Cellular Telephone Access Cable Television Access Public Access Television Station High Speed Internet Service: PROPERTY TAXES 2017 Total Tax Rate (per \$1000 c 2017 Equalization Ratio 2017 Full Value Tax Rate (per \$1000 c 2017 Full Value Tax Rate (per \$1000 c 2017 Percent of Local Assessed \(\text{Residential Land and Building Commercial Land and Building Public Utilities, Current Use, \(\text{HOUSING} \)	Business Residential NH Dept. of Revenue Administr of value) \$000 of value) Valuation by Property Type gs ngs and Other (ACS 2013-	Yes	ry hent 2,002 \$ 657 al, State, and Local)	728 708 2.79 (NHES – ELMI) 2017 r r r 1,952 \$ 563
Cellular Telephone Access Cable Television Access Public Access Television Station High Speed Internet Service: PROPERTY TAXES 2017 Total Tax Rate (per \$1000 c 2017 Equalization Ratio 2017 Full Value Tax Rate (per \$1 2017 Percent of Local Assessed \(\) Residential Land and Building Commercial Land and Building Public Utilities, Current Use, (HOUSING Total Housing Units	Business Residential NH Dept. of Revenue Administr of value) \$ 000 of value) \$ valuation by Property Type gs ngs and Other (ACS 2013-	Yes	744 29 3.8% ed Employment 2007 dustries nent n Wage n dustries nent n Vage s ent 2,002 Vage \$657 al, State, and Local) nent 150	728 708 2.79 (NHES – ELM! 2017 r r r 1,952 \$ 563
Cellular Telephone Access Cable Television Access Public Access Television Station High Speed Internet Service: PROPERTY TAXES 2017 Total Tax Rate (per \$1000 c 2017 Equalization Ratio 2017 Full Value Tax Rate (per \$1 2017 Percent of Local Assessed \(\) Residential Land and Building Commercial Land and Building Public Utilities, Current Use, () HOUSING Total Housing Units Single-Family Units, Detached or	Business Residential NH Dept. of Revenue Administr of value) \$000 of value) \$valuation by Property Type gs and Other (ACS 2013-	Yes	744 29 3.8% ed Employment 2007 dustries nent n Wage n dustries nent n Vage s ent 2,002 Vage \$657 al, State, and Local) nent 150	728 708 2.79 (NHES – ELMI) 2017 r r r 1,952 \$ 563
Cellular Telephone Access Cable Television Access Public Access Television Station High Speed Internet Service: PROPERTY TAXES 2017 Total Tax Rate (per \$1000 c 2017 Equalization Ratio 2017 Full Value Tax Rate (per \$1 2017 Percent of Local Assessed \(\) Residential Land and Building Commercial Land and Building Public Utilities, Current Use, HOUSING Total Housing Units Single-Family Units, Detached or Units in Multiple-Family Structur	Business Residential NH Dept. of Revenue Administr of value) \$000 of value) \$valuation by Property Type gs and Other (ACS 2013- Attached res:	Yes	744 29 3.8% ed Employment 2007 dustries nent n Wage n dustries nent n Vage \$ 657 Nage \$ 657 al, State, and Local) nent 150 Nage \$ 640	72: 70: 20: 2.79 (NHES – ELMI 201: 1,95: \$ 56:
Cellular Telephone Access Cable Television Access Public Access Television Station High Speed Internet Service: PROPERTY TAXES 2017 Total Tax Rate (per \$1000 c 2017 Equalization Ratio 2017 Full Value Tax Rate (per \$1 2017 Percent of Local Assessed \(\) Residential Land and Building Commercial Land and Building Public Utilities, Current Use, Housing Total Housing Units Single-Family Units, Detached or Units in Multiple-Family Structur Two to Four Units in Struct	Business Residential NH Dept. of Revenue Administr of value) \$000 of value) \$valuation by Property Type gs and Other (ACS 2013- Attached res: ture	Yes	744 29 3.8% ed Employment 2007 dustries nent n Wage n dustries nent n Vage \$ 657 Nage \$ 657 al, State, and Local) nent 150 Nage \$ 640 ry plus Government	728 708 20 2.79 (NHES – ELMI) 2017 r r r 1,952 \$ 563 154 \$ 770
Cellular Telephone Access Cable Television Access Public Access Television Station High Speed Internet Service: PROPERTY TAXES 2017 Total Tax Rate (per \$1000 c 2017 Equalization Ratio 2017 Full Value Tax Rate (per \$1 2017 Percent of Local Assessed \(\) Residential Land and Building Commercial Land and Building Public Utilities, Current Use, Housing Total Housing Units Single-Family Units, Detached or Units in Multiple-Family Structure	Business Residential NH Dept. of Revenue Administr of value) \$000 of value) \$valuation by Property Type gs and Other (ACS 2013- Attached res: ture cture	Yes	744 29 3.8% ed Employment 2007 dustries nent n Wage n dustries nent n Wage s ent 2,002 Wage \$657 al, State, and Local) nent 150 Wage \$640 ry plus Government nent 2,152	728 708 2.79 (NHES – ELM! 2017 r r r 1,952 \$ 563

If "n" appears, data do not meet disclosure standards.

EDUCATION AND CHILD CARE

Schools students attend: Grades K-12 are part of Lincoln-Woodstock Cooperative (Lincoln, Woodstock) District: SAU 68 Career Technology Center(s): Hugh J. Gallen Career & Technical Center; White Mountains RHS Region: 3

Educational Facilities (includes Charter Schools) Elementary Middle/Junior High **High School** Number of Schools 1 1 1 **Grade Levels** K 1-5 6-8 9-12 **Total Enrollment** 138 62 101

Nearest Community College: Lakes Region

Nearest Colleges or Universities: Plymouth State University

2017 NH Licensed Child Care Facilities (DHHS-Bureau of Child Care Licensing) Total Facilities: 2 Total Capacity: 71

LARGEST BUSINESSES	Product/Service	EMPLOYEES	ESTABLISHED
FCI-Burndy Corporation	Electrical connectors	216	1975
Inn Season Resort	Lodging	150	2003
Beacon Inc.	Hotel, restaurant	100	1970
Loon Mountain Recreation Corporation	Ski, recreation area	86	1965
Lin-Wood School District	Education	78	1962
Lincoln Condo Associates	Condo management	60	1986
Town of Lincoln	Municipal services	32	1764
Indian Head Motel & Resort	Hotel, restaurant, recreation		1962
Riverwalk Resort at Loon Mt., LLC	Lodging resort		2016

Employer Information Supplied by Municipality

Transportation (distances estimated from city/town hall)

Road Access US Routes 3 State Routes 112 I-93, Exit 32, 33 or 34A Nearest Interstate, Exit

Distance Local access

Railroad State owned line **Public Transportation** No

Nearest Public Use Airport, General Aviation

Franconia Airport 2,305 ft. turf Lighted? No Navigation Aids?

Nearest Airport with Scheduled Service

Lebanon Municipal Distance 66 miles Number of Passenger Airlines Serving Airport 1

Driving distance to select cities:

Manchester, NH 81 miles Portland, Maine 96 miles 131 miles Boston, Mass. 331 miles New York City, NY Montreal, Quebec 191 miles

(ACS 2013-2017) **COMMUTING TO WORK**

Workers 16 years and over	
Drove alone, car/truck/van	62.7%
Carpooled, car/truck/van	8.7%
Public transportation	0.0%
Walked	4.5%
Other means	8.6%
Worked at home	15.5%
Mean Travel Time to Work	13.7 minutes

Percent of Working Residents: ACS 2013-2017

Working in community of residence 77.9 Commuting to another NH community 20.6 Commuting out-of-state 1.5

RECREATION, ATTRACTIONS, AND EVENTS

Municipal Parks YMCA/YWCA Boys Club/Girls Club

Golf Courses Х Swimming: Indoor Facility

Х Swimming: Outdoor Facility

Х Tennis Courts: Indoor Facility

Tennis Courts: Outdoor Facility Ice Skating Rink: Indoor Facility

Bowling Facilities

Х Museums

Х Cinemas

Х **Performing Arts Facilities**

Х **Tourist Attractions**

Youth Organizations (i.e., Scouts, 4-H) Х

Х Youth Sports: Baseball Х Youth Sports: Soccer Youth Sports: Football

Х Youth Sports: Basketball

Youth Sports: Hockey

Х Campgrounds

Fishing/Hunting Х

Boating/Marinas **Snowmobile Trails**

Х **Bicycle Trails**

Х

Х **Cross Country Skiing**

Х Beach or Waterfront Recreation Area

Overnight or Day Camps

Nearest Ski Area(s): Loon Mountain, Kanc Recreation

Other: Scenic Railroad; Clark's Trading Post, Whale's Tail Water Park, Alpine Adventures

Private/Parochial

2019 Vital Statistics

Births registered in the Town of Lincoln, New Hampshire for the Year Ending December 31, 2019

Date of Birth	Child's Name	Father's Name	Mother's Name	Place of Birth
05/25/2019	Iylah Mae Wright	Eric Wright	Rosanna Wright	Lincoln, NH
07/26/2019	Daniel Hugh Christensen	Tayler Christensen	Janelle Christensen	Plymouth, NH
10/18/2019	Ali Khasanov	Amir Khasanov	Tamara Vartanova	Littleton, NH
11/05/2019	Peyton Ellyn Raymond	Zackary Veroneau Raymond	d Madelyn MacDonald	Littleton, NH
11/23/2019	Sierra Rose Calistro	Tyson Calistro	Hilary Calistro	Plymouth, NH
12/28/2019	Delaney Mae Jones	Tyler Jones	Amanda Bennett	Plymouth, NH

2019 Vital Statistics

Marriages registered in the Town of Lincoln, New Hampshire for the Year Ending December 31, 2019


Date of Marriage	Person A's Name	Person A's Residence	Person B's Name	Person B's Résidence	Place of Marriage
09/07/2019	Herbert W Gardner	Lincoln	Bridgette A Brown	Lincoln	Lincoln
09/28/2019	David B Tomaso	Lincoln	Kendra L Waldo	Lincoln	Lancaster
10/26/2019	Eunice J Bartlett	Lincoln	Nathaniel F Jenkins	North Woodstock	Thornton
10/27/2019	Matthew J Gutro	Lincoln	Ezgi Kaygusuz	Lincoln	Lincoln

2019 Vital Statistics

Deaths registered in the Town of Lincoln, New Hampshire

	for the Ye	ar Ending Dec	Year Ending December 31, 2019		
Date of Death	Decedent's Name	Father's Name	Mother's Maiden Name	Place of Death	Military
01/20/2019	Thomas Duval	Sydney Duval	Annie Naxer	Lincoln	Z
01/31/2019	Claire Bujeaud	Gareth Evans	Rosemary Anders	Lincoln	Z
02/06/2019	Marie DeGrace	Daniel Donovan	Dorothy Guyette	Franconia	Z
03/21/2019	Gordon Cammett Jr.	Gordon Cammett Sr. Helen Greenwood	Helen Greenwood	Laconia	z
03/31/2019	Justin Enoch	Brian Enoch	Lisa Farkas	Lincoln	Z
04/06/2019	Jerry Hosier	Gustave Sothard	Wilma Young	Lebanon	>
05/16/2019	Marie Duquette	Robert Gagne	Fernand Cloutier	Lincoln	z
05/23/2019	Steven Becker	Robert Becker	Margaret Unknown	Barrington	z
06/06/2019	David Robinson Sr.	Charles Robinson Sr. Elsie Westover	Elsie Westover	Dummer	Z
06/27/2019	Rita Tamulonis	John Grigas	Anna Zurlys	Littleton	>
07/26/2019	Georgia Robie	Moses Champagne	Rosa Paul	Littleton	z
07/29/2019	Edmond Gionet	Louis Gionet	Edna Jean	Lincoln	>
09/07/2019	Richard O'Rourke	Raymond O'Rourke	Evelyn Summers	Lincoln	>
10/30/2019	Herta Sutton	Franz Binder	Eleonore Tosch	Lebanon	Z
11/06/2019	Ronald Emerson	Louis Emerson	Gertrude Sweet	Lincoln	Z
11/09/2019	Jonathan Oakes	Jonathan Oakes	Pauline Bashaw	Lebanon	>
11/25/2019	Erica Catoggio	Max Hammer	Anna Krapf	Concord	z
12/01/2019	Jeffrey Scanlon	John Scanion	Kali LaBranche	Lincoln	Z
12/02/2019	James Bujeaud	Joseph Bujeaud	Lucianne Arsenault	Lincoln	>





"A very special "Thank You" to Ivan Strickon, IPS Technology, LLC who has devoted countless hours in taking photographs and helping with the graphic design and layout of our 2019 Town Report."

